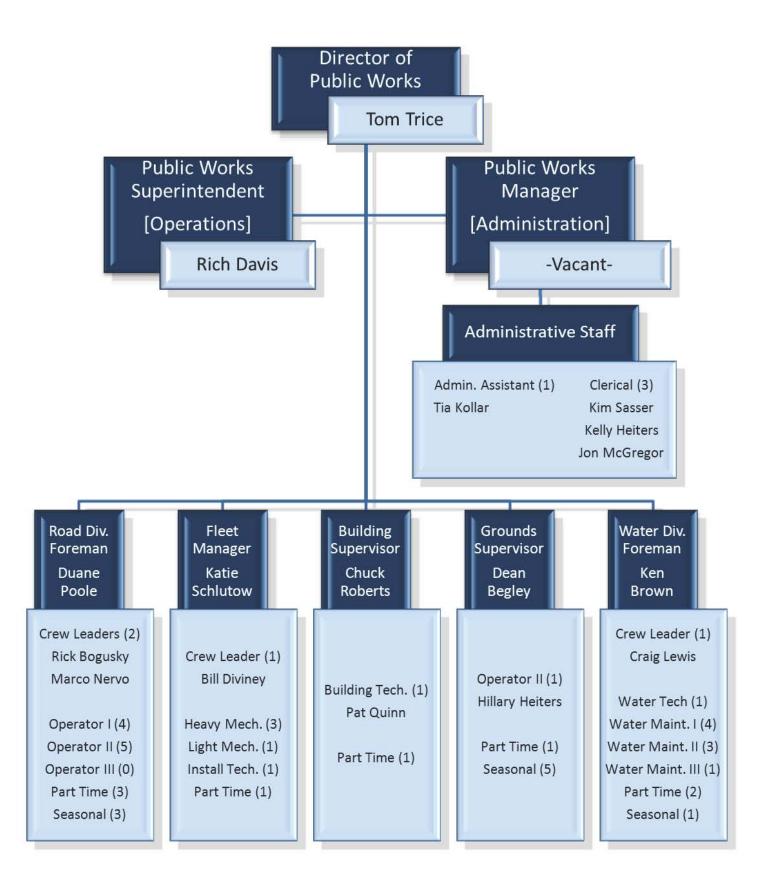


Bloomfield Township Public Works

2010 Annual Report





| Administration | | |
|------------------------------------|----------------------|--------------|
| • NAME | TITLE | DATE OF HIRE |
| Tom Trice | Director | 9/19/2005 |
| Rich Davis | Superintendent | 3/24/1987 |
| • Tia Kollar | Admin. Assistant | 12/11/2000 |
| Kim Sasser | Clerical | 12/9/1996 |
| Kelly Heiters | Clerical | 10/31/2005 |
| Jon McGregor | Clerical | 10/4/2007 |
| Motor Pool Division | | |
| | | |
| Katie Schlutow | Manager | 3/28/2005 |
| Bill Diviney | Crew Leader | 1/10/2000 |
| Joseph Davis | Mechanic | 3/24/1987 |
| Michael Rogers | Mechanic | 8/17/1992 |
| James Finkley | Mechanic | 7/4/1994 |
| Viorel Stoia | Mechanic | 12/16/1996 |
| Brett Moshier | Install/Service Tech | 6/14/1999 |
| Building Maintenance | Division | |
| Charles Daharta | Comenciaen | C /12 /1000 |
| Charles Roberts | Supervisor | 6/13/1988 |
| Patrick Quinn | Maint. Technician | 11/1/1999 |
| Grounds Maintenance | Division | |
| Dean Begley | Supervisor | 8/22/1998 |
| Hillary Heiters | Maint. Operater | 11/25/2002 |

Bloomfield Township Department of Public Works Employee Roster

Road Division • NAME TITLE DATE OF HIRE Duane Poole **Road Foreman** 2/23/1999 • Richard Bogusky 4/13/1998 Crew Leader Marco Nervo 12/18/2002 Crew Leader Clint Harwood Operator 4/8/1993 • Jason Simpson Operator 10/21/1995 • Jon Grigsby 4/1/1997 Operator • Sean Caverly 8/23/1997 Operator • Kaitlyn Grigsby 1/6/2003 Operator Mark Foster Operator 4/21/2003 6/19/2004 Adam Roose Operator 11/8/2004 Operator Bruce Carnahan 1/13/2007 • Jeff Krauskopf Operator

Water Division

| Water Foreman | 6/1/1987 |
|---------------|---|
| Crew Leader | 11/26/2001 |
| Operations | 10/28/1987 |
| Operations | 3/15/1993 |
| Operations | 8/9/1999 |
| Operations | 5/18/2001 |
| Operations | 7/9/2001 |
| Operations | 7/21/2003 |
| Operations | 7/19/2004 |
| Operations | 11/18/2004 |
| Operations | 2/25/2008 |
| | Crew Leader Operations Operations Operations Operations Operations Operations Operations Operations |



The Department of Public Works Administrative and Field staff commits to bring our best to work each day with a positive professional attitude towards providing the highest level of service possible to our customers.

ADMINISTRATION

The Public Works Administration consists of six full time employees and one part time employee **utilized from the Treasurer's office. Each**

employee is fully trained in every aspect of all Public Works divisions operations and procedures. Administration is responsible for addressing customers concerns and questions regarding Water & Sewer, Roads, Safety Paths, and Solid Waste. Employees are trained in all of the necessary software and programs that are needed to efficiently run the Public Works Divisions on a daily basis and track all of the information that is required for reports, budgets, expenditures etc.

Premise Files

In the fiscal year 2010-2011 the Administrative staff re-organized and updated over 16,000 water premise files. The premise files are a record of all of our accounts and shows vital information such as service address, service size, meter type and the location of the stop box to shut the water off to the service if the need arises.

BS&A Utility Billing

In 2010 the administrative staff was able to further utilize our billing software we had upgraded last year and link secondary accounts with their primary account. This allows us to consolidate customers with secondary meters to one bill as opposed to sending multiple bills.

Phone Calls Addressed

In the fiscal year 2010-2011 the public works administration addressed over 15,000 phone calls regarding request, information and concerns.

Some of Public Works Administration responsibilities are as follows:

- Administer the meter replacement program
- Take work request for all Divisions
- Payroll
- New accounts and final bills
- Assist all supervisors
- Assist Engineering & Environmental Division
- Resident Correspondence
- Keep Web Site pages up to date
- Approval of invoices for payment



ROAD DIVISION







The Department of Public Works Administrative and Field staff commits to bring our best to work each day with a positive professional attitude towards providing the highest level of service possible to our customers.

ROAD DIVISION

Bloomfield Township is the only township in the State of Michigan to offer its residents the services of a

sophisticated Road Division. Since it was established in the early 1970's, it has grown to become a highly respected and well-equipped operation providing services with a modern fleet of vehicles and equipment. The Division maintains 176 miles of Oakland County subdivision roads and 37 miles of unpaved gravel roads within the Township. The road division employees are first responders and are on call 24 hours a day.

The Bloomfield Township Road Division provides a wide range of services not offered by other townships. With a four million dollar operating budget we maintain over 200 miles of subdivision roads and provide the following services:

- Snow plowing
- Ice & snow control
- Ice buildup removal
- Winter marker program
- Asphalt patching
- Gravel road grading
- Dust control
- Median maintenance on state roads
- Roadside litter cleanup
- Street sweeping
- Select mowing
- Select trimming
- Storm damage
- Select tree removal
- Safety path repairs
- Oakland County Tri-Party paving projects for primary roads
- Oakland County 50/50 Drainage
 improvement projects
- Oakland County 50/50 Bridge
 projects





2010-2011 Winter Season

The 2010-2011 winter was ranked the 6th snowiest season for the Southeast Michigan area since 1880. The snowfall total was 69.1 inches, which came from the winter's 22 snow events. February was particularly brutal bringing down 31.7 inches of snow, making that the 2nd snowiest February on record since 1880. Crews worked extra-long hours to keep the roads in safe and passable condition during these events.

The Road Division crews used 2,402 tons of salt and 11,501 gallons of calcium chloride, keeping the streets free of snow and ice for residents and motorist passing through the Township during the winter season.

On February 20th, 2011 a snowstorm blew in over 10 inches of extremely heavy, wet snow. The storm not only required our crews to keep the roads in a safe and passable condition from snow, but also from fallen trees and tree limbs. This storm made the list of one of the top 25 heaviest snow storms since 1880.

June Wind Storm

On Wednesday June 18th a wind and rain storm swept through the Township leaving subdivision roads completely blocked by down trees creating public safety issues. Crews worked day and night for nearly two and half day's to remove the downed trees blocking roads. On Monday by the end of the workday all locations had been cleared and cleaned up, requiring over 100 hours of labor using many different pieces of equipment to complete this work.

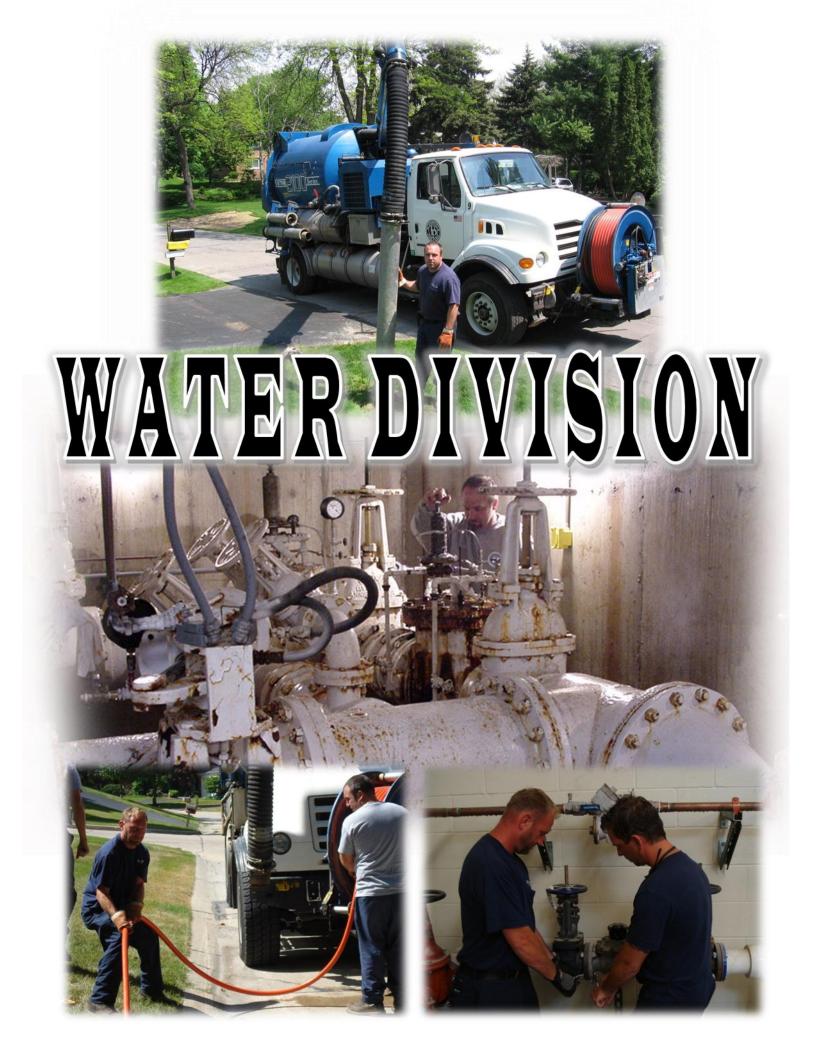


2010 Maintenance Overlay

In 2010 during the summer months the Road Division once again had an asphalt maintenance overlay program, which involves full width paving of sections of roadway with hot mix asphalt. Township crews worked in twenty eight different areas and completed forty-two patches for a total of 10,900 linear feet and taking over 2,300 tons of asphalt to complete.

ROAD DIVISION COST SUMMARY

| Task | Labor Hours | Labor Cost | Equipment Cost | Material Cost | Total Cost |
|----------------------------------|----------------|---------------|-------------------|------------------|----------------|
| Asphalt Base Repair | 60.00 | | \$1,409.70 | \$3.15 | \$2,665.65 |
| Asphalt Overlay / S04 | 2951.50 | \$70,096.83 | \$104,282.38 | \$53,944.94 | \$228,324.14 |
| Basin & Manhole Clean/Repair | 241.00 | \$5,563.69 | \$1,933.52 | \$65.07 | \$7,562.28 |
| Building & Grounds Maintance | 466.00 | \$9,946.99 | \$13,412.94 | \$397.55 | \$23,757.48 |
| Clerical | 1730.00 | \$33,643.09 | \$0.00 | \$0.00 | \$33,643.09 |
| Computer Control System | 40.00 | \$1,034.60 | \$0.00 | \$0.00 | \$1,034.60 |
| Culvert Maintenance | 58.00 | \$1,198.70 | \$1,639.10 | \$301.94 | \$3,139.74 |
| Curb/Sidewald Repair | 8.00 | \$207.94 | \$76.24 | \$46.28 | \$330.46 |
| Ditching | 368.50 | \$8,437.12 | \$13,851.87 | \$1,459.73 | \$23,748.71 |
| Dream Cruise | 136.50 | \$4,108.62 | \$1,120.58 | \$0.00 | \$5,229.20 |
| Dust Control | 157.00 | \$3,844.46 | \$8,410.72 | \$36,943.30 | \$49,198.48 |
| Emergency Drain Cleanout | 171.00 | \$3,790.35 | \$814.82 | \$0.00 | \$4,605.17 |
| Equipment Servicing | 774.00 | \$14,728.17 | \$11,670.43 | \$0.00 | \$26,398.60 |
| Grade Gravel Surface | 875.00 | \$22,732.33 | \$47,434.11 | \$5,454.50 | \$75,620.94 |
| Guardrail-Post Maintance | 39.00 | \$910.86 | \$202.16 | \$253.40 | \$1,366.42 |
| HHW Day | 110.00 | \$3,939.03 | \$343.59 | \$0.00 | \$4,282.62 |
| Holiday | 950.00 | \$24,315.70 | \$0.00 | \$0.00 | \$24,315.70 |
| Hydroseeding | 52.00 | \$1,143.04 | \$1,244.78 | \$558.50 | \$2,946.32 |
| Ice Buildup Removal | 1.00 | \$22.53 | \$44.72 | \$0.00 | \$67.25 |
| Install/Remove C-markers | 308.00 | \$7,463.56 | \$1,612.74 | \$54.30 | \$9,130.60 |
| Mailbox & Miscullanous Repair | 473.00 | \$8,532.77 | \$2,881.91 | \$428.50 | \$11,843.18 |
| Mature Migler Bus | 12.00 | \$419.31 | \$12.00 | \$0.00 | \$431.31 |
| Miscullanous Maintenance | 817.00 | \$17,931.04 | \$19,054.07 | \$345.28 | \$37,330.39 |
| Open House | 309.00 | \$12,344.53 | \$228.72 | \$0.00 | \$12,573.25 |
| Other | 565.00 | \$14,640.36 | \$0.00 | \$0.00 | \$14,640.36 |
| Patch Gravel Surface | 969.50 | \$24,746.55 | \$43,476.10 | \$26,971.15 | \$95,193.80 |
| Personal | 230.00 | \$5,728.44 | \$0.00 | \$0.00 | \$5,728.44 |
| Pothle Patching | 3362.00 | \$75,196.78 | \$76,493.39 | \$33,166.46 | \$184,856.63 |
| Roadside Litter | 811.00 | | \$7,698.53 | | \$16,375.46 |
| Roadside Mowing | 210.00 | | \$9,181.21 | \$0.00 | \$11,953.51 |
| Salting & Plowing | 3487.00 | \$109,043.79 | \$195,122.45 | \$125,314.86 | \$429,481.10 |
| Sanding | 128.00 | \$3,238.20 | \$6,645.74 | \$1,590.00 | \$11,473.94 |
| School Training | 22.00 | \$564.08 | \$1,155.55 | \$0.00 | \$1,719.63 |
| Shoulder Repair | 107.50 | \$2,404.63 | \$2,168.52 | \$3.25 | \$4,576.40 |
| Sick | 1243.50 | \$32,439.01 | \$0.00 | \$0.00 | \$32,439.01 |
| Sign-Maintance Installation | 32.50 | \$798.03 | \$157.25 | \$104.20 | \$1,059.48 |
| Snow Hauling | 114.50 | \$3,049.33 | \$4,307.62 | \$0.00 | \$7,356.95 |
| Sod Damage Repair | 246.00 | \$5,550.54 | \$1,847.89 | \$97.01 | \$7,495.44 |
| Supervision | 2255.00 | \$71,328.20 | \$28.59 | \$0.00 | \$71,356.79 |
| Sweeping Curb/Gutter | 764.00 | \$20,885.80 | \$70,613.51 | \$18.10 | \$91,517.41 |
| Sweeping Intersection | 108.00 | \$2,744.20 | \$4,272.65 | \$0.00 | \$7,016.85 |
| Training Program | 274.00 | \$6,630.23 | \$470.39 | \$0.00 | \$7,100.62 |
| Trees And Shrubs | 3490.50 | \$77,948.30 | \$79,280.19 | \$96.77 | \$157,325.26 |
| Vacation | 1842.50 | \$46,767.39 | \$0.00 | \$0.00 | \$46,767.39 |
| Work For Other Departments / WG3 | 1733.00 | \$19,681.53 | \$2,785.38 | \$0.00 | \$22,466.91 |
| Workmens Compensation | 20.00 | \$541.00 | \$0.00 | \$0.00 | \$541.00 |
| Grand Totals | (| \$792,983.68 | \$737,386.06 | | \$1,817,987.96 |



The Department of Public Works Administrative and Field staff commits to bring our best to work each day with a positive professional attitude towards providing the highest level of service possible to our customers.

WATER & SEWER DIVISION

The Water and Sewer Division is responsible for distributing safe drinking

water from the City of Detroit to more than 16,000 customers. Drinking water is treated, tested and monitored on a continuous basis to ensure that it meets or exceeds all federally mandated requirements governing its quality.

The Water & Sewer Division is also responsible for providing a means to collect sanitary sewage disposal from more than 11,000 homes and businesses for transportation to the City of Detroit's wastewater treatment plant. The department maintains the sewers and operates 9 sewage-pumping stations, which have been newly upgraded to ensure continuous operation.

The Water and Sewer Division employees are first responders and are on call 24 hours a day.

The Water & Sewer Division does the following to ensure quality services:

Water Supply

- Maintains positive operating pressure over approximately 280 miles of public water mains that range in diameter from 6 to 24 inches
- Performs emergency repairs on public water mains as necessary. In 2010-2011 fiscal year, 48 main breaks were repaired within the system.
- Repairs and maintains over 2900 fire
 hydrants
- Repairs and maintains over 2900
 operating valves
- Installs new water service connections
 to property lines
- Locates underground pipes for Miss Dig
- Collects water samples for testing
- Maintains a 1 million gallon storage tank and booster station

Water Meters Replaced

3/4" Meters - 503

1" Meter - 806

1 1/2" Meter - 167

2" Meter - 12

2" Compound Meter - 3

Water Rates

\$4.43 per 1,000 Gallons \$8.00 Water Debt

Sewer Rates

\$4.75 per 1,000 Gallons

- \$175.75 Sewer Only Customers.
- \$5.00 Sewer Debt


Sewage Collection

- Maintains over 210 miles of sewer pipes to ensure sewage to flow freely by gravity
- Inspects and repairs 6559 sanitary sewer manholes
- Performs necessary emergency repairs of sewer pipes
- Cleans public sewers with vactor truck
- Internally inspects public sewers with video equipment

www.bloomfieldtwp.org


BLOOMFIELD

TOWNSHIP



• Maintains pumping facilities for continuous operations

Leak Detection Demonstration



A running toilet is the #1 cause for an abnormally high water bill. A running toilet consumes water in one of two ways.

One: the water level in the tank is took high and spilling over into the overflow. This happens when the water level is set too high, or the fill valve is no longer working properly.

Two: The "flapper", located at the bottom of the tank does not seal correctly. This causes the tank to empty slowly into the bowl. The float lowers as the water drains until it reaches the point where it will refill the tank. We call this "Phantom Flushing".

If you see the flow indicator turning on your meter, chances are you have a running toilet. The following projects were completed in conjunction with the Engineering and Environmental Division:

Woodward Water Main Extension South Berkshire to Highland Drive

The Township's Water System Reliability Study (2001) recommended the water supply system to be looped from the west side to the east side of Woodward Ave., north of Square Lake Rd, in order to sustain sufficient pressures at the north end of the Township. The project consisted of directional boring 1,300 feet of eight inch water main from S. Berkshire Drive to Highland Drive along the west side of Woodward Ave. Funding for this project is part of the Water **& Sewer's Improvement & Replacement** Fund dedicated for the water system capital improvement program.

SOCWA Contract for Water Supply

Bloomfield Township has been a wholesale water customer with Detroit since 1964. In 2008 the City of Bloomfield Hills became a customer of the Southeastern Oakland County Water Authority (SOCWA) system. Since then, the Township also has been exploring the possibilities **of how to serve the Township's water system from the** SOCWA water system at a reduced cost. In the fall of 2010, Detroit approved the request for Bloomfield Township to terminate our contract with them beginning July 1, 2011. This allowed Bloomfield Township to negotiate an agreement to become a customer of SOCWA shortly after. SOCWA will officially have begun providing us with water on July 1, 2011. This will result in a reduction in water rates.



WATER DIVISION COST SUMMARY

| Task | Labor Hours | Labor Cost | Equipment Cost | Material Cost | Total Cost |
|----------------------------------|----------------|---------------|-------------------|------------------|----------------|
| Call Duty | 531.00 | \$27,952.13 | \$1,939.45 | \$339.00 | \$30,230.58 |
| Clerical | 20.00 | \$386.90 | \$0.00 | \$0.00 | \$386.90 |
| Clerical / WA2 | 4289.00 | \$74,379.08 | \$0.00 | \$0.00 | \$74,379.08 |
| Gate Well Maintance | 273.50 | \$8,137.40 | \$3,761.88 | \$511.58 | \$12,410.86 |
| Holiday / WL06 | 1040.00 | \$26,143.20 | \$0.00 | \$0.00 | \$26,143.20 |
| Hydrant Maintance | 385.00 | \$9,488.36 | \$2,745.81 | \$14,319.68 | \$26,553.85 |
| Lawn Restoration | 48.00 | \$1,245.12 | \$228.72 | \$0.00 | \$1,473.84 |
| Mailbox & Miscellaneous Repair | 8.00 | \$90.00 | \$33.44 | \$0.00 | \$123.44 |
| Manhole Inspection | 504.00 | \$11,805.81 | \$1,706.55 | \$189.24 | \$13,701.60 |
| Manhole Maintance | 18.00 | \$287.02 | \$95.30 | \$0.00 | \$382.32 |
| Manhole Repair | 67.00 | \$2,005.39 | \$1,263.67 | \$870.44 | \$4,139.50 |
| Meter Installed | 807.50 | \$18,322.24 | \$3,964.75 | \$32,401.32 | \$54,688.30 |
| Meter Miscellaneous | 1247.50 | \$23,589.64 | \$6,313.16 | \$12,007.06 | \$41,909.86 |
| Meter Reading | 1581.00 | \$19,771.03 | \$12,966.04 | \$0.00 | \$32,737.07 |
| Meter Replaced | 6068.00 | \$143,299.00 | \$28,011.57 | \$241,783.24 | \$413,093.80 |
| Miscellaneous | 2128.00 | \$47,870.51 | \$8,013.78 | \$1,207.48 | \$57,091.77 |
| Miss Dig Staking | 1957.00 | \$52,862.50 | \$17,018.68 | \$2,542.77 | \$72,423.95 |
| Open House | 58.00 | \$1,448.04 | \$0.00 | \$0.00 | \$1,448.04 |
| Other | 261.00 | \$6,767.44 | \$0.00 | \$0.00 | \$6,767.44 |
| Other / WL05 | 131.50 | \$2,891.78 | \$0.00 | \$0.00 | \$2,891.78 |
| Personal / WL02 | 245.00 | \$6,289.74 | \$0.00 | \$0.00 | \$6,289.74 |
| Prv Maintance | 939.20 | \$25,296.78 | \$7,672.66 | \$0.00 | \$32,969.44 |
| Pump Maintance | 852.20 | \$25,259.65 | \$7,131.71 | \$0.00 | \$32,391.36 |
| Service Calls | 418.40 | \$18,015.48 | \$3,266.42 | \$1,572.50 | \$22,854.40 |
| Sewer Cleaning | 1276.00 | \$31,690.54 | \$35,558.05 | \$1,770.00 | \$69,018.59 |
| Sewer Repairs | 10.00 | \$279.50 | \$95.30 | \$40.00 | \$414.80 |
| Sick | 2.00 | \$39.68 | \$0.00 | \$0.00 | \$39.68 |
| Sick / WL03 | 1105.00 | \$29,009.53 | \$0.00 | \$0.00 | \$29,009.53 |
| Stop Box Maintance | 202.50 | \$5,056.45 | \$3,674.92 | \$841.58 | \$9,572.95 |
| Supervision / WA1 | 1996.00 | \$65,256.14 | \$335.23 | \$379.06 | |
| Training Program / WG4 | 448.00 | \$11,514.31 | \$84.00 | \$0.00 | \$11,598.31 |
| Vacation | 21.00 | \$603.65 | \$0.00 | \$0.00 | \$603.65 |
| Vacation / WL01 | 1885.50 | \$49,393.06 | \$0.00 | \$0.00 | \$49,393.06 |
| Video Sewers | 349.00 | \$8,592.10 | \$13,656.93 | \$0.00 | \$22,249.03 |
| Water Main Breaks | 596.90 | \$19,814.55 | \$5,922.14 | \$16,488.96 | \$42,225.65 |
| Work For Other Departments / WG3 | 5.00 | \$65.00 | \$0.00 | \$0.00 | \$65.00 |
| Workmens Compensation | 130.00 | \$1,235.00 | \$0.00 | \$0.00 | \$1,235.00 |
| Grand Totals | 31904.70 | \$776,153.75 | \$165,460.16 | \$327,263.91 | \$1,268,877.80 |

NOTOR POOL

The Department of Public Works Administrative and Field staff commits to bring our best to work each day with a positive professional attitude towards providing the highest level of service possible to our customers.

MOTOR POOL DIVISION

There are eight employees in the Motor Pool, including the Fleet Manager, Crew Leader,

Installation Tech, four State Certified mechanics and one part time employee. The Motor Pool is responsible for the maintenance and emergency work on over 167 fleet vehicles and 55 pieces of equipment.



The Fleet Manager and Crew Leader work together to oversee the management and daily operations of the Division. One mechanic is dedicated to the maintenance and repair of light vehicles. This includes all of the police vehicles, as well as small equipment like lawn mowers used in the Grounds Division. Three mechanics are dedicated to the maintenance and repair of all large equipment and vehicles including Fire Department Engines, Paramedic Rescues and Snow Removal Equipment. All mechanics, including the

Crew Leader are State Certified, all are crossed trained and able to work on any and all Township equipment and all are on-call should the need arise. The mechanics are also trained in welding and fabricating for all facets of maintenance and repair. The installation tech is responsible for upfitting and maintaining all aftermarket emergency equipment installed on Township emergency vehicles such as police patrol vehicles. Many components, including radios, emergency lighting, sirens, Mobile Data Computers (MDC), in-car video systems, mounted radar and prisoner partitions are all a part of the upfitting process.

The motor pool employees are first responders and are on call 24 hours a day.

Updates and New Programs

The Motor Pool has been improving and updating a lot of its processes in the past couple of years. One of which was the implementation of the "Shop Floor" program. Shop Floor allows for more accurate job tracking and data entry in real time. This program is utilized by the mechanics throughout the work day. Computers have been added to their workstations and they use the program to 'job-in' and 'job-out' of repair orders, add parts and enter repair notes.

Another upgrade has been the implementation of Electronic Service Requests (ESR). **This program was added and integrates directly into the Motor Pool's Fleet Management** Software. ESRs allow all vehicle users to access a form directly from their desktops and submit any repair requests directly to the Motor Pool. Once a request is submitted an email notifies both the Fleet Manager and Crew Leader immediately and then gets automatically added to the schedules 'repairs-to-do' list.

Both programs have helped to improve communication both within the division as well as the communication with other user departments. They have also essentially made the day-to-day operations paperless and eliminated duplicated data entry.

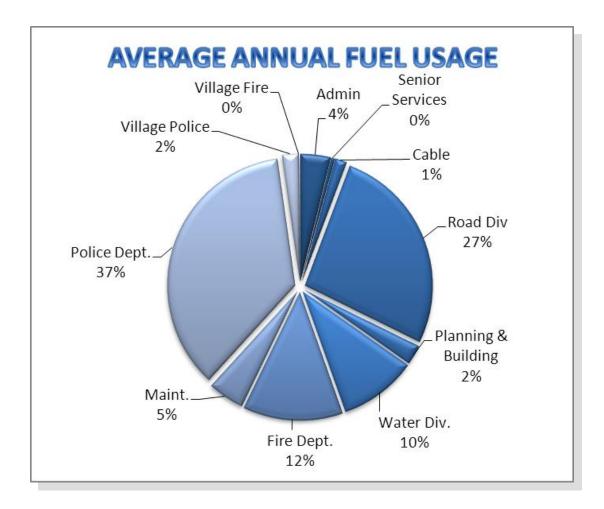
Finally, one of the biggest projects was to implement, track and manage the Motor **Pool's parts inventory. An internal pa**rt numbering system was developed and every part was then numbered, priced, labeled and added to a database in the Fleet Management Software. With this implementation we can now collect new data that can help to:

- Reduce inventory of parts with low turn-over rates
- Monitor price changes of different vendors
- Use checks and balances for ensuring repair order and invoice accuracy

Repairs and Maintenance

- Annually the Township fleet uses around 90,000 to 100,000 gallons of unleaded fuel and approximately 50,000 gallons of diesel fuel
- The Township's fleet travels approximately 1.6 million miles per year

The graph below shows the percentage of fuel that each fleet/department uses out of **the Township's total annual usage.**



MOTOR POOL DIVISION COST SUMMARY

| System Component/Task | Labor | ΟΤ | | Labor | | Part | | Total |
|------------------------|---------|-------|---------|-----------|---------|-----------|------|-----------|
| | Hours | Hours | | Cost | | Cost | | Cost |
| - PREV. MAINT. | 1322.00 | 3.00 | | 40,269.50 | \$ | 18,461.06 | \$ | 58,730.56 |
| `- TIRES | 188.05 | 1.25 | | 6,264.50 | \$ | 43,014.81 | \$ | 49,279.31 |
| - TPMS | 9.00 | 0.00 | | 270.00 | \$ | 42.66 | \$ | 312.66 |
| - A/C,HEAT,VENT | 130.70 | 8.00 | \$ | 4,281.00 | \$ | 3,690.62 | \$ | 7,971.62 |
| - BODY SHEEY MET. | 14.10 | 0.00 | | 423.00 | \$ | 94.18 | \$ | 517.18 |
| - CAB | 152.70 | 0.00 | | 10,299.65 | \$ | 12,076.04 | \$ | 22,375.69 |
| - DUMP BOX | 52.50 | 0.00 | | 1,575.00 | \$ | 499.57 | \$ | 2,074.57 |
| - BIO-HAZARD | 4.50 | 0.00 | \$ | 135.00 | \$ | 10.00 | \$ | 145.00 |
| - AXLE,REAR | 38.30 | 0.00 | \$ | 1,149.00 | \$ | 1,977.45 | \$ | 3,126.45 |
| - BRAKES | 331.30 | 0.00 | \$ | 10,057.00 | \$ | 17,825.00 | \$ | 27,882.00 |
| - FRAME | 1.50 | 0.00 | \$ | 3,045.00 | \$ | - | \$ | 3,045.00 |
| - STEERING | 72.30 | 0.00 | \$ | 3,143.95 | \$ | 3,783.58 | \$ | 6,927.53 |
| - SUSPENSION | 62.50 | 0.00 | \$ | 9,661.46 | \$ | 11,411.51 | \$ | 21,072.97 |
| - TIRES | 3.60 | 0.00 | \$ | 108.00 | \$ | 213.80 | \$ | 321.80 |
| - WHLS,HUBS,BRGS. | 21.40 | 0.00 | \$ | 1,230.95 | \$ | 2,143.83 | \$ | 3,374.78 |
| - BUMPERS, P.BUMP. | 28.70 | 0.00 | \$ | 861.00 | \$ | 781.34 | \$ | 1,642.34 |
| - AXLE DRVN.F.STR | 3.50 | 0.00 | \$ | 105.00 | \$ | 487.61 | \$ | 592.61 |
| - AXLE DRVN.REAR | 8.10 | 0.00 | \$ | 243.00 | \$ | 101.97 | \$ | 344.97 |
| - CLUTCH | 1.50 | 0.00 | \$ | 45.00 | \$ | - | \$ | 45.00 |
| - DRIVE SHAFT(S) | 7.10 | 3.50 | \$ | 370.50 | \$ | 151.52 | \$ | 522.02 |
| - TRANS.AUTOMATIC | 128.30 | 0.00 | \$ | 5,911.50 | \$ | 10,108.25 | \$ | 16,019.75 |
| - CHARGING SYS. | 20.80 | 0.00 | \$ | 993.36 | \$ | 2,954.25 | \$ | 3,947.61 |
| - CRANKING SYS. | 108.30 | 0.00 | \$ | 3,249.00 | \$ | 5,742.76 | \$ | 8,991.76 |
| - IGNITION SYS. | 19.40 | 0.00 | \$ | 582.00 | \$ | 49.26 | \$ | 631.26 |
| - LIGHTING SYS. | 231.10 | 3.50 | \$ | 7,075.50 | \$ | 4,478.31 | \$ | 11,553.81 |
| - MISC. | 187.90 | 0.00 | \$ | 5,637.00 | \$ | 3,718.71 | \$ | 9,355.71 |
| - AIR BAG SYSTEM | 6.70 | 0.00 | \$ | 201.00 | \$ | 202.36 | \$ | 403.36 |
| - SPEEDO CALIBRATION | 6.80 | 0.00 | \$ | 404.00 | \$ | - | \$ | 404.00 |
| - BATTERY REPLACEMENT | 27.10 | | | 813.00 | \$ | 4,547.56 | | 5,360.56 |
| - COMP U SPREAD | 3.00 | 0.00 | hanning | 90.00 | \$ | 485.82 | \$ | 575.82 |
| - EMERGENCY LIGHTING | 129.80 | 0.00 | | 3,894.00 | \$ | 1,410.87 | \$ | 5,304.87 |
| - FLEET LINK/PETROVEND | 4.70 | 0.00 | ····· | 141.00 | \$ | - - | \$ | 141.00 |
| - AIR INTAKE SYS. | 7.50 | 0.00 | | 225.00 | \$ | 456.43 | | 681.43 |
| - COOLING SYS. | 171.10 | 13.60 | ····· | 7,125.00 | \$ | 6,694.22 | سنسب | 13,819.22 |
| - EXHAUST SYS. | 48.20 | 0.00 | | 2,196.00 | \$ | 10,211.52 | | 12,407.52 |
| - FUEL SYS. | 65.40 | 3.40 | | 2,215.00 | \$ | 1,587.05 | | 3,802.05 |
| - COMP.CNTRL.SYS. | 121.20 | 0.00 | | 8,110.58 | \$ | 5,734.38 | | 13,844.96 |
| - TUNE UPS | 4.00 | 0.00 | | 120.00 | ↓ \$ | 263.72 | \$ | 383.72 |
| - BELTS | 16.10 | 0.00 | | 483.00 | \$ | 936.84 | | 1,419.84 |
| - OIL COOLER LINES | 7.10 | 0.00 | | 213.00 | Ψ \$ | 523.97 | | 736.97 |
| - GASKETS & SEALS | 59.60 | 0.00 | | 1,788.00 | \$ | 2,836.78 | \$ | 4,624.78 |
| - GEN. ACCESS. | 402.10 | 0.00 | | 12,166.00 | Ψ \$ | | | 25,553.90 |
| - FABRIC. WELDING | 193.40 | | | 5,847.00 | | 3,608.03 | | 9,455.03 |

MOTOR POOL DIVISION COST SUMMARY

| System Component/Task | Labor Hours | OT Hours | | Labor Cost | | Part Cost | Total Cost |
|-------------------------------|----------------|-----------------|-----|---------------|-----|--------------|-----------------|
| - FIRE TRKS. PUMP | 181.00 | | \$ | 5,580.00 | \$ | 3,539.00 | \$ 9,119.00 |
| - UNDER BDY.SCRP. | 47.00 | | | 2,238.00 | \$ | 2,822.18 | \$ 5,060.18 |
| - SALT SPREADERS | 180.00 | | | 5,400.00 | \$ | 1,405.40 | \$ 6,805.40 |
| - FRONT PLOW | 58.70 | | | 1,779.00 | \$ | 3,860.80 | \$ 5,639.80 |
| - VEH.COUP. SYS. | 10.00 | | | 300.00 | \$ | 296.88 | \$ 596.88 |
| - SND.BLAST,PAINT | 3.50 | 0.00 | | 105.00 | \$ | 45.00 | \$ 150.00 |
| - COMPUTER SYSTEM | 144.80 | | | 4,287.00 | \$ | 409.90 | \$ 4,696.90 |
| - SIREN | 14.70 | | | 441.00 | \$ | - | \$ 441.00 |
| - EMERGENCY RADIO SYSTEM | 203.90 | | | 6,117.00 | \$ | 508.79 | \$ 6,625.79 |
| - VIDEO SYSTEM | 170.20 | | | 5,088.00 | \$ | 65.00 | \$ 5,153.00 |
| - RADAR SYSTEM | 36.10 | | | 1,083.00 | \$ | 60.00 | \$ 1,143.00 |
| - AFTER MARKET BUILD | 283.45 | | | 8,503.50 | \$ | 47.82 | \$ 8,551.32 |
| - AFTER MARKET TEAR DOWN | 84.00 | | | 2,520.00 | \$ | - | \$ 2,520.00 |
| - REMOVE/REINSTALL FOR VENDOR | 46.00 | | | 1,380.00 | \$ | 82.28 | \$ 1,462.28 |
| - PUMP, MAGN.CLTCH | 7.30 | | | 219.00 | \$ | 316.33 | \$ 535.33 |
| - CONTROL VALVES | 18.80 | 0.00 | | 1,914.00 | \$ | 548.63 | \$ 2,462.63 |
| - HOSES,CUPL.CYL. | 58.50 | 13.00 | | 2,340.00 | \$ | 1,549.86 | \$ 3,889.86 |
| - TANK, VLVSHYD. | 22.30 | 0.00 | | 669.00 | \$ | 394.68 | \$ 1,063.68 |
| - MISC. | 15.50 | | | 465.00 | \$ | 166.48 | \$ 631.48 |
| - SUPERVISION | 1823.50 | | | | \$ | _ | \$ 54,705.00 |
| - CLERICAL | 543.08 | 2.00 | | 16,382.40 | \$ | - | \$ 16,382.40 |
| - INSPECTION | 11.50 | 0.00 | | 345.00 | \$ | - | \$ 345.00 |
| - ROAD TEST | 149.90 | 0.00 | \$ | 4,497.00 | \$ | - | \$ 4,497.00 |
| - VACATIONS | 1504.00 | 0.00 | \$ | 45,120.00 | \$ | - | \$ |
| - SICK LEAVE | 528.00 | 0.00 | \$ | 15,840.00 | \$ | - | \$ 15,840.00 |
| - PERSONAL LEAVE | 221.50 | 0.00 | \$ | 6,645.00 | \$ | - | \$ 6,645.00 |
| - WORKMANS COMP. | 356.00 | 0.00 | \$ | 10,680.00 | \$ | - | \$ 10,680.00 |
| - TRAINING | 451.85 | 1.50 | \$ | 13,623.00 | \$ | - | \$ 13,623.00 |
| `- PARTS PICKUP/HANDLING | 999.30 | 0.00 | \$ | 29,979.00 | \$ | - | \$ 29,979.00 |
| - STARTING VEH. | 8.00 | 1.80 | \$ | 321.00 | \$ | - | \$ 321.00 |
| - MOVING VEHICLES | 558.23 | 0.00 | \$ | 16,746.90 | \$ | - | \$ 16,746.90 |
| - CLEANING | 646.79 | 0.00 | \$ | 19,403.70 | \$ | - | \$ 19,403.70 |
| - BUILDING,GROUND | 2.00 | 0.00 | \$ | 60.00 | \$ | - | \$ 60.00 |
| - FUELING | 4.00 | 0.00 | \$ | 120.00 | \$ | - | \$ 120.00 |
| - WASHING VEH. | 96.50 | 0.00 | \$ | 2,895.00 | \$ | - | \$ 2,895.00 |
| - MISC. | 283.50 | 0.00 | \$ | 8,505.00 | \$ | - | \$ 8,505.00 |
| - TIRES,TUBES | 14.00 | 0.00 | \$ | 420.00 | \$ | - | \$ 420.00 |
| - TIRE CHAINS | 39.50 | 21.50 | \$ | 2,152.50 | \$ | - | \$ 2,152.50 |
| - BATTERIES | 1.25 | 1.00 | \$ | 82.50 | \$ | - | \$ 82.50 |
| - COMPONENT REBLD | 16.00 | 0.00 | \$ | 480.00 | \$ | - | \$ 480.00 |
| - Shop Equip. | 216.70 | 11.00 | \$ | 6,996.00 | \$ | - | \$ 6,996.00 |
| - SNOW REMOVAL | 3.00 | 7.00 | \$ | 405.00 | \$ | - | \$ 405.00 |
| - OPERATIONS | 695.70 | 18.25 | \$ | 21,692.25 | \$ | - | \$ 21,692.25 |
| GRAND TOTALS | 15182.50 | 1 <u>33.</u> 10 | \$- | 491,542.20 | \$2 | 212,824.54 | 704,366.74 |

GROUNDS DIVISION

The Department of Public Works Administrative and Field staff commits to bring our best to work each day with a positive professional attitude towards providing the highest level of service possible to our customers.

GROUNDS MAINT. DIVISION

The Grounds Maintenance Division employs two full time employees who are fully trained and certified in

many aspects of landscaping, irrigation and plant and tree maintenance. Both **employees also have pesticide applicator's licenses and CDLs. They are** responsible for the grounds maintenance on Township owned and leased buildings on the main campus. They are also responsible for administering the state highway landscape maintenance contract and the safety path and outlot mowing contracts.

Township Campus Maintenance

More than 4 acres of lawn is maintained on the Township Campus through mowing,

trimming, weed control and fertilization. Also an additional 2+ acres of tree and bed maintenance is performed which includes weeding, trimming, mulching, design and installation of new beds and flower planting. Annually they plant over 120 flats of flowers each spring. They also maintain 12 irrigation systems on campus used to water all of the lawns and beds which may include adjusting heads, fixing breaks, installation of new systems, monitoring all timer boxes, or winter blow out and spring start up.



Winter Maintenance

During the winter season the Grounds Division is on call 24 hours a day and responsible for all snow removal in the main Township campus area which includes over 4 acres of parking lots and over 3000 linear feet of pedestrian walkways and stairs. One employee is utilized by the Road Division and assigned to a dedicated plow route for the entire winter. The Grounds Division further assists the Road Division with a fleet of pickup trucks they help to plow and clear the cul-de-sacs

State Highway Landscape Maintenance

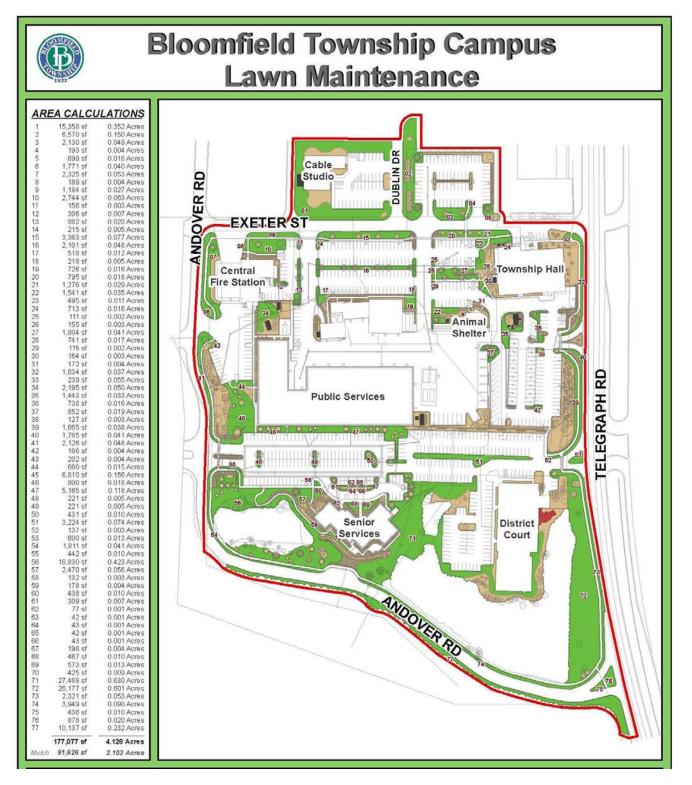
The Grounds Division contracts out the landscape maintenance of our State highways and is reimbursed, in part, through an agreement with MDOT. The contract includes all lawn maintenance and bed/tree maintenance of the center islands and shoulders of Telegraph, Square Lake and Woodward. Currently all of the maintenance of the seven irrigation systems and lighting is retained in-house.

Safety Path Maintenance

Maintenance of over 55 miles of safety paths, which includes the mowing, edging and string trimming is contracted and overseen by the Grounds Division. In-house, they are still responsible for emergency tree removal, fence/wall repair and tree and brush trimming which is a full time job during the growing season.

Outlot Maintenance

The Grounds Division negotiated and implemented a contract for the lawn maintenance at the Township owned outlots, which includes water pumping stations, retention basins and the Westbourne booster station. The Grounds Division oversees the contract and the performance of the contractor.



GROUNDS MAINT. DIVISION COST SUMMARY

| Task | Labor Hours | Labor Cost | Equipment Cost | Material Cost | Total Cost |
|---------------------------------|----------------|---------------|-------------------|------------------|---------------|
| Apply Lawn Ferilizer | 17.00 | \$411.91 | \$184.97 | \$225.00 | \$821.88 |
| Apply Weed; Pest Control | 19.00 | \$460.37 | \$114.36 | \$0.00 | \$574.73 |
| Clear and Salt Sidewalks | 248.50 | \$3,150.99 | \$1,683.89 | \$1,465.14 | \$6,300.02 |
| Clear Township Vehicles | 27.00 | \$467.40 | \$357.07 | \$0.00 | \$824.47 |
| Clearical GA2 | 23.00 | \$557.29 | \$0.00 | \$0.00 | \$557.29 |
| Daily Debris and Litter | 602.50 | \$7,444.87 | \$3,415.31 | \$0.00 | \$10,860.18 |
| Emergency Tree Removal | 105.00 | \$1,791.29 | \$618.49 | \$51.00 | \$2,460.78 |
| Equipment and Shop Maintance | 544.00 | \$8,181.54 | \$0.00 | \$0.00 | \$8,181.54 |
| Equipment Service | 188.00 | \$2,998.98 | \$357.42 | \$0.00 | \$3,356.40 |
| Fall Maintenance | 122.00 | \$2,121.04 | \$623.42 | \$0.00 | \$2,744.46 |
| Fence - Safety Path | 9.50 | \$216.19 | \$47.66 | \$0.00 | \$263.85 |
| General Cleanup - Safety Path | 103.50 | \$1,579.14 | \$702.57 | \$0.00 | \$2,281.71 |
| Holiday/GL6 | 199.00 | \$5,361.32 | \$0.00 | \$0.00 | \$5,361.32 |
| Install Trees and Flowers | 22.50 | \$385.10 | \$171.17 | \$4.25 | \$560.52 |
| Irrigation Install | 8.00 | \$137.92 | \$19.06 | \$8.32 | \$165.30 |
| Irrigation Repair and Maintance | 283.00 | \$5,814.42 | \$1,660.17 | \$352.64 | \$7,827.22 |
| Mailbox & Miscullanious Repair | 244.50 | \$4,974.04 | \$125.40 | \$0.00 | \$5,099.44 |
| Niscellaneous G | 329.00 | \$6,666.56 | \$1,006.01 | \$10.07 | \$7,682.64 |
| Mow and Trim Lawns | 1249.00 | \$15,885.02 | \$7,060.68 | \$0.00 | \$22,945.70 |
| Other/GL5 | 63.00 | \$1,757.18 | \$19.06 | \$0.00 | \$1,776.24 |
| Parts Pick-Up | 219.00 | \$3,514.60 | \$1,855.23 | \$0.00 | \$5,369.82 |
| Personal GL2 | 28.00 | \$776.54 | \$0.00 | \$0.00 | \$776.54 |
| Plow and Salt Parking Lots | 306.50 | \$7,119.85 | \$6,938.46 | \$3,432.29 | \$17,490.60 |
| Safety Path Mowing | 10.50 | \$135.10 | \$215.49 | \$0.00 | \$350.59 |
| Salting and Plowing | 170.50 | \$3,469.45 | \$3,323.98 | \$0.00 | \$6,793.43 |
| Sick GL3 | 450.50 | \$12,051.94 | \$0.00 | \$0.00 | \$12,051.94 |
| Supervision GA1 | 992.00 | \$29,442.56 | \$7,239.26 | \$0.00 | \$36,681.82 |
| Tree & Bush Trimming | 936.00 | \$10,461.08 | \$6,027.92 | \$0.00 | \$16,489.00 |
| Tree and Shrub Maitenance | 4.00 | \$42.00 | \$16.72 | \$0.00 | \$58.72 |
| Trees and Shrubs | 1836.00 | \$24,754.63 | \$11,937.54 | \$1,650.75 | \$38,342.92 |
| Vacation GL1 | 299.50 | \$8,188.84 | \$0.00 | \$0.00 | \$8,188.84 |
| Work for Other Departments | 147.50 | \$2,408.02 | \$1,055.33 | \$20.14 | \$3,483.49 |
| Grand Total | 9807.00 | \$172,727.18 | \$56,776.64 | \$7,219.60 | \$236,723.40 |

BUILDING MAINTENANCE

The Department of Public Works Administrative and Field staff commits to bring our best to work each day with a positive professional attitude towards providing the highest level of service possible to our customers.

BUILDING MAINT. DIVISION

The Building Maintenance Division employs two full time technicians and one part time employee. The technicians have substantial knowledge and experience in all aspects of municipal building maintenance and are responsible for maintaining 10 Township buildings and also their exterior structures such as parking lot lights and signage. They also oversee and manage multiple service contracts, including the custodial contract for all the buildings. They are first responders and on call 24 hours a day.

The Building Maintenance staff's major responsibility and focus is in preventative

maintenance, routine inspections and maintenance help to keep the buildings running at optimum levels and helps to prevent system breakdowns. They are also responsible

for technical repairs, construction and alteration of all Township buildings, maintenance and repair of HVAC units, electrical, plumbing and carpentry work. In addition to all their building maintenance responsibilities there are also many miscellaneous tasks frequently required of them such as set ups and break downs for special meetings and events, recycling collection and bio-hazard clean ups.



Building Projects

- Animal Shelter Repurposed existing room in shelter as new laundry room. Included installation of new energy efficient appliances and lighting and installation of new flooring.
- Fire Station #3 Upgraded heating system. Included installation of additional baseboard heat and energy saving thermostats. Also installed new laundry closet with washer/dryer.
- Public Services Building Repurposed portion of evidence room as new police fitness room. Installed new air compressor air-line to garage workstation.

| Tasks | Labor Hours | OT Hours | Total Labor Costs | Tasks | Labor Hours | OT Hours | Total Labor Costs |
|----------------------|----------------|-------------|-------------------------|----------------------|----------------|-------------|-------------------------|
| - SINKS | 31.00 | 0.00 | \$856.97 | - ELEVATORS | 2.50 | 0.00 | \$74.20 |
| - TOILETS | 30.00 | 0.00 | \$854.24 | - EXT. STRUCTURES | 5.50 | 0.00 | \$163.24 |
| - FLOOR DRAINS | 43.00 | 0.00 | \$1,210.49 | - COMPRESSORS | 92.00 | 0.00 | \$2,490.97 |
| - BACKFLOW | 2.00 | 0.00 | \$54.10 | - POOL | 11.00 | 0.00 | \$209.80 |
| - EYEWASH | 3.00 | 0.00 | \$85.10 | - PARTS RUN | 195.00 | 0.00 | \$3,587.46 |
| - POWER WASHERS | 3.50 | 0.00 | \$99.94 | - INV. HANDLING | 18.50 | 0.00 | \$459.61 |
| - FIRE SUPRESSION | 2.00 | 0.00 | \$54.10 | - RECYCLE BINS | 171.50 | 0.00 | \$2,340.66 |
| - PUMPS | 79.50 | 3.00 | \$2,306.40 | - TRASH BINS | 182.50 | 0.00 | \$2,885.42 |
| - HOT WATER TANKS | 8.00 | 0.00 | \$216.40 | - AUDITORIUM SETUP | 126.50 | 0.00 | \$2,942.02 |
| - PARKING LOT LIGHTS | 71.50 | 0.00 | \$1,733.98 | - BOXES | 126.50 | 0.00 | \$2,129.34 |
| - INTERIOR LIGHTS | 282.00 | 0.00 | \$7,240.68 | - MOVE/ASSEM FURN. | 38.00 | 0.00 | \$1,001.12 |
| - EMERGENCY LIGHTS | 20.00 | 0.00 | \$555.47 | - VENDING MACHINES | 52.00 | 0.00 | \$713.24 |
| - GENERATORS | 2.00 | 7.50 | \$390.63 | - STK MISC. SUPPLIES | 18.00 | 0.00 | \$291.56 |
| - SWITCHES/OUTLETS | 82.00 | 0.00 | \$2,392.09 | - STK COPY PAPER | 63.50 | 0.00 | \$813.69 |
| - CONDUIT/WIRING | 245.00 | 0.00 | \$6,615.07 | - STK WATER BOTTLES | 35.50 | 0.00 | \$710.31 |
| - EXTERIOR LIGHTS | 7.00 | 0.00 | \$193.30 | - CARPENTRY WORK | 32.00 | 0.00 | \$901.11 |
| - APPLIANCES | 33.00 | 0.00 | \$852.28 | - BATTERIES | 4.00 | 0.00 | \$75.10 |
| - BOILER | 109.50 | 3.00 | \$3,177.50 | - BIO-HAZARD | 4.50 | 0.00 | \$129.62 |
| - HVAC | 310.00 | 0.00 | \$8,422.17 | - MAIL RUN | 57.00 | 0.00 | \$1,322.34 |
| - VAV BOXES | 39.00 | 0.00 | \$1,004.03 | - SHOP EQUIPMENT | 126.50 | 0.00 | \$1,986.56 |
| - CHILLER | 17.00 | 0.00 | \$480.89 | - CLEANING SHOP | 177.00 | 0.00 | \$2,616.96 |
| - UNIT HEATER | 21.50 | 0.00 | \$489.44 | - WORK OTHER DEPT. | 171.50 | 19.00 | \$3,936.98 |
| - SPLIT SYSTEM | 6.00 | 0.00 | \$170.19 | - KEYS | 7.00 | 0.00 | \$197.24 |
| - EXHAUST FAN | 87.00 | 0.00 | \$2,388.87 | - MEETINGS | 43.00 | 0.00 | \$1,052.90 |
| - HV UNIT | 30.50 | 0.00 | \$857.91 | - CONTRACT MGMT | 64.00 | 3.00 | \$1,882.72 |
| - AIR HANDLER | 67.50 | 0.00 | \$1,758.31 | - CLERICAL | 42.50 | 0.00 | \$1,038.60 |
| - MISC. DISPENSORS | 1.50 | 0.00 | \$44.52 | - SUPERVISON | 773.50 | 8.00 | \$23,179.51 |
| - DOORS/LOCKS | 95.00 | 0.00 | \$2,581.08 | - VACATION | 376.00 | 0.00 | \$10,699.48 |
| - WINDOWS | 6.00 | 0.00 | \$120.54 | - SICK | 27.00 | 0.00 | \$594.17 |
| - ROOF | 45.00 | 0.00 | \$1,170.24 | - PERSONAL | 15.00 | 0.00 | \$432.05 |
| - CEILING | 4.00 | 0.00 | \$113.46 | - FLOATING HOLIDAY | 32.50 | 0.00 | \$964.60 |
| - WALLS - EXTERIOR | 12.50 | 0.00 | \$164.35 | - FUNERAL LEAVE | 28.50 | 0.00 | \$770.94 |
| - WALLS - INTERIOR | 37.00 | 0.00 | \$553.23 | - WORKERS COMP | 14.00 | 0.00 | \$147.00 |
| - FLOORS | 3.00 | 0.00 | \$66.23 | - TRAINING | 54.00 | 0.00 | \$1,028.69 |
| | | | | GRAND TOTALS | 5024.50 | 43.50 | \$123,043.41 |



SOLID WASTE COLLECTION

The Department of Public Works is responsible for the coordination of the

Solid Waste contract for Township residents. The Townships has over 16,000 homes that are serviced once a week for trash, recycling and yard waste (during the yard waste season). The DPW administrative staff works as a liaison between Rizzo Services and the Township residents, to provide quality customer service at all times.

Rates (per quarter):

Single Family

Curbside - \$45.98 Doorside - \$92.00 Inside - \$108.00

Multi-Family (Condos/Apartments)

Attached (Individual) - \$39.96 Detached (Individual) - \$44.95 Detached Doorside - \$91.97 Multi-Family Common - \$30.96



Bloomfield Township Annual Tonnage Report for fiscal year 2010:

| Month | Trash | Recycling | Yard Waste | Totals |
|-----------|---------|-----------|------------|---------|
| April | 1148.9 | 269.6 | 546.2 | 1964.7 |
| Мау | 1148.7 | 261.3 | 545.4 | 1955.4 |
| June | 1144.8 | 299.3 | 707.3 | 2151.4 |
| July | 1266.7 | 282.9 | 460.8 | 2010.4 |
| August | 1245.9 | 270.8 | 404.6 | 1921.3 |
| September | 1212.1 | 286.4 | 440.3 | 1938.8 |
| October | 1103.2 | 270.2 | 987.3 | 2360.7 |
| November | 1278.3 | 318.2 | 1808.5 | 3405 |
| December | 1203.3 | 298.4 | 255.1 | 1756.8 |
| January | 1118.9 | 303.6 | 0 | 1422.5 |
| February | 828.1 | 214.2 | 0 | 1042.3 |
| March | 1133.7 | 269.5 | 74.3 | 1477.5 |
| Totals | 13832.6 | 3344.4 | 6229.8 | 23406.8 |



COMMUNITY EVENTS





COMMUNITY EVENTS

The Township puts on several annual and bi-annual events throughout the year. Coordination, communication and

planning amongst Township staff, contractors, volunteers and Township residents is the key to these events coming together successfully year after year.

Household Hazardous Waste Days



The Department of Public Works is responsible for the coordination and staging of the semi-annual drop off days for Township residents. The DPW staff works very closely with the Solid Waste contractor to provide this safe and effective event on the first Saturday of the month in May and October of each year. The participation for this event averages 1,000 cars bringing in household hazardous waste to be disposed of properly. During the events the Township sponsors a mercury thermometer exchange, offering residents to turn in a

mercury thermometer for a new digital one. The staff sets up signs for traffic flow and checks various forms of identification of residents participating in the events. The cost of each event averages \$65,000.

Electronic Recycling, Medication Disposal & Paper Shredding Event

The April 16, 2011 Electronic Recycling, Medication Disposal & Paper Shredding Event

was a big success. In total, we had 1037 vehicles that came through the drop-off line and our residents appeared to utilize both services equally. Approximately 20,000 pounds of paper was shredded and recycled and over 76,000 pounds of electronics were demanufactured and then recycled as well. In addition to the paper and electronics the event also took in over 820lbs of unwanted or expired medications.



Clean Sweep

The Department of Public Works is responsible for the coordination and staging of this annual event that has become very popular with Township residents. This event coincides with Earth Day in April and this year marks the fifth year of the program. Residents are encouraged to clean up areas throughout their subdivisions and entrances to the subdivisions that get littered with debris during the winter months. The Township along with the Solid Waste contractor provides residents with paper lawn leaf bags and large orange trash bags to collect debris and litter. This event is a volunteer event and offers local high school students with the opportunity to earn community service for their participation. The average of trash and debris that is collected during this event is 2.5 tons of trash and 6 tons of yard waste.