Charter Township of Bloomfield

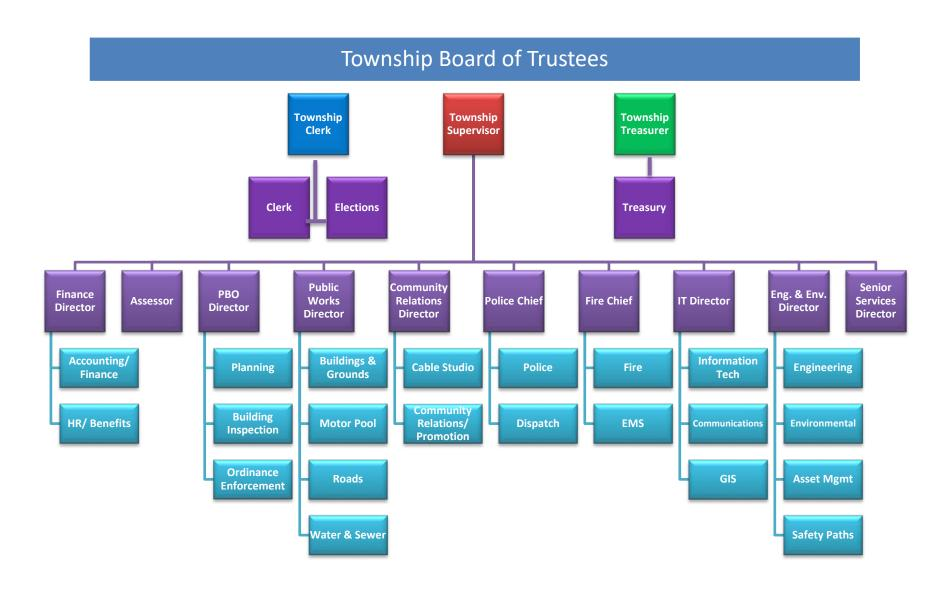
Budget

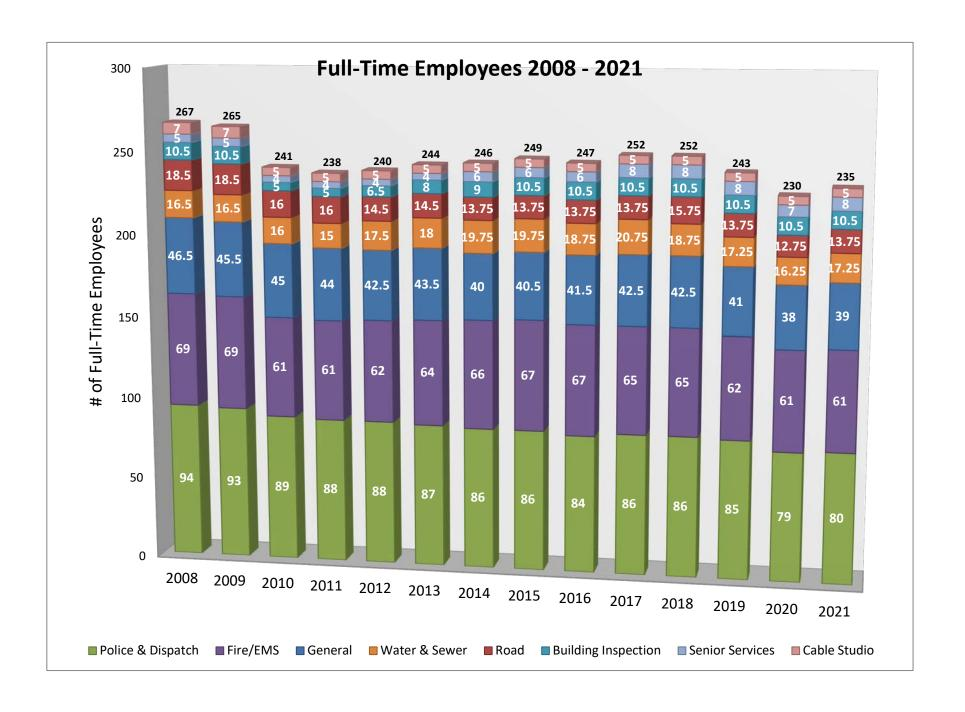
Fiscal Year Ending March 31, 2021



Table of Contents

		<u>Page</u>
Township Organization Chart		3
History of Full-Time Employees		4
Combined Personnel Costs of All Budgeted F	unds	5
Pension Contributions		6
Pension Funding Status		7
OPEB Contributions		8
OPEB Funding Status		9
Township Millages		10
Homestead Tax by School District		11
Average Residential Tax Bill - Township Milla	nges Only	12
History of State Equalized Value (SEV) and T		13
Assumptions		14
Interfund Transfers		15
Overview of Governmental Funds		16-17
Description of Classifications		18-19
Operating Funds		
General Fund		20-23
Road Fund		24-27
Public Safety Fund		28-31
Other Special Revenue Funds		
Senior Services Fund		32-35
Bloomfield Village Police Fund		36-37
Bloomfield Village Fire Fund		38-39
Lake Improvement Fund		40-41
Building Inspection Fund		42-43
Federal Forfeitures Fund		44-45
Drug Law Enforcement Fund		46-47
Safety Path Fund		48-49
Cable Studio Fund		50-51
Debt Service Funds		
Campus Construction Debt		52-53
Pension Obligation Bond Debt		54-55
Library Debt		56-57
Special Assessment Debt		58-59
Drain at Large		60
Appendix		
Line Item Budget		61-100

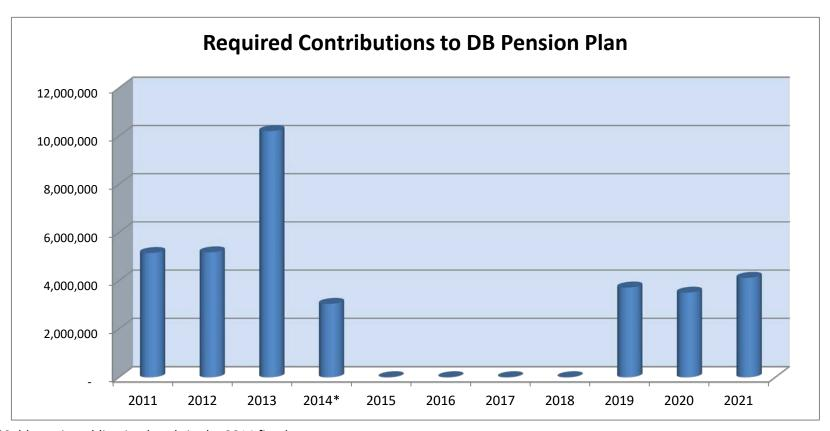




Combined Personnel Costs of All Budgeted Funds

	2019 Actual Amount	2020 Adopted Budget	2020 Estimated Amount	2021 Budget	Change 2020 to 2021
Expenditures					
SAL - Salaries & Wages	19,885,406.44	21,126,280	19,881,650	20,228,300	1.7%
FICA - FICA Taxes	1,512,637.01	1,611,660	1,518,390	1,542,240	1.6%
BEN-L&H - Benefits Life & Health Ins	4,988,988.49	5,379,400	5,040,600	5,188,930	2.9%
BEN-HRA TRANSFER - Benefits HRA Transfer	592,808.00	644,100	573,000	568,000	(0.9%)
BEN-DC PLAN - Benefits DC Plan	803,867.63	928,700	875,270	967,210	10.5%
BEN-DB PENS - Benefits DB Pension	3,375,233.68	3,375,230	3,180,378	3,738,242	17.5%
OTHER BEN - Other Benefits	298,467.43	340,960	289,150	290,750	0.6%
WORK COMP - Workers Comp	356,588.20	398,605	345,845	339,970	(1.7%)
Expenditure Totals	31,813,996.88	33,804,935	31,704,283	32,863,642	3.7%

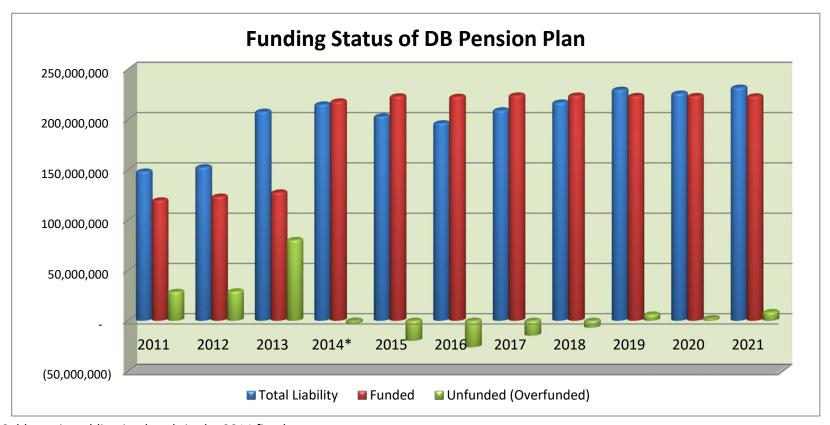
- The defined benefit pension plan was closed to all new hires effective in 2005. It was replaced with a 401a defined contribution plan.
- As of November 2019, there were 115 full-time active employees in the 401a defined contribution plan. This will continue to grow with each position turnover from retirements.
- This represents 50% of the current full-time population.
- The OPEB plan was closed to all new hires effective in 2011. It was replaced with a retirement health savings (RHS) plan.
- As of November 2019, there were 85 full-time active employees in the RHS plan. This will continue to grow with each position turnover from retirements.
- This represents 37% of the current full-time population.



^{*}Sold pension obligation bonds in the 2014 fiscal year

The Actuary made these changes:

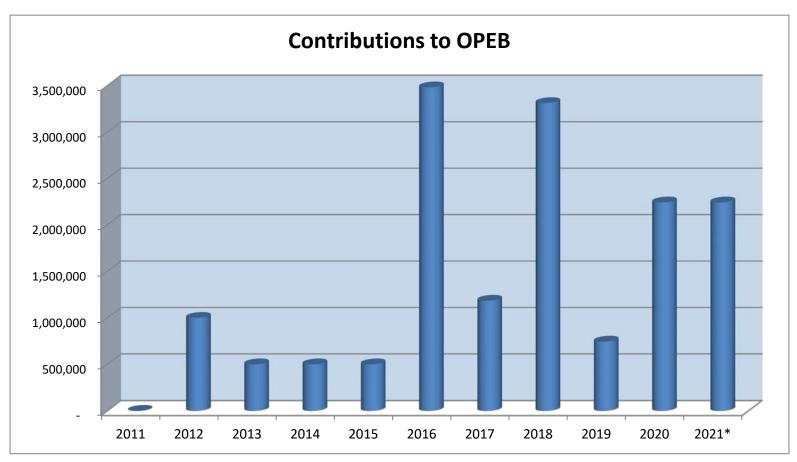
	0
2013	-Assumed investment return reduced from 7% to 5.25%
	-Changed the mortality table being used
2014	-Assumed investment return increased from 5.25% to 6.25%
2015	-Changed the mortality table being used
2016	-Changed the mortality table being used
	-Assumed investment return reduced from 6.25% to 6%
2019	-Assumed investment return reduced from 6% to 5.75%
2020	-Assumed investment return increased from 5.75% to 6%
	-Changed the mortality table being used



^{*}Sold pension obligation bonds in the 2014 fiscal year

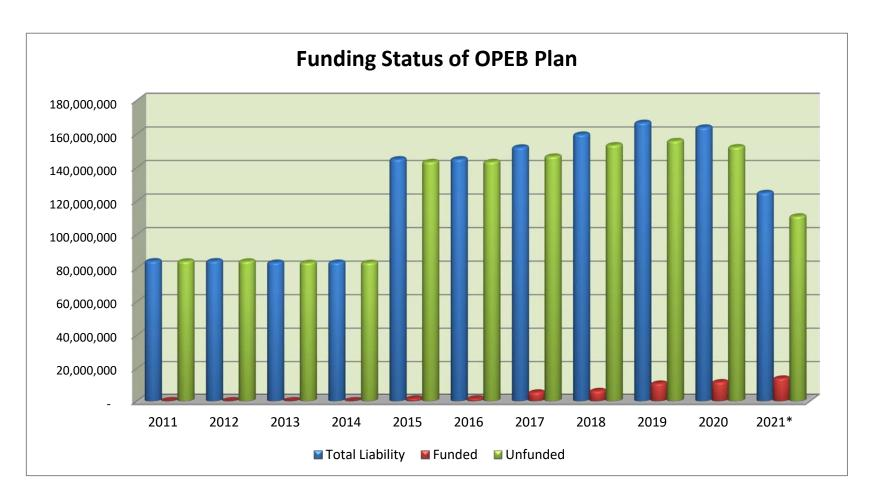
The Actuary made these changes:

	•
2013	-Assumed investment return reduced from 7% to 5.25%
	-Changed the mortality table being used
2014	-Assumed investment return increased from 5.25% to 6.25%
2015	-Changed the mortality table being used
2016	-Changed the mortality table being used
	-Assumed investment return reduced from 6.25% to 6%
2019	-Assumed investment return reduced from 6% to 5.75%
2020	-Assumed investment return increased from 5.75% to 6%
	-Changed the mortality table being used



All years do not include pay-as-you-go contributions

2016	-Catch up contributions from the Water & Sewer Fund
2018	-Catch up contributions from the Building Inspection Fund and Cable Studio Fund
2020	-Committing to a funding policy of \$2,000,000 annually beginning with 2020



The Actuary made these changes:

	O Company of the comp
2015	-Lowered the discount rate from 7.5% to 4% to reflect the pay-as-you-go funding policy
	-Increased the medical inflation rate from 5.8% to 6.9%
2017	-Lowered the medical inflation rate from 6.9% to 5.5%
2019	-Changed actuarial cost method required by GASB 75
2020	-Amortization method was changed to comply with State of Michigan requirements

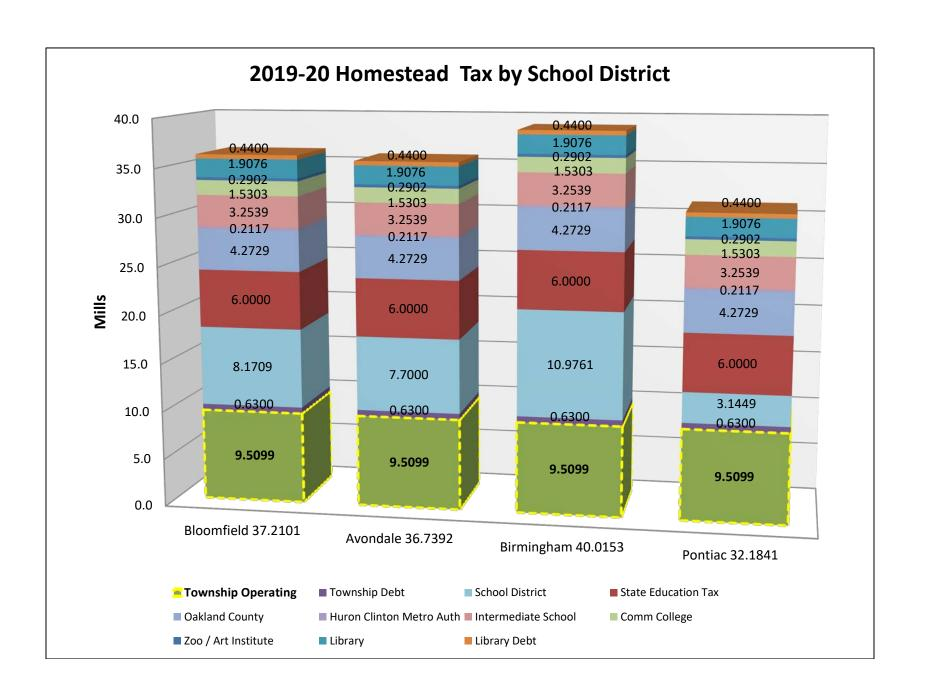
^{*2021} is based on the actuary projecting the effects of the Township committing to a funding policy of \$2,000,000 annually; showing an immediate 25% reduction to the total OPEB liability

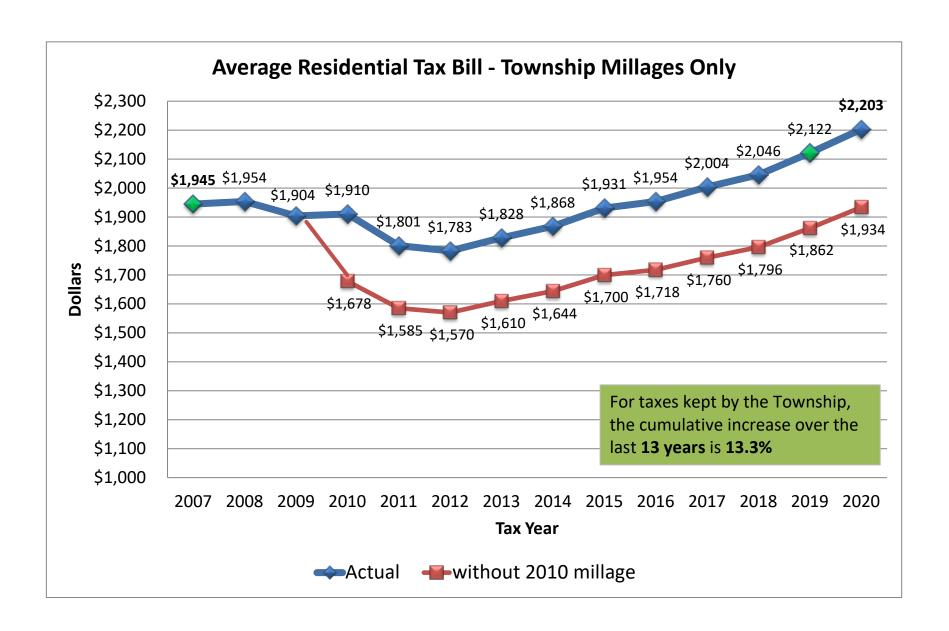
Estimated Township Millages 2020-21

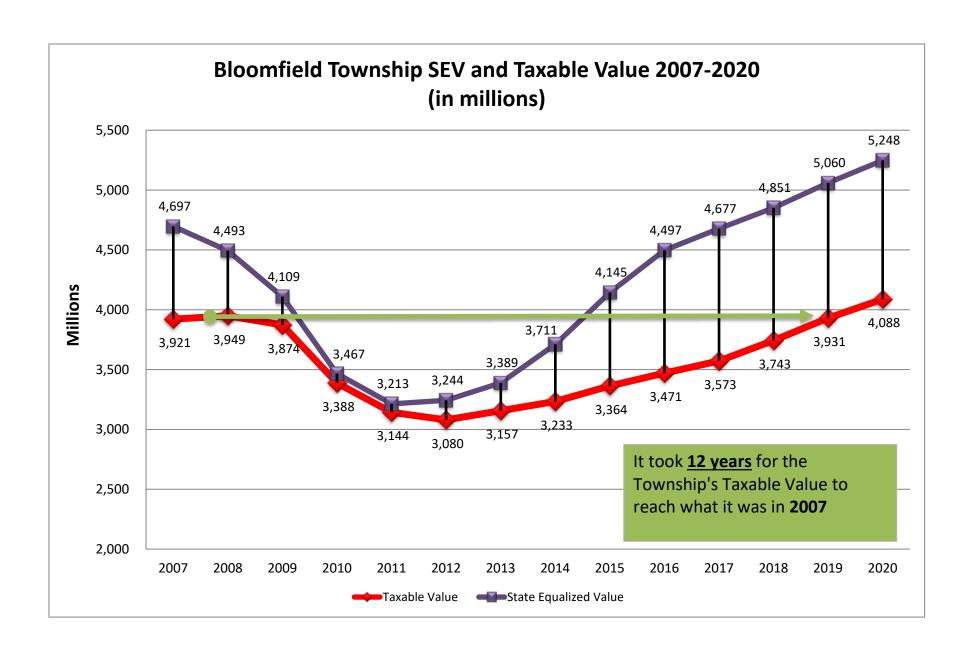
2020-21 4,088,000,000 TV

2020-21	4,000,000,000	I V						
				Last Possible	Current Rate		2020-21	
		<u>Years</u>	Expiration Date	Renewal Ballot	Max. Allowable	<u>Es</u>	t. Revenue	
Operation	ns:							
	General (allocated)	n/a	n/a	n/a	0.9442	\$	3,860,000	*
	General	10	2019	Aug. 2020	1.2341	\$	5,050,000	*
	Public Safety 1	10	2022	Nov. 2022	2.2719	\$	9,290,000	
	Safety Path	5	2023	Aug. 2023	0.4596	\$	1,880,000	
	Senior Services	10	2023	Aug. 2024	0.2316	\$	950,000	
	Public Safety 3	10	2023	Aug. 2024	1.0769	\$	4,400,000	
	Public Safety 4	10	2025	Aug. 2026	0.6588	\$	2,690,000	
	Public Safety 2	10	2026	Nov. 2026	1.9066	\$	7,790,000	
	Road	10	2026	Nov. 2026	0.6804	\$	2,780,000	
					9.4643	_		
Debt:								
	Library	n/a	n/a	n/a	0.4379	\$	1,790,000	
	Campus	n/a	n/a	n/a	0.5275	\$	2,160,000	
	Drain at Large	n/a	n/a	n/a	0.0995	\$	410,000	
					1.0649			

^{* 100%} of these two millages are being transferred to the Public Safety Fund to support Police, Dispatch, and Fire/EMS operations.







Assumptions

Revenues

- 2020 Taxable Value estimated at 4,088,000,000; a 4.5% increase, but Headlee rollbacks will cause a net revenue effect of 3.5%
- Assumes the 2010 general millage is renewed which generates approx \$5M; all of it goes toward funding Public Safety operations
- State revenue sharing estimated to increase slightly
- Decrease to investment earnings due to recent market volatility
- Pharmacy rebate revenue of \$390,000 from self-funding health plan
- General Fund receives approx. \$4.9M of transfers in from most of the other funds for services provided (central services)

Expenditures

- 2.5% increase to full-time wages; estimated value at \$500,000
- Defined benefit pension plan required contributions totaling \$3.9M per the actuarial report
- OPEB contributions totaling \$2M
- Most funds have a transfer out to the General Fund to pay for services provided to them (central services)
- Health Insurance is now self-funded; avoiding a projected 5% increase from medical/pharmacy cost trend plus fee avoidance
- Eliminated non-mandatory events such as the Open House
- Reduction of 17 full-time positions; that's 32 fewer positions than existed in 2008
- Reduced reception desk and phone coverage to 20 hours a week; utilizing an automated phone directory
- Road Fund reduced funds spent on paving contractors by \$650,000
- Road Fund reduced number of times that medians will be mowed saving \$75,000
- Public Safety Fund closed animal welfare/control operations
- Public Safety Fund reduced overtime hours
- Public Safety Fund closed Traffic Unit

Interfund Transfers

When reviewing the budgeted funds and their total expenditures, it is a necessity to fully understand the transfers in and out.

If one does not, the total expenditures will be substantially inflated by counting those funds as being spent twice in two different funds.

EXPENDIT	URES	REVENU	ES	NET
Operating Transfers:				
General Fund	(1,150,000)	Road Fund	1,150,000	_
General Fund	(10,600,000)	Public Safety Fund	10,600,000	_
	(11,750,000)	,,,,,,,,,,,,,,,,,,,,,,,,,,,,,,,,,,,,,,,	11,750,000	
Debt Service Transfers:	, , , ,		, ,	-
General Fund	(775,984)	Pension Debt Fund	775,984	-
Road Fund	(297,111)	Pension Debt Fund	297,111	-
Public Safety Fund	(3,997,019)	Pension Debt Fund	3,997,019	-
Senior Services Fund	(19,225)	Pension Debt Fund	19,225	-
Village Police Fund	(6,408)	Pension Debt Fund	6,408	-
Building Insp Fund	(118,262)	Pension Debt Fund	118,262	-
Safety Path Fund	(9,321)	Pension Debt Fund	9,321	-
Cable Studio Fund	(61,753)	Pension Debt Fund	61,753	-
Water & Sewer Fund	(325,075)	Pension Debt Fund	325,075	-
	(5,610,158)		5,610,158	
Central Service Transfers				-
Road Fund	(630,000)	General Fund	630,000	-
Public Safety Fund	(2,910,000)	General Fund	2,910,000	-
Senior Services Fund	(375,000)	General Fund	375,000	-
Village Police Fund	(40,000)	General Fund	40,000	-
Village Fire Fund	(15,000)	General Fund	15,000	-
Building Insp Fund	(250,000)	General Fund	250,000	-
Safety Path Fund	(45,000)	General Fund	45,000	-
Cable Studio Fund	(110,000)		110,000	-
Water & Sewer Fund	(520,000)	General Fund	520,000	-
	(4,895,000)		4,895,000	

Overview of Governmental Funds

General Fund

A major operating fund of the Township. It accounts for more departments than any other fund. Several major revenue sources flow through the general fund including property taxes, state revenue sharing, franchise fees, investment earnings, and the central service transfer from other funds. Activities or Departments included in this fund are Township Board, Supervisor, Accounting, Clerk, Audit Fees, Information Technology, Board of Review, Computer Services, Treasurer, Assessor, Elections, Building & Grounds, Attorney Fees, Motor Pool, Central Supplies, District Court, Ordinance, Planning, Zoning Board of Appeals, Capital Outlay, and Transfers Out

Road Fund

Is the third largest operating fund in size and scope of the three major governmental operating funds. Bloomfield Township is the only township in the state with its own road department. It has an agreement with Oakland County to allow the Township to maintain the residential streets which remain owned by the County. The Road Commission for Oakland County continues to maintain the major roads.

Public Safety Fund

Is the largest operating fund in terms of dollars and number of employees. It derives over 95% of its revenue from property taxes, and accounts for the costs associated with providing police services, fire/EMS services and dispatch services. The police department is located in Town Hall and there are 4 fire stations throughout the Township. In many communities public safety is a part of the General fund.

Senior Services Fund

Is a special revenue fund that has a dedicated millage and collects various charges and fees from users. The senior center opened in 2009 as an addition to the campus. There are many services offered including adult day service, home delivered meals, medical transportation, minor home repair, day trips, and a great variety of classes.

Village Police Fund and Village Fire Fund

Are special revenue funds that account for supplemental public safety activities in Bloomfield Village. Bloomfield Village is approximately a one square mile residential area comprising of nearly 1,000 homes. Residents in this area pay special assessments to have their own police and fire services, and this is in addition to the Township's public safety services that are provided to all residents.

Lake Improvement Fund

Is a special revenue fund that accounts for the activities of 8 lake boards- Island, Upper Long, Lower Long, Forest, Meadow, Wabeek, Orange, and Gilbert. Residents that live on or have direct access to these lakes pay assessments into this fund to cover the costs of maintaining the lakes.

Building Inspection Fund

Is a special revenue fund that collects fees for services provided such as plan review, permits and inspections.

Overview of Governmental Funds

Federal Forfeitures Fund

Is a special revenue fund used to account for how the police department spends drug forfeiture funds received from the FBI violent gang task force.

Drug Law Enforcement Fund

Is a special revenue fund used to account for how the police department spends drug forfeiture funds received from the State.

Safety Path Fund

Is a special revenue fund established in 1999 when voters approved a dedicated millage to fund the construction and maintenance of safety paths in the Township. The original paths were constructed to provide pedestrians, joggers and bikers with safe passage from local neighborhoods to schools, shopping areas and other local points of interest. To date there are over 76 miles of safety paths.

Cable Studio Fund

Is a special revenue fund that not only accounts for the cable production activities, but also handles community promotion and communication to the public. It provides Community Access programming for residents of Bloomfield Township and Bloomfield Hills. Under a contractual agreement with the Birmingham Area Cable Board (BACB), it provides Municipal Access and Government Access programming for Birmingham, Beverly Hills, Bingham Farms and Franklin.

Campus Construction Debt Fund

Established in 2007 to account for revenues and expenditures related to the sale of \$26,000,000 in bonds to pay for the constructions of a new maintenance facility, new central fire station, a new senior center and a major renovation to another fire station.

Pension Obligation Bond Debt Fund

Established in 2013 to account for revenues and expenditures related to the sale of \$80,780,000 in bonds to fund the defined benefit pension plan. This was allowed under State of Michigan Public Act 329 of 2012.

Library Debt Fund

Established in 2004 to account for the bonded debt taken on behalf of the Bloomfield Township Public Library (component unit) to pay for a major addition and renovation to their building of \$22,875,000.

Special Assessment Debt Fund

Established in 2014 to account for bond debt used to fund road special assessment districts (SADs). The fund collects special assessments from the residents in those districts to pay the debt that is due. There are currently 13 road SAD's in the Township.

Drain at Large Fund

Is used to account for the construction and maintenance of Chapter 20 drains.

Descriptions of Classifications

REVENUES

<u>CLASSIFICATION</u> <u>Includes items such as:</u>

PTAX - Property Taxes Property taxes through millages

INT&PEN - Interest & Penalties on Taxes Interest and penalties on tax collections

FG - Federal Grant Grants related to federal programs
SG - State Grant Grants related to state programs

SHARE - State Revenue Sharing State revenue sharing from sales tax, CVTRS program, local community stabilization

share

CHGS - Charges for Services Passports, motor pool services, Sylvan Lake assessing, labor repayments, street lighting,

EMS transport fees, program fees, SMART revenue, BACB contract, other services

LPF - Licenses, Permits, & Fees Franchise fees, ZBA, planning fees, liquor licenses, PEG fees, other fees

FF - Fines & Forfeitures Ordinance fines, federal forfeitures, state forfeitures

INT - Interest Investment earnings, change in investment values, interest on special assessments

RENT - Rent Court, wireless communications tower, buildings COURT - Court Share of the 48th District Court operation revenue

OTHER - Other Miscellaneous, rebates, reimbursements, sale of assets

REPAY - Road Repayments

Road Commission for Oakland County contract reimbursement

SA - Special Assessments Special assessments for roads, public safety, and lake improvement

TRSF - Transfers Central services allocation, interfund transfers, pension obligation bond transfers

Descriptions of Classifications

EXPENDITURES

Includes items such as: CLASSIFICATION

SAL - Salaries & Wages Salaries and wages

FICA - FICA Taxes Social Security and Medicare taxes paid by employer

BEN-L&H - Benefits Life & Health Ins. Active employee health insurance, life insurance, disability, retirement health savings

(RHS) plan

BEN-HRA TRANSFER - Benefits HRA Transfer Health Reimbursement Arrangement (HRA) funding for active employees

HEALTH REF - Health Insurance Refund Use of premium stabilization reserve (PSR) BEN-DC PLAN - Benefits DC Plan 401(a) defined contribution retirement plan

BEN-DB PENS - Benefits DB Pension Actuarially determined contribution to the defined benefit pension plan

OTHER BEN - Other Benefits Other fringe benefits, sick accruals WORK COMP - Workers Comp Workers compensation insurance policy

SUP - Supplies

Operating, office, repairs & maint, uniforms, Road materials, medical, other PS - Professional Services Audit, legal, medical, banking, advisor, communications, postage, printing and

publishing, engineering, computer services, training and conferences, other

RET BEN - Retiree Benefits Retiree health insurance, life insurance, HRA funding for retirees

INS - Insurance Property, liability, fiduciary, cyber, other

UTIL - Utilities Electric, gas, phone, cable, internet, water & sewer

CS - Contracted Services Independent contractors, vehicle repairs, other repair and maintenance, gypsy moth,

Road contractors, Senior Center programs, other

RENT - Lease & Rent Court, buildings

COURT - Court Share of the 48th District Court operation expense

OTHER - Other Expenses Miscellaneous, Tax write-offs, other

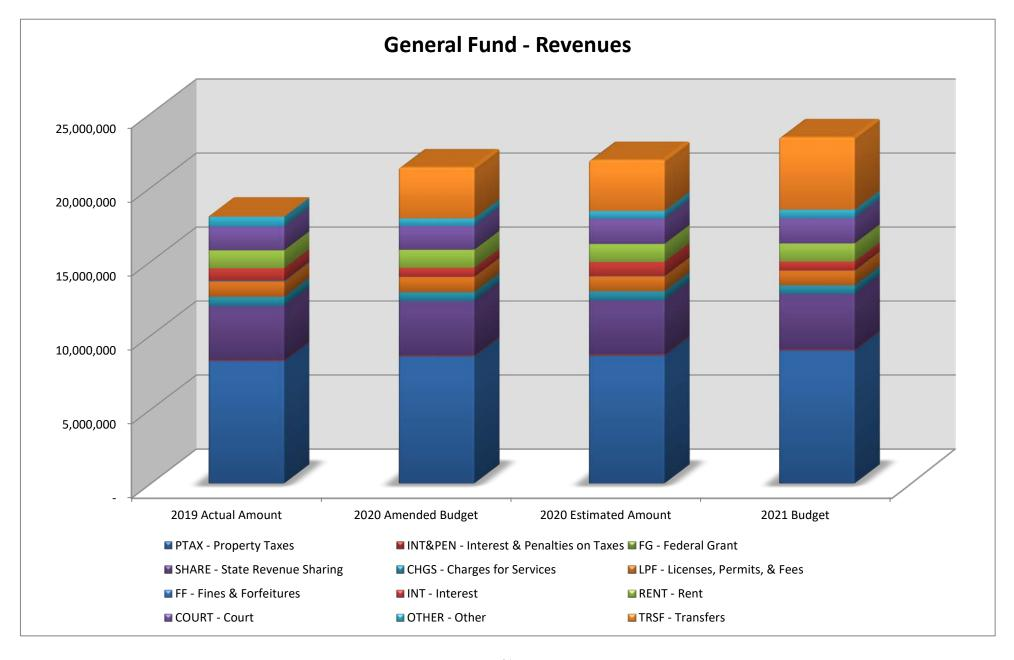
DEBT - Debt Principal & Interest Payments Principal, interest and paying agent fees

CAP - Capital Outlay Capital assets

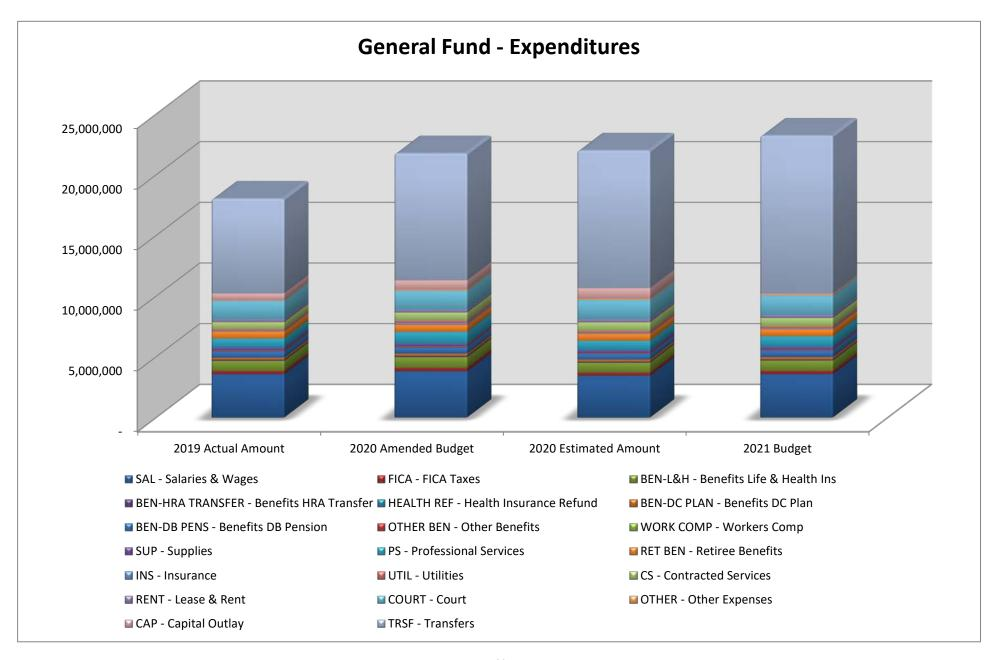
TRSF - Transfers Central services allocation, interfund transfers, pension obligation bond transfers, OPEB

contribution

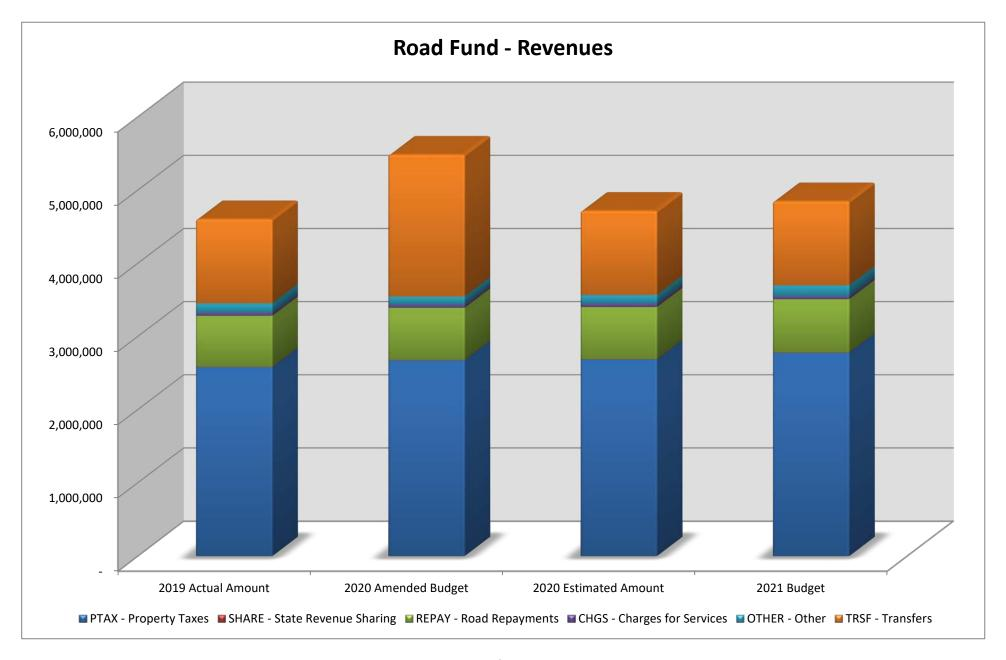
	2019 Actual	2020 Amended	2020 Estimated		Change 2020 to
	Amount	Budget	Amount	2021 Budget	2021
Fund: 101 General Fund					
Revenue					
PTAX - Property Taxes	8,265,284.19	8,567,000	8,621,000	8,985,000	4.2%
INT&PEN - Interest & Penalties on Taxes	72,418.80	50,000	70,000	70,000	0.0%
FG - Federal Grant	-	11,125	11,125	-	(100.0%)
SHARE - State Revenue Sharing	3,644,022.09	3,680,000	3,665,000	3,738,000	2.0%
CHGS - Charges for Services	621,201.91	610,100	612,525	585,000	(4.5%)
LPF - Licenses, Permits, & Fees	1,032,058.97	1,030,000	1,003,800	999,000	(0.5%)
FF - Fines & Forfeitures	61,660.51	12,500	24,000	11,000	(54.2%)
INT - Interest	831,026.52	600,000	950,000	600,000	(36.8%)
RENT - Rent	1,218,301.76	1,222,157	1,222,157	1,227,064	0.4%
COURT - Court	1,607,087.71	1,600,000	1,700,000	1,700,000	0.0%
OTHER - Other	666,464.54	525,000	528,500	580,000	9.7%
TRSF - Transfers	-	3,444,586	3,444,586	4,895,000	42.1%
Revenue Totals	18,019,527.00	21,352,468	21,852,693	23,390,064	7.0%



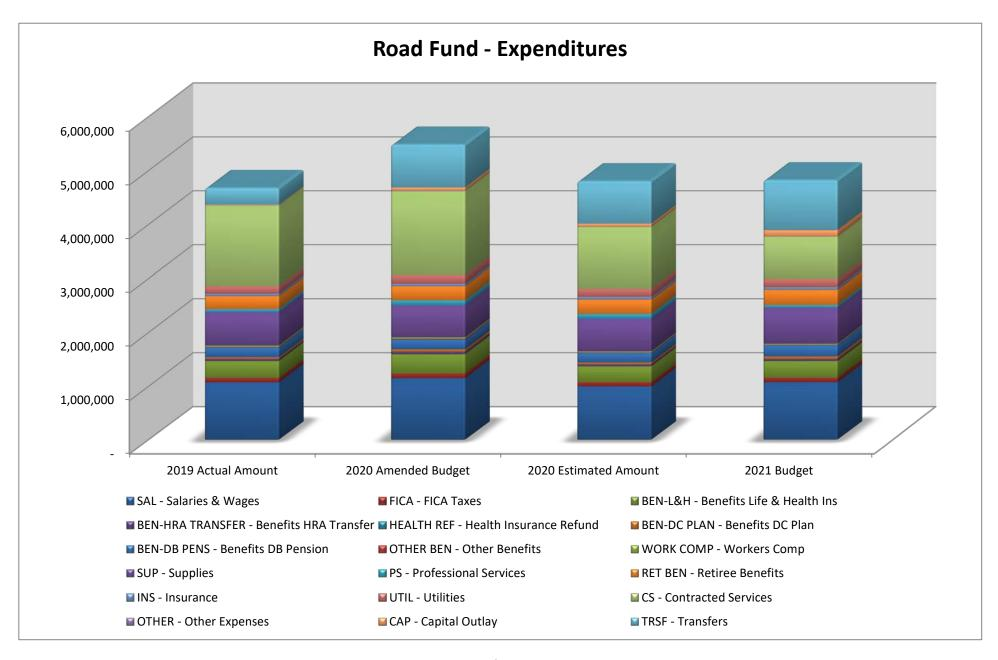
	2019 Actual Amount	2020 Amended Budget	2020 Estimated Amount	2021 Budget	Change 2020 to 2021
Expenditures	Amount	Baaget	Amount	2021 Budget	2021
SAL - Salaries & Wages	3,566,653.62	3,808,530	3,445,380	3,570,530	3.6%
FICA - FICA Taxes	268,735.92	287,840	260,740	268,880	3.1%
BEN-L&H - Benefits Life & Health Ins	825,420.48	873,630	801,750	847,010	5.6%
BEN-HRA TRANSFER - Benefits HRA Transfer	97,296.00	109,100	93,800	92,600	(1.3%)
HEALTH REF - Health Insurance Refund	(209,234.68)	-	(290,000)	-	(100.0%)
BEN-DC PLAN - Benefits DC Plan	161,732.88	175,860	163,890	185,090	12.9%
BEN-DB PENS - Benefits DB Pension	513,210.58	513,205	470,921	548,869	16.6%
OTHER BEN - Other Benefits	56,779.41	64,400	46,750	48,500	3.7%
WORK COMP - Workers Comp	21,090.66	23,695	18,215	19,440	6.7%
SUP - Supplies	230,870.53	214,500	226,000	222,500	(1.5%)
PS - Professional Services	755,491.21	984,750	787,450	885,200	12.4%
RET BEN - Retiree Benefits	571,392.23	575,400	563,400	569,600	1.1%
INS - Insurance	75,540.64	158,500	85,000	85,000	0.0%
UTIL - Utilities	136,274.60	210,000	170,000	170,000	0.0%
CS - Contracted Services	569,916.62	645,750	700,000	681,000	(2.7%)
RENT - Lease & Rent	238,807.36	244,200	244,000	244,000	0.0%
COURT - Court	1,506,164.66	1,550,000	1,600,000	1,600,000	0.0%
OTHER - Other Expenses	55,487.37	87,250	91,000	89,000	(2.2%)
CAP - Capital Outlay	565,426.27	771,000	887,000	70,000	(92.1%)
TRSF - Transfers	7,807,033.51	10,463,497	11,339,630	13,025,986	14.9%
Revenue Totals:	18,019,527.00	21,352,468	21,852,693	23,390,064	7.00/
					7.0%
Expenditure Totals	17,814,089.87	21,761,107	21,704,926	23,223,205	7.0%
Fund Total: General Fund	205,437.13	(408,639)	147,767	166,859	
Fund Balance	14,107,404	13,817,663	14,255,171	14,422,030	



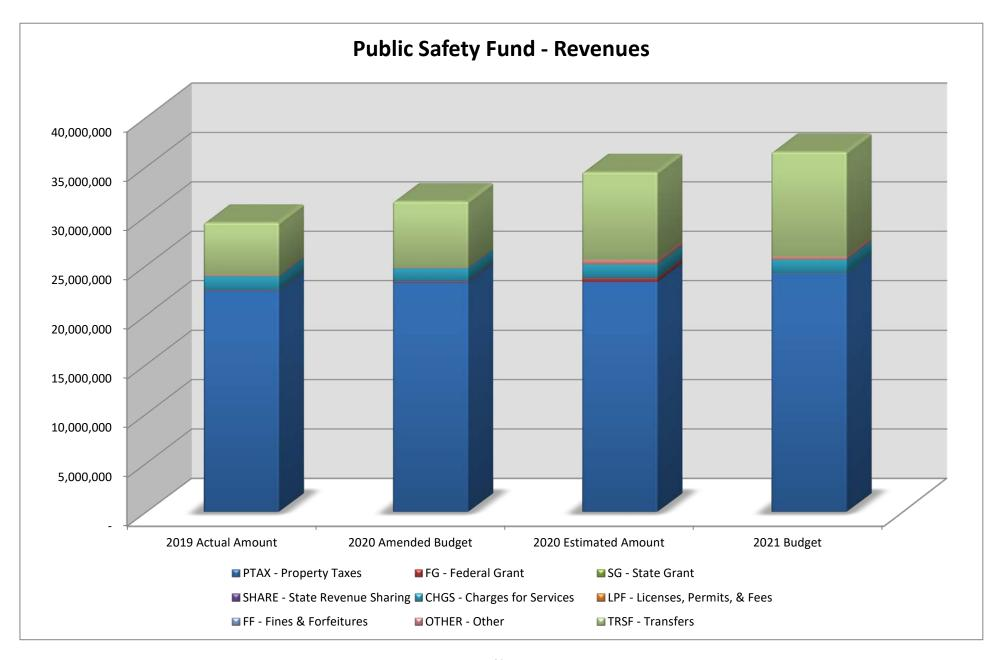
	2019 Actual	2020 Amended	2020 Estimated		Change 2020 to
	Amount	Budget	Amount	2021 Budget	2021
Fund: 204 Road Fund					
Revenue					
PTAX - Property Taxes	2,579,464.44	2,674,000	2,685,000	2,778,000	3.5%
SHARE - State Revenue Sharing	4,903.80	5,000	5,000	5,000	0.0%
REPAY - Road Repayments	698,653.69	712,627	712,627	726,879	2.0%
CHGS - Charges for Services	42,074.56	45,000	45,000	42,000	(6.7%)
OTHER - Other	127,744.12	109,000	119,500	146,000	22.2%
TRSF - Transfers	1,150,000.00	1,938,945	1,150,000	1,150,000	0.0%
Revenue Totals	4,602,840.61	5,484,572	4,717,127	4,847,879	2.8%



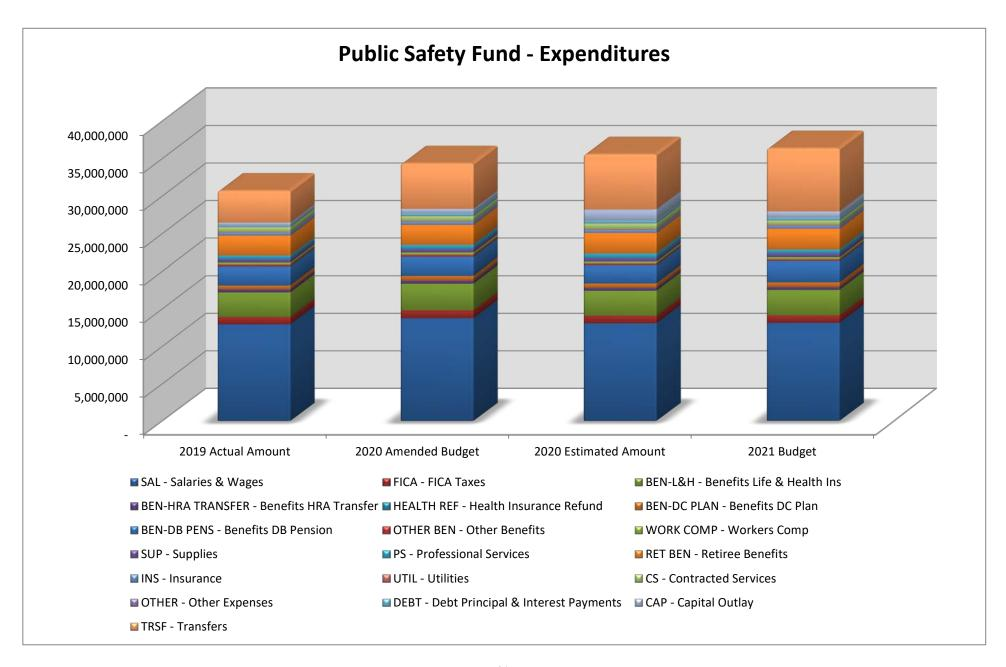
	2019 Actual	2020 Amended	2020 Estimated		Change 2020 to
	Amount	Budget	Amount	2021 Budget	2021
Expenditures					_
SAL - Salaries & Wages	1,073,687.26	1,151,380	1,000,000	1,076,600	7.7%
FICA - FICA Taxes	81,874.60	88,070	77,000	82,370	7.0%
BEN-L&H - Benefits Life & Health Ins	315,278.56	357,540	295,500	311,840	5.5%
BEN-HRA TRANSFER - Benefits HRA Transfer	40,360.00	46,000	36,000	39,000	8.3%
HEALTH REF - Health Insurance Refund	(90,796.98)	(9,000)	(126,000)	-	(100.0%)
BEN-DC PLAN - Benefits DC Plan	30,072.08	44,190	35,500	45,330	27.7%
BEN-DB PENS - Benefits DB Pension	183,710.95	183,711	178,129	210,152	18.0%
OTHER BEN - Other Benefits	9,042.11	15,000	7,500	7,500	0.0%
WORK COMP - Workers Comp	22,734.09	24,530	20,000	18,570	(7.2%)
SUP - Supplies	619,682.96	592,000	604,000	667,000	10.4%
PS - Professional Services	56,541.83	93,000	91,000	51,000	(44.0%)
RET BEN - Retiree Benefits	242,302.60	264,000	266,000	282,000	6.0%
INS - Insurance	43,886.83	45,000	50,000	50,000	0.0%
UTIL - Utilities	140,386.84	160,000	150,000	150,000	0.0%
CS - Contracted Services	1,493,333.49	1,553,000	1,143,000	782,000	(31.6%)
OTHER - Other Expenses	6,198.34	11,000	6,500	8,500	30.8%
CAP - Capital Outlay	9,993.01	59,000	55,500	113,000	103.6%
TRSF - Transfers	307,148.81	795,673	787,629	927,111	17.7%
Revenue Totals:	4,602,840.61	5,484,572	4,717,127	4,847,879	2.8%
Expenditure Totals	4,585,437.38	5,474,094	4,677,258	4,821,973	3.1%
Fund Total: Road Fund	17,403.23	10,478	39,869	25,906	2,2,0
Fund Balanc	e 2,576,670	2,716,537	2,616,539	2,642,445	



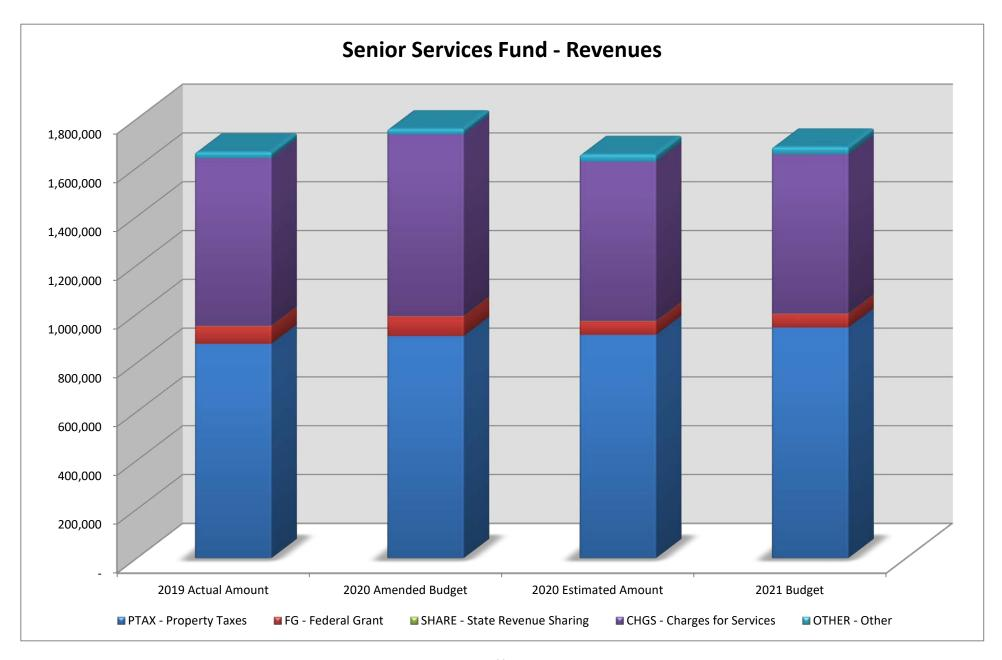
	2019 Actual	2020 Amended	2020 Estimated		Change 2020 to
	Amount	Budget	Amount	2021 Budget	2021
Fund: 205 Public Safety					
Revenue					
PTAX - Property Taxes	22,420,564.23	23,275,000	23,350,000	24,165,000	3.5%
FG - Federal Grant	28,180.69	75,000	326,000	-	(100.0%)
SG - State Grant	24,450.07	26,000	26,000	26,000	0.0%
SHARE - State Revenue Sharing	42,620.07	40,000	40,000	40,000	0.0%
CHGS - Charges for Services	1,382,510.17	1,308,000	1,358,000	1,348,000	(0.7%)
LPF - Licenses, Permits, & Fees	18,586.15	17,000	19,000	18,000	(5.3%)
FF - Fines & Forfeitures	688.36	-	-	-	n/a
OTHER - Other	114,476.55	75,000	433,452	305,000	(29.6%)
TRSF - Transfers	5,300,000.00	6,668,689	8,900,000	10,600,000	19.1%
Revenue Totals	29,332,076.29	31,484,689	34,452,452	36,502,000	5.9%



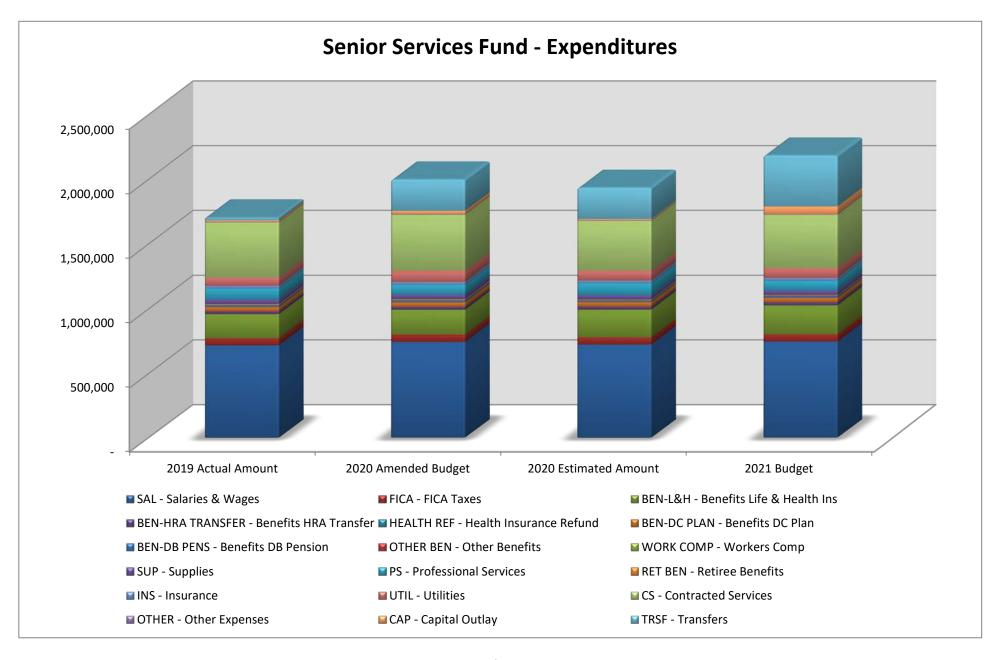
	2019 Actual Amount	2020 Amended Budget	2020 Estimated Amount	2021 Budget	Change 2020 to 2021
Expenditures					
SAL - Salaries & Wages	12,948,844.60	13,769,420	13,095,000	13,150,890	0.4%
FICA - FICA Taxes	988,759.11	1,052,440	1,001,500	1,005,090	0.4%
BEN-L&H - Benefits Life & Health Ins	3,283,908.39	3,553,070	3,344,000	3,396,410	1.6%
BEN-HRA TRANSFER - Benefits HRA Transfer	390,472.00	420,000	380,000	373,200	(1.8%)
HEALTH REF - Health Insurance Refund	(929,875.82)	(80,000)	(1,381,500)	-	(100.0%)
BEN-DC PLAN - Benefits DC Plan	512,578.93	604,340	574,000	623,730	8.7%
BEN-DB PENS - Benefits DB Pension	2,542,202.44	2,542,203	2,402,640	2,827,169	17.7%
OTHER BEN - Other Benefits	205,468.08	236,000	212,000	212,000	0.0%
WORK COMP - Workers Comp	288,506.97	324,610	282,600	280,290	(0.8%)
SUP - Supplies	435,665.74	434,500	446,500	472,500	5.8%
PS - Professional Services	494,800.51	570,000	615,500	531,250	(13.7%)
RET BEN - Retiree Benefits	2,657,392.60	2,660,700	2,746,000	2,785,800	1.4%
INS - Insurance	405,199.78	430,000	411,000	411,000	0.0%
UTIL - Utilities	75,780.44	87,000	115,000	115,000	0.0%
CS - Contracted Services	641,486.11	649,000	736,500	581,000	(21.1%)
OTHER - Other Expenses	82,014.77	67,500	57,500	75,000	30.4%
DEBT - Debt Principal & Interest Payments	125,133.11	295,729	295,729	295,729	0.0%
CAP - Capital Outlay	385,871.66	600,500	1,504,500	831,000	(44.8%)
TRSF - Transfers	4,250,342.62	6,063,217	7,347,391	8,407,020	14.4%
Revenue Totals:	29,332,076.29	31,484,689	34,452,452	36,502,000	5.9%
Expenditure Totals	29,784,552.04	34,280,229	34,185,860	36,374,078	6.4%
Fund Total: Public Safety	(452,475.75)	(2,795,540)	266,592	127,922	
Fund Balance	13,316,913	9,657,029	13,583,505	13,711,427	



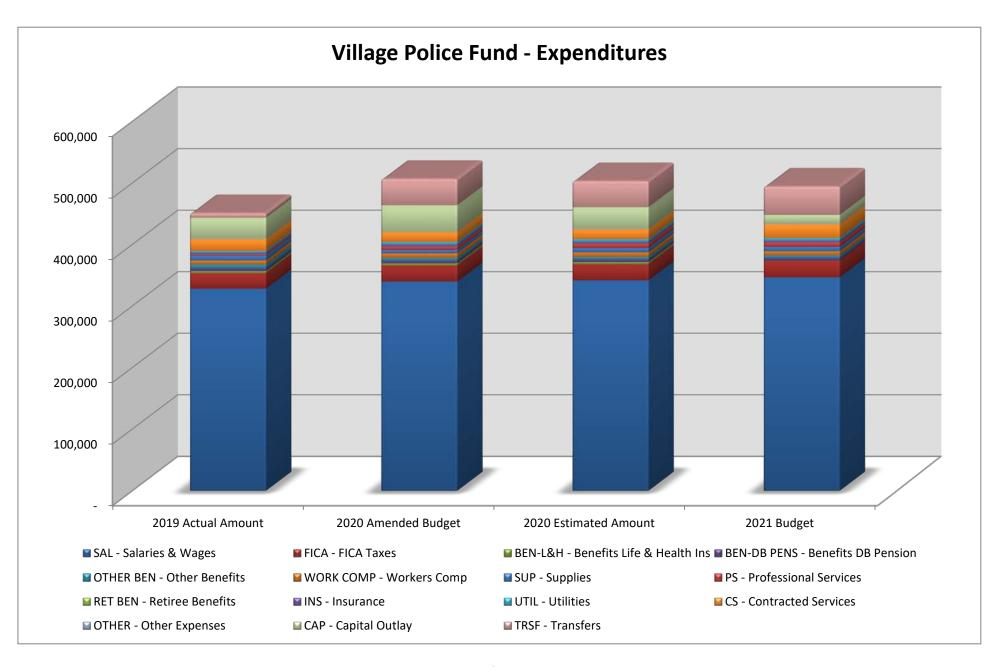
	2019 Actual Amount	2020 Amended	d 2020 Estimated		Change 2020 to	
		Budget	Amount	nt 2021 Budget	2021	
Fund: 208 Senior Services						
Revenue						
PTAX - Property Taxes	877,974.93	910,000	915,000	945,000	3.3%	
FG - Federal Grant	72,269.76	80,000	55,000	55,000	0.0%	
SHARE - State Revenue Sharing	1,669.11	1,500	1,500	1,500	0.0%	
CHGS - Charges for Services	687,196.47	745,000	653,000	653,000	0.0%	
OTHER - Other	25,308.80	23,000	30,000	30,500	1.7%	
Revenue Totals	1,664,419.07	1,759,500	1,654,500	1,685,000	1.8%	



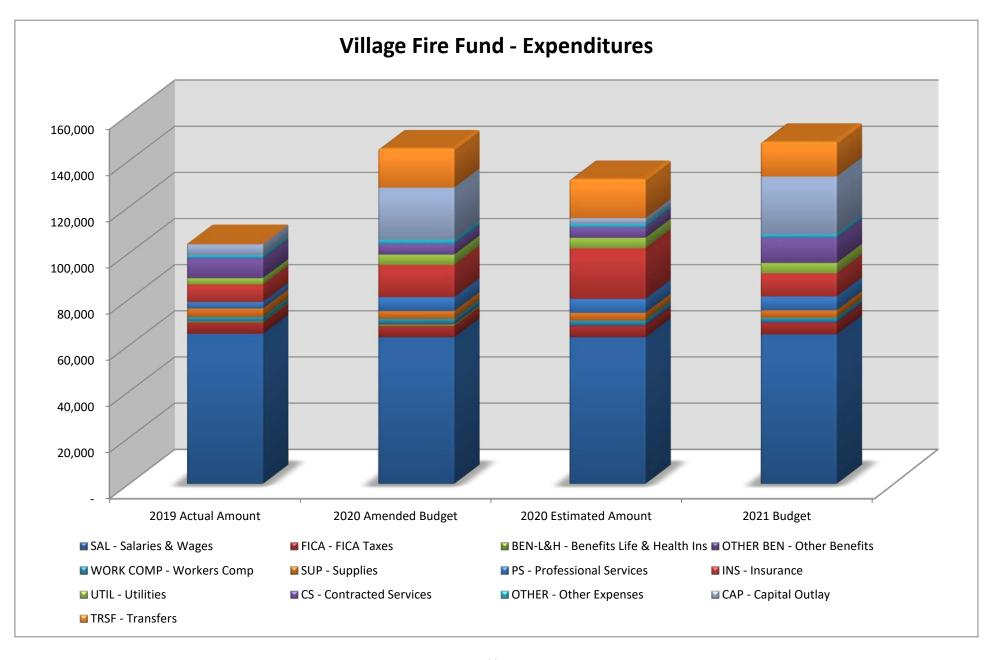
	2019 Actual	2020 Amended	2020 Estimated		Change 2020 to
	Amount	Budget	Amount	2021 Budget	2021
Expenditures					
SAL - Salaries & Wages	718,584.75	744,710	725,000	747,130	3.1%
FICA - FICA Taxes	54,275.85	56,950	55,500	57,160	3.0%
BEN-L&H - Benefits Life & Health Ins	187,301.60	192,470	214,500	223,930	4.4%
BEN-HRA TRANSFER - Benefits HRA Transfer	21,888.00	22,500	23,500	23,500	0.0%
HEALTH REF - Health Insurance Refund	(27,618.54)	-	(48,000)	-	(100.0%)
BEN-DC PLAN - Benefits DC Plan	32,623.82	33,970	33,300	34,260	2.9%
BEN-DB PENS - Benefits DB Pension	12,272.18	12,272	11,571	13,598	17.5%
OTHER BEN - Other Benefits	3,713.48	5,000	3,750	3,750	0.0%
WORK COMP - Workers Comp	6,616.77	7,000	6,000	5,050	(15.8%)
SUP - Supplies	35,054.67	36,000	34,000	34,000	0.0%
PS - Professional Services	86,478.84	76,000	92,000	76,500	(16.8%)
RET BEN - Retiree Benefits	158.40	175	175	175	0.0%
INS - Insurance	18,921.12	20,000	20,000	20,000	0.0%
UTIL - Utilities	65,044.34	86,000	75,000	75,000	0.0%
CS - Contracted Services	423,456.85	433,500	385,000	412,000	7.0%
OTHER - Other Expenses	3,634.43	5,000	4,500	4,500	0.0%
CAP - Capital Outlay	13,230.63	25,000	10,000	60,000	500.0%
TRSF - Transfers	20,518.03	242,462	241,375	394,225	63.3%
Revenue Totals:	1,664,419.07	1,759,500	1,654,500	1,685,000	1.8%
Expenditure Totals	1,676,155.22	1,999,009	1,887,171	2,184,778	15.8%
Fund Total: Senior Services	(11,736.15)	(239,509)	(232,671)	(499,778)	2.2
Fund Balanc	e 2,581,989	2,373,780	2,349,318	1,849,540	



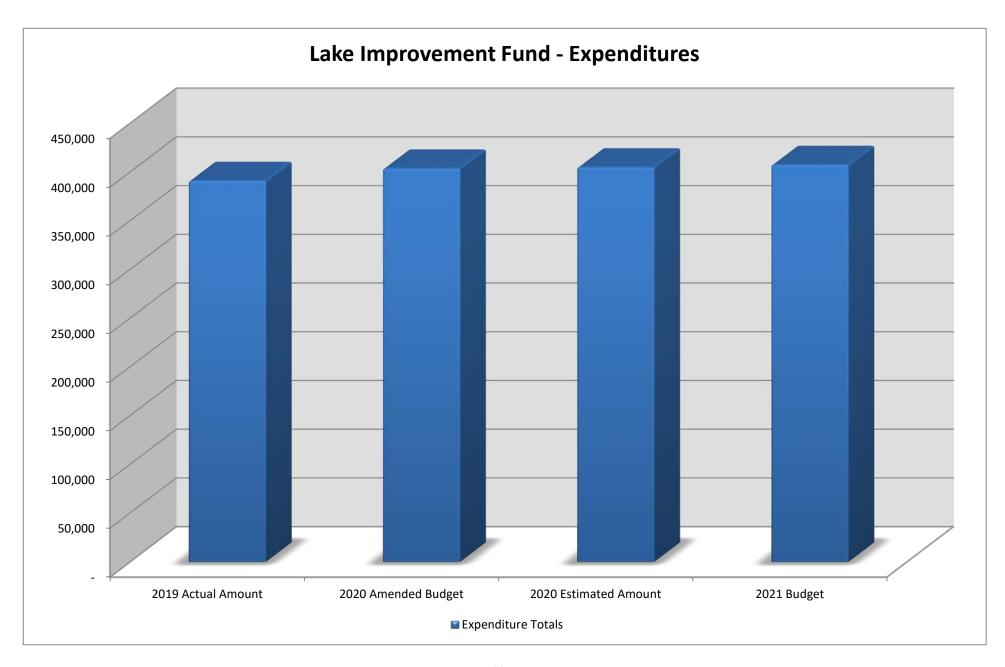
	2019 Actual	2020 Amended	2020 Estimated		Change 2020 to
	Amount	Budget	Amount	2021 Budget	2021
Fund: 217 Village Police		Amended			
Revenue					
PTAX - Property Taxes	429,651.15	475,000	475,000	498,000	4.8%
OTHER - Other	-	-	-	-	n/a
Revenue Totals	429,651.15	475,000	475,000	498,000	4.8%
Expenditures					
SAL - Salaries & Wages	328,457.04	340,000	342,000	347,000	1.5%
FICA - FICA Taxes	25,126.96	26,010	26,150	26,540	1.5%
BEN-L&H - Benefits Life & Health Ins	3,474.42	3,600	3,600	3,500	(2.8%)
BEN-DB PENS - Benefits DB Pension	4,462.61	4,463	4,208	4,533	7.7%
OTHER BEN - Other Benefits	5,953.73	4,300	4,000	4,000	0.0%
WORK COMP - Workers Comp	6,785.63	7,510	7,510	6,940	(7.6%)
SUP - Supplies	7,666.54	5,500	7,000	7,000	0.0%
PS - Professional Services	1,909.78	5,000	6,500	6,500	0.0%
RET BEN - Retiree Benefits	356.40	400	400	400	0.0%
INS - Insurance	2,769.00	3,500	3,500	3,500	0.0%
UTIL - Utilities	2,698.73	4,000	4,000	4,000	0.0%
CS - Contracted Services	19,450.75	16,000	16,000	22,500	40.6%
OTHER - Other Expenses	947.03	100	1,000	1,000	0.0%
CAP - Capital Outlay	33,741.53	43,690	35,000	14,000	(60.0%)
TRSF - Transfers	7,461.10	42,831	42,436	46,408	9.4%
Revenue Totals:	429,651.15	475,000	475,000	498,000	4.8%
Expenditure Totals	451,261.25	506,904	503,304	497,821	
•	(21,610.10)	(31,904)	(28,304)	179	(1.1%)
Fund Total: Village Police	(21,010.10)	(31,904)	(20,304)	179	
Fund Balanc	e 555,885	554,607	527,581	527,760	



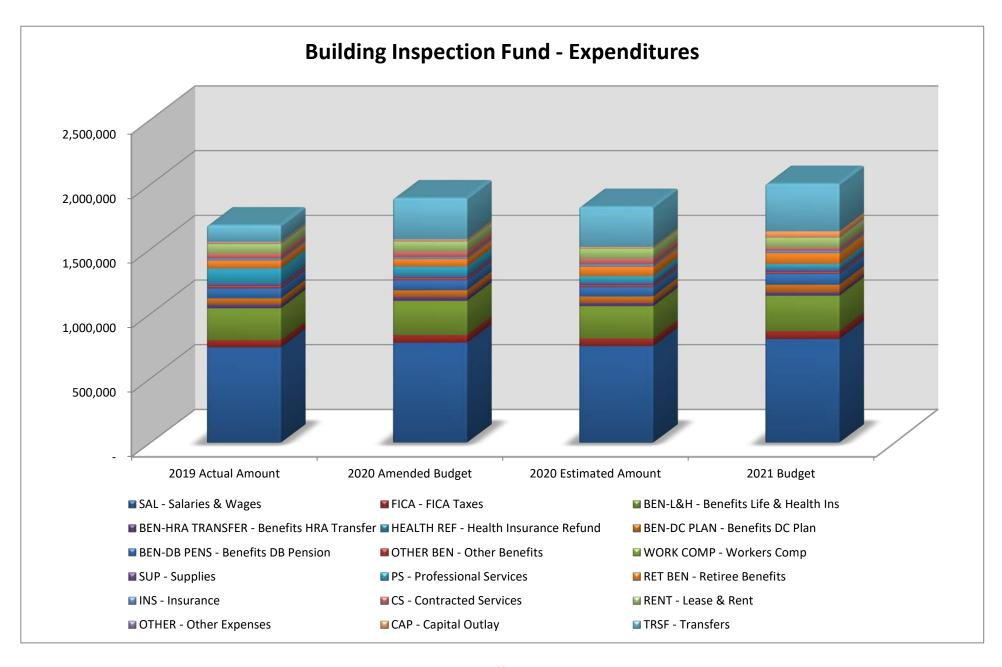
	2019 Actual	2020 Amended	2020 Estimated	0004 D. I. 4	Change 2020 to
	Amount	Budget	Amount	2021 Budget	2021
Fund: 218 Village Fire					
Revenue					
PTAX - Property Taxes	122,068.87	146,000	146,000	150,000	2.7%
OTHER - Other		-	-	-	n/a
Revenue Totals	122,068.87	146,000	146,000	150,000	2.7%
Expenditures					
SAL - Salaries & Wages	64,989.15	63,470	63,470	64,740	2.0%
FICA - FICA Taxes	4,971.66	4,860	4,860	4,950	1.9%
BEN-L&H - Benefits Life & Health Ins	342.54	720	-	-	n/a
OTHER BEN - Other Benefits	29.15	560	500	500	0.0%
WORK COMP - Workers Comp	1,915.00	1,880	1,880	1,740	(7.4%)
SUP - Supplies	3,739.88	3,350	3,375	3,250	(3.7%)
PS - Professional Services	2,775.68	6,000	6,000	6,000	0.0%
INS - Insurance	7,630.00	14,000	22,000	10,000	(54.5%)
UTIL - Utilities	2,698.86	4,500	4,500	4,500	0.0%
CS - Contracted Services	8,709.78	4,500	4,500	11,000	144.4%
OTHER - Other Expenses	1,293.03	2,000	1,500	1,500	0.0%
CAP - Capital Outlay	4,710.05	22,500	2,500	25,000	900.0%
TRSF - Transfers		16,957	16,957	15,000	(11.5%)
Revenue Totals:	122,068.87	146,000	146,000	150,000	2.7%
Expenditure Totals	103,804.78	145,297	132,042	148,180	12.2%
Fund Total: Village Fire	18,264.09	703	13,958	1,820	
Fund Balance	e 311,214	308,653	325,172	326,992	



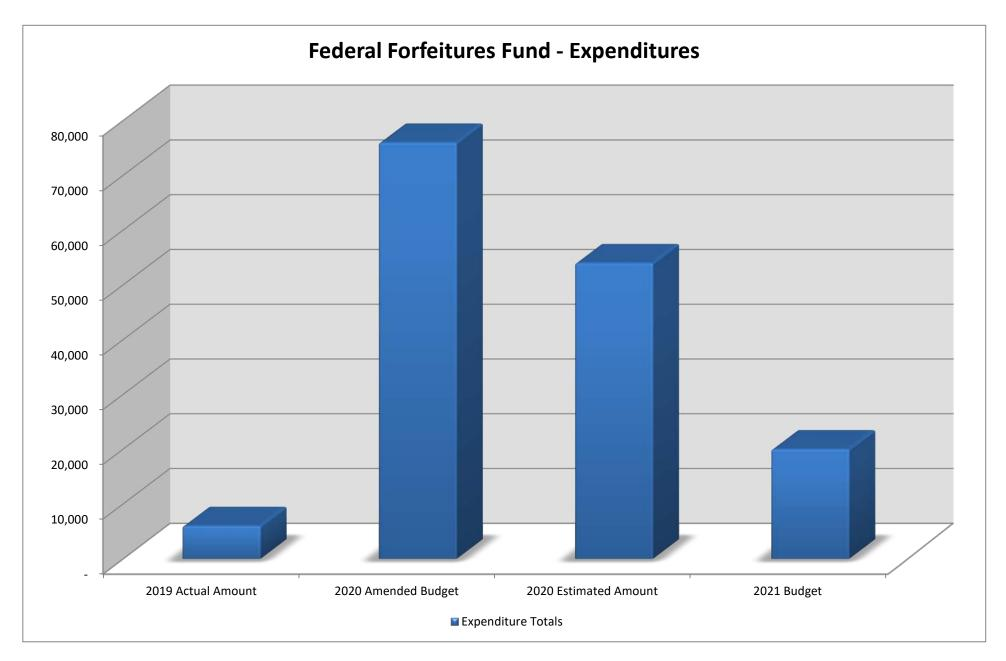
		2019 Actual Amount	2020 Amended Budget	2020 Estimated Amount	2021 Budget	Change 2020 to 2021
Fund: 220 Lake Improvement		Amount	Buuget	Amount	2021 Budget	2021
Revenue						
SA - Special Assessments		379,453.88	382,566	373,509	377,459	1.1%
INT - Interest		641.20	-	550	-	(100.0%)
OTHER - Other		299.00	1,500	3,000	3,000	0.0%
Revenue Totals	_	380,394.08	384,066	377,059	380,459	0.9%
Expenditures						
CS - Contracted Services	<u>-</u>	391,176.21	403,802	405,082	407,591	0.6%
Revenue Totals:		380,394.08	384,066	377,059	380,459	0.9%
Expenditure Totals		391,176.21	403,802	405,082	407,591	0.6%
Fund Total: Lake Improvement	-	(10,782.13)	(19,736)	(28,023)	(27,132)	
	Fund Balance	151,060	127,637	123,037	95,905	



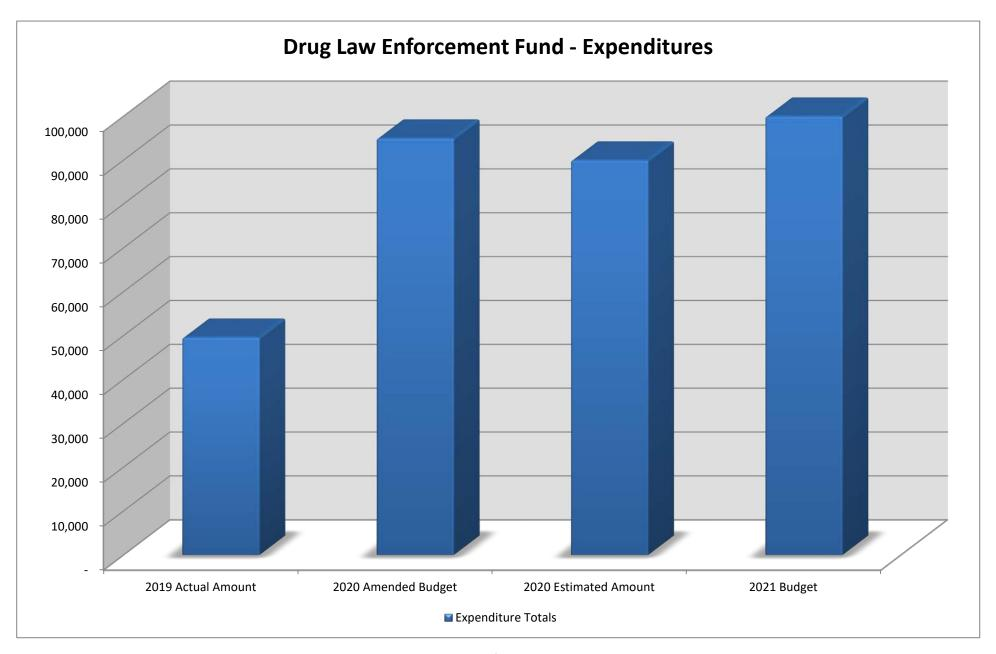
	2019 Actual	2020 Amended	2020 Estimated		Change 2020 to
	Amount	Budget	Amount	2021 Budget	2021
Fund: 249 Building Inspection					
Revenue					
CHGS - Charges for Services	1,749,038.12	1,747,500	1,687,000	1,682,500	(0.3%)
OTHER - Other	-	-	-	10,000	#DIV/0!
Revenue Totals	1,749,038.12	1,747,500	1,687,000	1,692,500	0.3%
Expenditures					
SAL - Salaries & Wages	740,234.63	776,420	750,000	804,430	7.3%
FICA - FICA Taxes	55,319.18	59,350	57,400	61,530	7.2%
BEN-L&H - Benefits Life & Health Ins	247,074.10	264,050	251,500	273,970	8.9%
BEN-HRA TRANSFER - Benefits HRA Transfer	28,064.00	30,500	25,000	25,000	0.0%
HEALTH REF - Health Insurance Refund	(47,864.70)	-	(72,000)	-	(100.0%)
BEN-DC PLAN - Benefits DC Plan	48,618.84	51,550	50,000	59,640	19.3%
BEN-DB PENS - Benefits DB Pension	76,980.09	76,980	71,883	83,649	16.4%
OTHER BEN - Other Benefits	14,035.47	11,000	10,250	10,250	0.0%
WORK COMP - Workers Comp	3,050.72	3,230	3,000	3,060	2.0%
SUP - Supplies	20,656.03	20,500	20,500	20,500	0.0%
PS - Professional Services	116,102.08	70,500	50,500	42,500	(15.8%)
RET BEN - Retiree Benefits	61,179.04	58,000	73,750	85,000	15.3%
INS - Insurance	15,841.09	15,000	18,000	18,000	0.0%
CS - Contracted Services	38,774.31	47,000	46,000	26,000	(43.5%)
RENT - Lease & Rent	75,000.00	75,000	75,000	75,000	0.0%
OTHER - Other Expenses	6,256.06	4,000	2,000	2,000	0.0%
CAP - Capital Outlay	8,862.16	11,500	11,500	46,500	304.3%
TRSF - Transfers	128,704.06	319,238	311,242	368,262	18.3%
Revenue Totals:	1,749,038.12	1,747,500	1,687,000	1,692,500	0.3%
Expenditure Totals	1,636,887.16	1,893,818	1,755,525	2,005,291	14.2%
Fund Total: Building Inspection	112,150.96	(146,318)	(68,525)	(312,791)	
Fund Balanc	e 1,419,591	1,269,890	1,351,066	1,038,275	



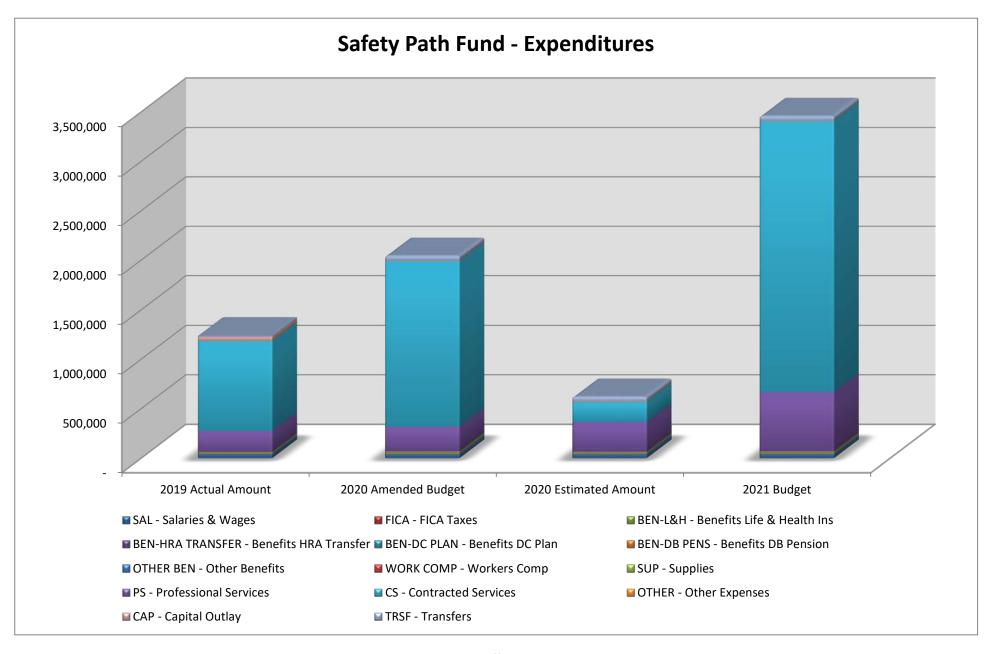
		2019 Actual Amount	2020 Amended Budget	2020 Estimated Amount	2021 Budget	Change 2020 to 2021
Fund: 262 Federal Forfeitures		anount	Daaget	Amount	2021 Baaget	2021
Revenue						
FG - Federal Grant		155,282.23	30,000	-	-	n/a
Revenue Totals	_	155,282.23	30,000	-	-	n/a
Expenditures						
SUP - Supplies		-	-	-	-	n/a
PS - Professional Services		6,000.00	16,000	-	10,000	#DIV/0!
CS - Contracted Services		-	-	-	-	n/a
OTHER - Other Expenses		-	-	-	-	n/a
CAP - Capital Outlay	_	-	60,000	54,000	10,000	(81.5%)
Revenue Totals:		155,282.23	30,000	-	-	n/a
Expenditure Totals		6,000.00	76,000	54,000	20,000	(63.0%)
Fund Total: Federal Forfeitures	_	149,282.23	(46,000)	(54,000)	(20,000)	, ,
	Fund Balance	149,282	73,000	95,282	75,282	



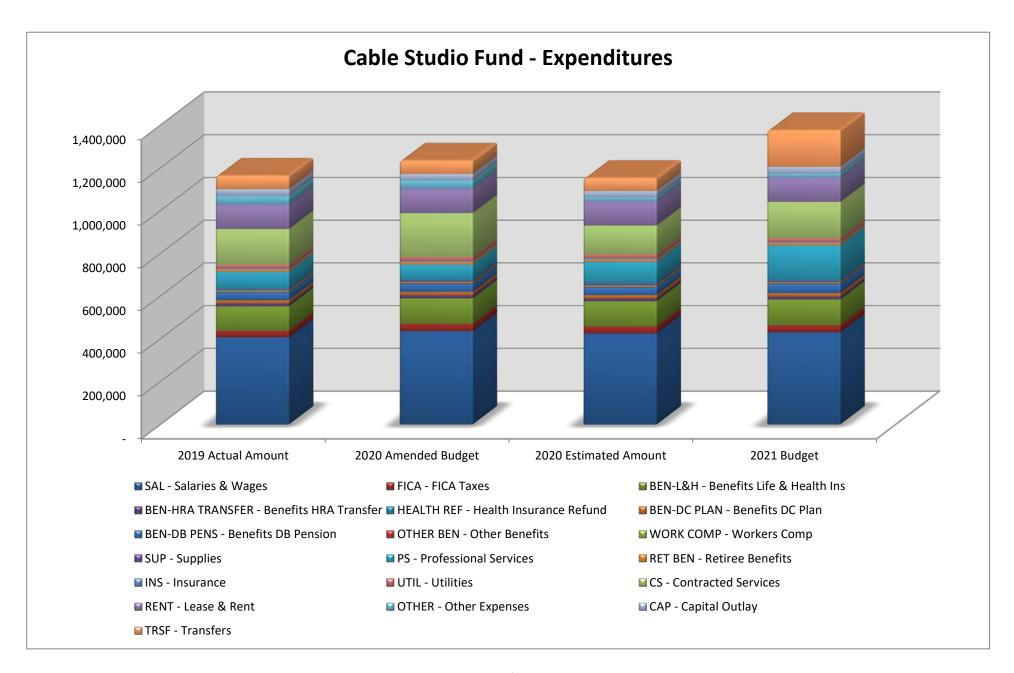
	2019 Actual	2020 Amended	2020 Estimated		Change 2020 to
	Amount	Budget	Amount	2021 Budget	2021
Fund: 265 Drug Law Enforcement		Amended			
Revenue					
FF - Fines & Forfeitures	54,420.20	30,000	40,000	30,000	(25.0%)
OTHER - Other	-	-	-	-	n/a
Revenue Totals	54,420.20	30,000	40,000	30,000	(25.0%)
Expenditures					
SUP - Supplies	-	-	10,000	5,000	(50.0%)
PS - Professional Services	-	10,000	5,000	5,000	0.0%
OTHER - Other Expenses	12,279.41	15,000	15,000	5,000	(66.7%)
CAP - Capital Outlay	37,317.96	70,000	60,000	85,000	41.7%
Revenue Totals:	54,420.20	30,000	40,000	30,000	(25.0%)
Expenditure Totals	49,597.37	95,000	90,000	100,000	11.1%
Fund Total: Drug Law Enforcement	4,822.83	(65,000)	(50,000)	(70,000)	
Fund Balanc	e 234,269	209,946	184,269	114,269	



	2019 Actual Amount	2020 Amended Budget	2020 Estimated Amount	2021 Budget	Change 2020 to 2021
Fund: 296 Safety Path					-
Revenue					
PTAX - Property Taxes	1,742,194.19	1,820,000	1,815,000	1,875,000	3.3%
SHARE - State Revenue Sharing	3,312.16	3,000	3,000	3,000	0.0%
OTHER - Other	-	-	-	-	n/a
Revenue Totals	1,745,506.35	1,823,000	1,818,000	1,878,000	3.3%
Expenditures					
SAL - Salaries & Wages	36,653.66	35,800	35,800	36,520	2.0%
FICA - FICA Taxes	2,789.65	2,740	2,740	2,790	1.8%
BEN-L&H - Benefits Life & Health Ins	11,622.78	14,140	10,750	13,700	27.4%
BEN-HRA TRANSFER - Benefits HRA Transfer	1,440.00	1,500	1,500	1,500	0.0%
BEN-DC PLAN - Benefits DC Plan	3,476.20	3,580	3,580	3,650	2.0%
BEN-DB PENS - Benefits DB Pension	4,834.50	4,835	4,909	6,593	34.3%
OTHER BEN - Other Benefits	800.49	500	1,000	1,000	0.0%
WORK COMP - Workers Comp	-	840	840	200	(76.2%)
SUP - Supplies	1,614.51	3,500	2,500	2,500	0.0%
PS - Professional Services	211,240.48	250,000	300,000	600,000	100.0%
CS - Contracted Services	909,590.20	1,670,000	200,000	2,733,000	1266.5%
OTHER - Other Expenses	2,142.93	3,500	3,500	3,000	(14.3%)
CAP - Capital Outlay	40,095.00	-	-	-	n/a
TRSF - Transfers	8,082.86	52,571	52,730	54,321	3.0%
Revenue Totals:	1,745,506.35	1,823,000	1,818,000	1,878,000	3.3%
Expenditure Totals	1,234,383.26	2,043,506	619,849	3,458,774	458.0%
Fund Total: Safety Path	511,123.09	(220,506)	1,198,151	(1,580,774)	
Fund Balanc	e 3,599,461	3,330,405	4,797,612	3,216,838	



	2019 Actual	2020 Amended	2020 Estimated		Change 2020 to
	Amount	Budget	Amount	2021 Budget	2021
Fund: 298 Cable Studio					_
Revenue					
CHGS - Charges for Services	49,280.00	50,000	50,000	50,000	0.0%
LPF - Licenses, Permits, & Fees	790,313.23	765,000	771,000	768,400	(0.3%)
OTHER - Other	2,348.54	1,200	4,000	6,000	50.0%
Revenue Totals	841,941.77	816,200	825,000	824,400	(0.1%)
Expenditures					
SAL - Salaries & Wages	407,301.73	436,550	425,000	430,460	1.3%
FICA - FICA Taxes	30,784.08	33,400	32,500	32,930	1.3%
BEN-L&H - Benefits Life & Health Ins	114,565.62	120,180	119,000	121,770	2.3%
BEN-HRA TRANSFER - Benefits HRA Transfer	13,288.00	14,500	13,200	13,200	0.0%
HEALTH REF - Health Insurance Refund	(18,756.38)	-	(28,000)	-	(100.0%)
BEN-DC PLAN - Benefits DC Plan	14,764.88	15,210	15,000	15,510	3.4%
BEN-DB PENS - Benefits DB Pension	37,560.33	37,561	36,117	43,679	20.9%
OTHER BEN - Other Benefits	2,645.51	4,200	3,400	3,250	(4.4%)
WORK COMP - Workers Comp	5,888.36	5,310	5,800	4,680	(19.3%)
SUP - Supplies	6,914.79	8,500	10,000	8,000	(20.0%)
PS - Professional Services	80,921.18	73,500	101,500	165,000	62.6%
RET BEN - Retiree Benefits	10,011.24	10,000	10,000	10,000	0.0%
INS - Insurance	6,030.95	6,000	6,500	6,500	0.0%
UTIL - Utilities	15,937.23	19,000	17,000	17,000	0.0%
CS - Contracted Services	167,652.43	205,000	135,500	169,500	25.1%
RENT - Lease & Rent	115,000.00	115,000	115,000	115,000	0.0%
OTHER - Other Expenses	39,088.04	38,000	16,833	16,833	0.0%
CAP - Capital Outlay	32,598.25	30,000	30,000	32,000	6.7%
TRSF - Transfers	62,797.63	62,712	60,560	171,752	183.6%
Revenue Totals:	841,941.77	816,200	825,000	824,400	(0.1%)
Expenditure Totals	1,144,993.87	1,234,623	1,124,910	1,377,064	22.4%
Fund Total: Cable Studio	(303,052.10)	(418,423)	(299,910)	(552,664)	
Fund Balanc	e 3,506,015	3,078,815	3,206,105	2,653,441	



	2019 Actual Amount	2020 Amended Budget	2020 Estimated Amount	2021 Budget	Change 2020 to 2021
Fund: 301 Campus Construction Debt			7		
Revenue					
PTAX - Property Taxes	2,021,036.03	2,052,000	2,083,000	2,016,000	(3.2%)
SHARE - State Revenue Sharing	4,014.32	3,000	3,000	3,000	0.0%
OTHER - Other	-	-	-	-	n/a
Revenue Totals	2,025,050.35	2,055,000	2,086,000	2,019,000	(3.2%)
Expenditures					
OTHER - Other Expenses	903.88	2,500	1,000	1,000	0.0%
DEBT - Debt Principal & Interest Payments	1,989,050.00	2,049,750	2,049,750	2,015,125	(1.7%)
Revenue Totals:	2,025,050.35	2,055,000	2,086,000	2,019,000	(3.2%)
Expenditure Totals	1,989,953.88	2,052,250	2,050,750	2,016,125	(1.7%)
Fund Total: Campus Construction Debt	35,096.47	2,750	35,250	2,875	
Fund Balance	1,568,154	1,572,191	1,603,404	1,606,279	

Campus Construction Debt - Remaining Payments

Years Ending	Principal	Interest	Total
3/31/2021	\$ 1,205,000	\$ 809,625	\$ 2,014,625
3/31/2022	\$ 950,000	\$ 755,750	\$ 1,705,750
3/31/2023	\$ 960,000	\$ 708,000	\$ 1,668,000
3/31/2024	\$ 1,070,000	\$ 657,250	\$ 1,727,250
3/31/2025	\$ 1,080,000	\$ 603,500	\$ 1,683,500
3/31/2026	\$ 1,200,000	\$ 546,500	\$ 1,746,500
3/31/2027	\$ 1,265,000	\$ 484,875	\$ 1,749,875
3/31/2028	\$ 1,330,000	\$ 420,000	\$ 1,750,000
3/31/2029	\$ 1,395,000	\$ 351,875	\$ 1,746,875
3/31/2030	\$ 1,470,000	\$ 280,250	\$ 1,750,250
3/31/2031	\$ 1,545,000	\$ 204,875	\$ 1,749,875
3/31/2032	\$ 1,620,000	\$ 125,750	\$ 1,745,750
3/31/2033	\$ 1,705,000	\$ 42,625	\$ 1,747,625
Totals	\$ 16,795,000	\$ 5,990,875	\$ 22,785,875

	2019 Actual	al 2020 Amended	2020 Estimated		Change 2020 to
	Amount	Budget	Amount	2021 Budget	2021
Fund: 351 Pension Obligation Bond Debt					_
Revenue					
OTHER - Other	225,698.46	225,390	53,485,956	215,551	(99.6%)
TRSF - Transfers	5,992,138.78	5,983,940	5,666,171	5,610,158	(1.0%)
Revenue Totals	6,217,837.24	6,209,330	59,152,127	5,825,709	(90.2%)
Expenditures					
OTHER - Other Expenses	-	-	53,272,527	-	(100.0%)
DEBT - Debt Principal & Interest Payments	6,217,837.25	6,209,330	5,879,850	5,825,959	(0.9%)
Revenue Totals:	6,217,837.24	6,209,330	59,152,127	5,825,709	(90.2%)
Expenditure Totals	6,217,837.25	6,209,330	59,152,377	5,825,959	(90.2%)
Fund Total: Pension Obligation Bond Debt	(0.01)	-	(250)	(250)	
Fund Balance	2,694	2,694	2,444	2,194	

Pension Obligation Bond Debt - Remaining Payments

Years Ending	Principal	Interest	Total
3/31/2021	\$ 4,130,000	\$ 1,695,709	\$ 5,825,709
3/31/2022	\$ 4,435,000	\$ 1,384,030	\$ 5,819,030
3/31/2023	\$ 4,575,000	\$ 1,239,626	\$ 5,814,626
3/31/2024	\$ 4,725,000	\$ 1,081,664	\$ 5,806,664
3/31/2025	\$ 4,845,000	\$ 953,256	\$ 5,798,256
3/31/2026	\$ 4,940,000	\$ 859,334	\$ 5,799,334
3/31/2027	\$ 5,025,000	\$ 760,563	\$ 5,785,563
3/31/2028	\$ 5,120,000	\$ 657,178	\$ 5,777,178
3/31/2029	\$ 5,220,000	\$ 549,160	\$ 5,769,160
3/31/2030	\$ 5,310,000	\$ 436,003	\$ 5,746,003
3/31/2031	\$ 5,425,000	\$ 317,958	\$ 5,742,958
3/31/2032	\$ 5,545,000	\$ 194,585	\$ 5,739,585
3/31/2033	\$ 5,660,000	\$ 65,769	\$ 5,725,769
Totals	\$ 64,955,000	\$ 10,194,835	\$ 75,149,835

	2019 Actual Amount	2020 Amended Budget	2020 Estimated Amount	2021 Budget	Change 2020 to 2021
Fund: 371 Library Debt					
Revenue					
PTAX - Property Taxes	1,721,700.36	1,696,000	1,729,000	1,710,000	(1.1%)
SHARE - State Revenue Sharing	3,310.05	3,000	3,000	3,000	0.0%
OTHER - Other	-	-	-	-	n/a
Revenue Totals	1,725,010.41	1,699,000	1,732,000	1,713,000	(1.1%)
Expenditures					
OTHER - Other Expenses	786.93	2,500	1,000	1,000	0.0%
DEBT - Debt Principal & Interest Payments	1,685,987.50	1,693,250	1,693,450	1,708,300	0.9%
Revenue Totals:	1,725,010.41	1,699,000	1,732,000	1,713,000	(1.1%)
Expenditure Totals	1,686,774.43	1,695,750	1,694,450	1,709,300	0.9%
Fund Total: Library Debt	38,235.98	3,250	37,550	3,700	
Fund Baland	ce 1,742,608	1,746,335	1,780,158	1,783,858	

Library Debt - Remaining Payments

Years Ending	Principal	I	nterest	Total
3/31/2021	\$ 1,530,000	\$	178,000	\$ 1,708,000
3/31/2022	\$ 1,560,000	\$	147,100	\$ 1,707,100
3/31/2023	\$ 1,595,000	\$	115,550	\$ 1,710,550
3/31/2024	\$ 1,635,000	\$	75,075	\$ 1,710,075
3/31/2025	\$ 1,685,000	\$	25,275	\$ 1,710,275
Totals	\$ 8.005.000	\$	541.000	\$ 8.546.000

	2019 Actual Amount	2020 Amended Budget	2020 Estimated Amount	2021 Budget	Change 2020 to 2021
Fund: 852 Special Assessment Debt	, uno ant	Buagot	, and an	2021 Daagot	2021
Revenue					
SA - Special Assessments	673,479.36	600,000	600,000	700,000	16.7%
INT - Interest	181,020.07	200,000	200,000	200,000	0.0%
OTHER - Other	-	-	-	-	n/a
Revenue Totals	854,499.43	800,000	800,000	900,000	12.5%
Expenditures					
DEBT - Debt Principal & Interest Payments	685,300.08	797,049	822,799	885,174	7.6%
Revenue Totals:	854,499.43	800,000	800,000	900,000	12.5%
Expenditure Totals	685,300.08	797,049	822,799	885,174	7.6%
Fund Total: Special Assessment Debt	169,199.35	2,951	(22,799)	14,826	
Fund Balanc	e 3,210,222	3,009,175	3,187,423	3,202,249	

Special Assessment Districts - Roads

Year	Name	SAD#
2012	Knob Hill	404
2012	Thorncrest	405
2014	Wabeek 5&6	406
2014	Hickory Heights & Eastover	407
2014	Carillon Hills	408
2014	Echo Park	409
2015	Kentmoor Rd	411
2015	Dell Rose Gardens	412
2015	Concord Green	413
2015	Palmer Woods Estates	414
2016	Hickory Grove Hills	415
2018	Overbrook Sub	417
2018	Chestnut Run North	418
2019	Chestnut Run South	419
2019	Pinewood Court	420

	2019 Actual Amount	2020 Amended Budget	2020 Estimated Amount	2021 Budget	Change 2020 to 2021
Fund: 870 Drain-At-Large		3			
Revenue					
PTAX - Property Taxes	411,620.16	390,000	393,000	395,000	0.5%
SHARE - State Revenue Sharing	845.12	1,000	1,000	1,000	0.0%
OTHER - Other	-	-	1,887	-	(100.0%)
Revenue Totals	412,465.28	391,000	395,887	396,000	0.0%
Expenditures					
OTHER - Other Expenses	287.94	2,000	1,000	1,000	0.0%
DEBT - Debt Principal & Interest Payments	375,831.20	387,942	387,942	392,167	1.1%
Revenue Totals:	412,465.28	391,000	395,887	396,000	0.0%
Expenditure Totals	376,119.14	389,942	388,942	393,167	1.1%
Fund Total: Drain-At-Large	36,346.14	1,058	6,945	2,833	
Fund Balance	e 675,961	801,915	682,906	685,739	

	Account Number	Account Description	2019 Actual Amount 20	020 Amended Budget	2020 Estimated Amount	2021 Budget
	404 0 15 1					
Fund:	101 - General Fund					
REVE						
Act	ivity: 000 - Revenues					
	403	Current Property Taxes	8,258,082.54	8,560,000	8,600,000	8,900,000
	404	Pontiac Act 425 Funds	7,201.65	7,000	21,000	85,000
	445	Penalty/Interest on Taxes	72,418.80	50,000	70,000	70,000
	476	Business Licenses & Permits	14,516.00	10,000	5,000	5,000
	477	Franchise Fees	942,614.99	936,000	936,000	936,000
	481	Zoning Board of Appeals Fees	28,020.00	28,000	28,000	28,000
	482	Planning Fees	33,266.27	45,000	30,000	30,000
	490	Animal Licenses	9,610.50	11,000	4,800	-
	491	SAD Fees	4,031.21	-	-	-
	501	Federal Grants	-	11,125	11,125	-
	573	Local Community Stabilization Share Tax	15,698.09	15,000	15,000	15,000
	574	State Revenue Sharing	3,628,324.00	3,665,000	3,650,000	3,723,000
	626.01	Charges for Services Library Accounting	12,000.00	12,000	12,000	12,000
	626.02	Charges for Services Labor Repayments	28,368.80	-	28,000	-
	626.03	Charges for Services Other	102,671.68	100,000	100,000	100,000
	626.05	Charges for Services Sylvan Lake	23,100.00	23,100	24,525	25,000
	628	Motor Pool Services	401,360.43	430,000	400,000	400,000
	630	Passports	53,701.00	45,000	48,000	48,000
	657	Ordinance Fines	10,255.00	7,500	9,000	6,000
	658	District Court	1,607,087.71	1,600,000	1,700,000	1,700,000
	659	Tree Ordinance (Woodlands)	51,405.51	5,000	15,000	5,000
	665	Interest Earnings	752,824.55	600,000	950,000	600,000
	667.01	Rent District Court	585,310.00	584,000	584,000	584,000
	667.02	Rent Other Lease & Rent	540,000.00	540,000	540,000	540,000
	667.04	Rent Communications Verizon	30,443.32	32,481	32,481	34,105
	667.07	Rent Communications AT&T	30,444.72	31,967	31,967	33,565

					2020 Estimated	
	Account Number	Account Description	2019 Actual Amount	2020 Amended Budget	Amount	2021 Budget
	667.08	Rent Communications Sprint 2	32,103.72	33,709	33,709	35,394
	669	Change in Investment Value	78,201.97	33,707	33,707	33,374
	671	Other Revenue	484,239.71	350,000	350,000	350,000
	676.05	Reimbursements Medicare	166,901.89			
				175,000	175,000	175,000
	687	Rebates	15 222 04	-	2.500	55,000
	693	Sale of Assets	15,322.94	-	3,500	-
	699.31	Transfers In Central Services	-	3,444,586	3,444,586	4,895,000
		Activity Total: 000 - Revenues	18,019,527.00	21,352,468	21,852,693	23,390,064
		REVENUES Total	18,019,527.00	21,352,468	21,852,693	23,390,064
EXPENSES						
Activity						
	809	Fees for Service	21,000.00	20,000	20,000	20,000
	900	Printing & Publishing	2,972.77	2,500	2,000	2,000
	956	Miscellaneous Expense	425.00	2,000	1,000	1,000
		Activity Total: 101 - Township Board	24,397.77	24,500	23,000	23,000
Activity	: 171 - Superviso	or's Office				
	702	Salaries & Wages	251,264.75	255,040	253,000	249,850
	709	Social Security & Medicare Taxes (FICA)	17,990.31	17,620	17,500	16,820
	716	Retirement Plans DC	15,716.11	15,870	16,000	16,510
	717	Retirement Plans DB	46,113.67	46,113	41,026	46,975
	718	Life & Health Insurance	35,068.79	36,820	36,500	37,280
	718.01	Life & Health Insurance HRA Transfers (A)	4,416.00	4,800	4,500	4,500
	718.02	Life & Health Insurance Refund	(18,455.54)	-	(27,000)	-
	724	Other Fringe Benefits	508.82	500	250	250
	725	Workers Compensation	132.69	120	120	120
	726	Sick Pay Accrual	5,782.49	5,000	5,000	5,000
	727	Retiree Health Savings	2,500.00	2,500	2,500	2,500
	752	Office Supplies	1,577.01	2,000	1,500	1,500
	791	Dues & Subscriptions	1,969.35	2,000	2,000	2,000
		•				

					2020 Estimated	
	Account Number	Account Description	2019 Actual Amount 2020	Amended Budget	Amount	2021 Budget
	0.10					
	812	Contracted Services	-	750	-	-
	850	Communications	455.28	500	750	750
	861	Meals and Mileage Reimb	247.52	500	750	750
	874	Retiree Health & Life	79,477.56	79,000	79,000	77,000
	937	Property & Liability Insurance	4,362.19	12,000	5,000	5,000
	956	Miscellaneous Expense	2,140.29	500	1,000	1,000
	995.07	Transfers Out Pension Obligation Bond Debt - R	62,797.64	62,712	55,856	53,014
	995.08	Transfers Out Pension Obligation Bond Debt - A	14,300.45	14,281	12,935	13,399
		Activity Total: 171 - Supervisor's Office	528,365.38	558,626	508,187	534,218
Activity	: 191 - Accounti	ng				
	702	Salaries & Wages	277,067.24	306,800	285,000	291,310
	709	Social Security & Medicare Taxes (FICA)	21,006.30	23,470	22,000	22,290
	716	Retirement Plans DC	24,411.14	27,000	25,000	25,640
	717	Retirement Plans DB	48,344.99	48,345	43,831	52,744
	718	Life & Health Insurance	34,639.25	44,970	36,000	36,880
	718.01	Life & Health Insurance HRA Transfers (A)	4,544.00	4,800	4,500	4,500
	718.02	Life & Health Insurance Refund	(10,490.04)	-	(16,000)	-
	724	Other Fringe Benefits	281.25	500	250	250
	725	Workers Compensation	146.69	150	150	130
	726	Sick Pay Accrual	5,819.62	6,000	4,500	5,000
	727	Retiree Health Savings	5,000.00	5,960	5,000	5,000
	752	Office Supplies	634.61	1,500	1,000	1,000
	791	Dues & Subscriptions	2,175.25	1,500	2,000	2,000
	850	Communications	1,230.32	1,000	1,200	1,200
	861	Meals and Mileage Reimb	437.64	1,500	1,500	1,500
	874	Retiree Health & Life	31,664.76	32,000	32,000	34,000
	874.02	Retiree Health & Life HRA Transfers (retiree)	3,696.00	4,000	4,500	4,500
	911	Training and Conferences	2,668.06	3,500	3,000	3,000
	937	Property & Liability Insurance	4,432.60	12,000	5,000	5,000
		sporty a Elability modified	7,702.00	12,000	3,000	3,000

	Account Number	Account Description	2019 Actual Amount 2	2020 Amended Budget	2020 Estimated Amount	2021 Budget
	05/	Missallan sava Funansa	002.01	1 000	1,000	1 000
	956	Miscellaneous Expense	903.01	1,000	1,000	1,000
	995.07	Transfers Out Pension Obligation Bond Debt - R	60,310.59	60,478	54,680	74,569
	995.08	Transfers Out Pension Obligation Bond Debt - A	20,768.04	20,490	18,815	-
0 -1111-	045 01-11-0	Activity Total: 191 - Accounting	539,691.32	606,963	534,926	571,513
Activity			4/0.4/0.00	474.0/0	475.000	400 700
	702	Salaries & Wages	169,462.38	174,360	175,000	183,730
	709	Social Security & Medicare Taxes (FICA)	12,592.57	12,940	13,000	13,570
	716	Retirement Plans DC	6,211.82	6,860	6,860	7,070
	717	Retirement Plans DB	22,684.95	22,685	20,338	23,900
	718	Life & Health Insurance	34,385.14	36,080	36,000	36,540
	718.01	Life & Health Insurance HRA Transfers (A)	4,416.00	4,800	4,500	4,500
	718.02	Life & Health Insurance Refund	(6,848.12)	-	(10,000)	-
	724	Other Fringe Benefits	1,899.45	500	250	250
	725	Workers Compensation	166.67	175	175	90
	726	Sick Pay Accrual	4,414.47	4,000	4,000	4,000
	727	Retiree Health Savings	1,038.94	1,250	1,250	1,250
	751	Misc. Operating Supplies	4,231.82	2,500	3,500	3,500
	752	Office Supplies	4,627.35	2,500	2,500	2,500
	791	Dues & Subscriptions	882.13	1,000	1,000	1,000
	850	Communications	1,997.91	2,500	2,500	2,500
	861	Meals and Mileage Reimb	741.99	1,500	1,500	1,500
	874	Retiree Health & Life	9,851.30	10,000	10,000	9,500
	900	Printing & Publishing	2,795.17	2,500	2,500	2,500
	911	Training and Conferences	1,558.92	1,500	1,500	1,500
	937	Property & Liability Insurance	2,623.27	8,000	3,000	3,000
	947	Consultant Services	-	-	3,000	3,000
	956	Miscellaneous Expense	566.00	2,000	2,000	2,000
	995.07	Transfers Out Pension Obligation Bond Debt - R	23,626.83	23,594	20,579	19,807
	995.08	Transfers Out Pension Obligation Bond Debt - A	14,300.45	14,281	13,523	13,982
		-				

	Account Number	Account Description	2019 Actual Amount 2020	Amended Budget	2020 Estimated Amount	2021 Budget
		Activity Total: 215 - Clerk's Office	318,227.41	335,525	318,475	341,189
Activity:	223 - Auditing	Fees				
	802	Audit/Accounting Fees	42,000.00	43,000	43,000	43,750
		Activity Total: 223 - Auditing Fees	42,000.00	43,000	43,000	43,750
Activity:	228 - Informat	ion Technology				
	702	Salaries & Wages	501,380.54	515,970	450,000	499,540
	709	Social Security & Medicare Taxes (FICA)	38,815.20	39,470	34,500	38,220
	716	Retirement Plans DC	9,472.85	9,770	9,770	17,690
	717	Retirement Plans DB	44,626.14	44,626	47,337	58,513
	718	Life & Health Insurance	107,349.12	112,990	111,000	130,250
	718.01	Life & Health Insurance HRA Transfers (A)	13,288.00	16,000	12,500	14,500
	718.02	Life & Health Insurance Refund	(17,089.54)	-	(26,000)	-
	724	Other Fringe Benefits	337.50	500	250	250
	725	Workers Compensation	3,039.20	3,070	2,500	2,720
	726	Sick Pay Accrual	7,836.45	6,000	6,000	5,000
	727	Retiree Health Savings	2,500.00	2,500	2,500	5,000
	741	Uniforms	297.21	500	500	500
	751	Misc. Operating Supplies	415.99	500	500	500
	752	Office Supplies	157.70	500	500	500
	763	Tools	827.61	500	500	500
	791	Dues & Subscriptions	322.00	500	500	500
	850	Communications	4,583.34	5,000	5,000	5,000
	861	Meals and Mileage Reimb	663.59	500	500	500
	874	Retiree Health & Life	-	-	5,000	8,500
	874.02	Retiree Health & Life HRA Transfers (retiree)	-	-	1,000	1,500
	911	Training and Conferences	533.14	2,000	2,000	2,000
	937	Property & Liability Insurance	8,091.23	18,000	9,000	9,000
	947	Consultant Services	4,250.00	10,000	-	-
	956	Miscellaneous Expense	-	1,000	1,000	1,000

					2020 Estimated	
	Account Number	Account Description	2019 Actual Amount 2020	Amended Budget	Amount	2021 Budge
	995.08	Transfers Out Pension Obligation Bond Debt - A	74,611.05	74,509	79,375	82,725
		Activity Total: 228 - Information Technology	806,308.32	864,405	755,732	884,408
Activity:	247 - Board of	Review				
	809	Fees for Service	2,040.00	2,000	2,000	2,000
	900	Printing & Publishing	333.48	500	500	500
	956	Miscellaneous Expense	760.15	750	750	750
		Activity Total: 247 - Board of Review	3,133.63	3,250	3,250	3,250
Activity:	248 - Compute	er Services				
	948	Computer Services	125,939.02	170,000	150,000	175,000
		Activity Total: 248 - Computer Services	125,939.02	170,000	150,000	175,000
Activity:	253 - Treasure	r's Office				
	702	Salaries & Wages	257,117.02	308,860	265,000	273,790
	709	Social Security & Medicare Taxes (FICA)	19,091.78	22,840	20,000	19,960
	716	Retirement Plans DC	21,061.02	21,850	21,850	22,290
	717	Retirement Plans DB	52,063.83	52,064	44,182	46,563
	718	Life & Health Insurance	49,399.80	49,910	49,000	50,510
	718.01	Life & Health Insurance HRA Transfers (A)	5,912.00	6,500	5,900	5,900
	718.02	Life & Health Insurance Refund	(21,413.42)	-	(23,000)	-
	724	Other Fringe Benefits	450.00	500	250	250
	725	Workers Compensation	152.14	150	150	130
	726	Sick Pay Accrual	6,656.24	6,000	6,000	6,000
	727	Retiree Health Savings	5,000.00	5,000	5,000	5,000
	752	Office Supplies	4,509.27	3,500	3,500	3,500
	791	Dues & Subscriptions	1,187.40	1,500	1,500	1,500
	809	Fees for Service	300.00	3,500	1,500	1,500
	850	Communications	1,136.50	1,500	1,500	1,500
	861	Meals and Mileage Reimb	581.89	1,000	1,000	1,000
	874	Retiree Health & Life	65,361.52	65,000	55,000	45,000
	874.02	Retiree Health & Life HRA Transfers (retiree)	2,976.00	3,200	3,000	3,000

			0040 A	0000 4	2020 Estimated	0004 B
	Account Number	Account Description	2019 Actual Amount	2020 Amended Budget	Amount	2021 Budget
	900	Printing & Publishing	7,538.31	7,500	7,500	7,500
	911	Training and Conferences	1,941.10	1,000	1,000	1,000
	937	Property & Liability Insurance	6,583.28	12,000	7,500	7,500
	956	Miscellaneous Expense	270.00	500	500	500
	995.07	Transfers Out Pension Obligation Bond Debt - R	82,072.15	81,960	67,615	58,840
	995.08	Transfers Out Pension Obligation Bond Debt - A	4,974.07	4,967	6,468	6,991
		Activity Total: 253 - Treasurer's Office	574,921.90	660,801	551,915	569,724
Activity:	257 - Assessor					
	702	Salaries & Wages	470,476.11	493,500	445,000	418,300
	709	Social Security & Medicare Taxes (FICA)	36,542.16	37,750	34,000	32,010
	716	Retirement Plans DC	17,538.03	18,620	18,450	18,990
	717	Retirement Plans DB	88,508.51	88,508	81,000	94,363
	718	Life & Health Insurance	102,486.75	105,480	70,000	63,730
	718.01	Life & Health Insurance HRA Transfers (A)	13,792.00	16,000	10,500	9,000
	718.02	Life & Health Insurance Refund	(28,384.48)	-	(25,000)	-
	724	Other Fringe Benefits	337.50	750	250	250
	725	Workers Compensation	1,641.18	1,770	1,400	1,590
	726	Sick Pay Accrual	3,774.95	5,000	4,000	4,000
	727	Retiree Health Savings	2,500.00	2,500	2,500	2,500
	752	Office Supplies	359.08	1,000	1,000	1,000
	791	Dues & Subscriptions	1,732.00	2,000	2,000	2,000
	850	Communications	1,052.35	1,500	1,000	1,000
	861	Meals and Mileage Reimb	62.49	500	500	500
	874	Retiree Health & Life	91,198.20	91,000	96,000	101,000
	874.02	Retiree Health & Life HRA Transfers (retiree)	2,976.00	3,200	3,200	5,900
	900	Printing & Publishing	5,749.39	2,000	6,000	6,000
	911	Training and Conferences	700.00	1,500	1,500	1,500
	937	Property & Liability Insurance	8,201.60	18,000	10,000	10,000
	956	Miscellaneous Expense	526.00	1,000	1,000	1,000

	Account Number	Account Description	2019 Actual Amount	2020 Amended Budget	2020 Estimated Amount	2021 Budget
	995.07	Transfers Out Pension Obligation Bond Debt - R	99,481.39	99,345	89,370	84,473
	995.08	Transfers Out Pension Obligation Bond Debt - A	48,497.18	48,431	46,449	48,936
		Activity Total: 257 - Assessor	969,748.39	1,039,354	900,119	908,042
Activity:	262 - Elections	,		,,	,	, , , , ,
,	702	Salaries & Wages	288,740.36	269,360	255,000	261,230
	709	Social Security & Medicare Taxes (FICA)	20,426.20	20,200	19,500	19,490
	716	Retirement Plans DC	6,654.22	6,860	6,860	7,070
	717	Retirement Plans DB	22,684.95	22,685	20,338	23,900
	718	Life & Health Insurance	34,385.14	36,080	36,000	36,540
	718.01	Life & Health Insurance HRA Transfers (A)	4,416.00	4,800	4,500	4,500
	718.02	Life & Health Insurance Refund	(6,848.12)	-	(10,000)	-
	724	Other Fringe Benefits	393.75	400	250	250
	725	Workers Compensation	39.55	70	70	130
	726	Sick Pay Accrual	4,414.46	4,000	4,000	4,000
	727	Retiree Health Savings	1,038.94	1,250	1,250	1,250
	751	Misc. Operating Supplies	13,142.27	15,000	15,000	15,000
	752	Office Supplies	1,395.35	1,500	1,500	1,500
	809	Fees for Service	96,282.00	80,000	110,000	110,000
	874	Retiree Health & Life	9,835.30	10,000	10,000	9,500
	900	Printing & Publishing	984.64	1,500	1,500	1,500
	937	Property & Liability Insurance	2,623.28	7,000	3,000	3,000
	940	Rent and Leases	3,063.88	3,000	3,000	3,000
	956	Miscellaneous Expense	6,246.51	10,000	7,500	7,500
	995.07	Transfers Out Pension Obligation Bond Debt - R	23,626.83	23,595	20,579	19,807
	995.08	Transfers Out Pension Obligation Bond Debt - A	14,300.45	14,281	13,523	13,982
		Activity Total: 262 - Elections	547,845.96	531,581	523,370	543,149
Activity:	265 - Buildings	& Grounds				
	702	Salaries & Wages	444,762.15	506,390	450,000	427,780
	709	Social Security & Medicare Taxes (FICA)	33,740.47	38,730	34,000	32,720

 Account Number	Account Description	2019 Actual Amount 20	20 Amended Budget	2020 Estimated Amount	2021 Budget
716	Retirement Plans DC	11,122.90	15,830	13,200	11,500
717	Retirement Plans DB	45,369.91	45,370	45,233	53,980
718	Life & Health Insurance	134,664.13	153,690	139,000	130,090
718.01	Life & Health Insurance HRA Transfers (A)	14,776.00	16,000	16,000	14,700
718.02	Life & Health Insurance Refund	(30,539.66)	-	(52,000)	-
724	Other Fringe Benefits	1,476.82	1,500	1,500	1,000
725	Workers Compensation	7,065.87	7,950	6,500	5,980
726	Sick Pay Accrual	3,591.69	5,000	1,000	4,000
727	Retiree Health Savings	6,153.92	7,500	6,500	5,000
741	Uniforms	2,261.36	1,500	2,000	2,000
751	Misc. Operating Supplies	27,311.03	25,000	25,000	25,000
763	Tools	1,271.70	2,500	2,500	2,500
767	Laundry	907.83	1,000	1,000	1,000
776	Grounds - R&M Supplies	13,716.46	12,000	12,000	12,000
777	Buildings - R&M Supplies	47,665.10	40,000	48,000	48,000
779	Equipment - R&M Supplies	3,345.05	3,000	3,000	3,000
791	Dues & Subscriptions	227.00	500	500	500
808	Medical Services	970.00	1,000	1,000	1,000
850	Communications	10,912.68	11,000	11,000	11,000
861	Meals and Mileage Reimb	89.58	500	500	500
874	Retiree Health & Life	65,273.76	65,500	64,000	64,000
874.02	Retiree Health & Life HRA Transfers (retiree)	2,976.00	3,200	3,000	3,000
911	Training and Conferences	421.12	1,500	1,500	1,500
924	Utilities	136,274.60	210,000	170,000	170,000
930	Contracted Repairs	86.62	1,000	2,000	2,000
934	Building & Grounds - Contracted R&M	210,659.17	232,000	275,000	274,000
937	Property & Liability Insurance	15,077.42	25,000	16,000	16,000
956	Miscellaneous Expense	1,325.66	500	500	500
995.07	Transfers Out Pension Obligation Bond Debt - R	43,523.11	43,464	38,805	37,867

	Account Number	Account Description	2019 Actual Amount	2020 Amended Budget	2020 Estimated Amount	2021 Budget
	995.08	Transfers Out Pension Obligation Bond Debt - A	32,331.45	32,287	37,041	38,450
		Activity Total: 265 - Buildings & Grounds	1,288,810.90	1,510,411	1,375,279	1,400,567
Activity:	266 - Attorney	& Legal Fees				
	804	Legal Fees	171,728.84	225,000	200,000	250,000
		Activity Total: 266 - Attorney & Legal Fees	171,728.84	225,000	200,000	250,000
Activity:	275 - Motor Po	ool				
	702	Salaries & Wages	546,092.49	606,380	500,000	590,550
	709	Social Security & Medicare Taxes (FICA)	40,966.75	46,370	38,250	45,170
	716	Retirement Plans DC	29,493.34	32,700	25,500	32,980
	717	Retirement Plans DB	100,408.82	100,409	89,766	103,016
	718	Life & Health Insurance	127,580.05	138,010	133,000	155,920
	718.01	Life & Health Insurance HRA Transfers (A)	16,960.00	19,200	16,000	18,500
	718.02	Life & Health Insurance Refund	(45,543.12)	-	(69,000)	-
	724	Other Fringe Benefits	450.00	1,500	500	250
	725	Workers Compensation	7,750.46	9,100	6,200	7,610
	726	Sick Pay Accrual	2,007.76	9,000	4,000	4,000
	727	Retiree Health Savings	9,519.04	12,500	7,500	12,500
	741	Uniforms	3,300.00	2,000	3,000	3,000
	751	Misc. Operating Supplies	4,110.34	5,000	5,000	5,000
	759	Fuel	25,247.70	25,000	25,000	25,000
	763	Tools	19,838.68	16,000	16,000	16,000
	767	Laundry	1,713.22	2,000	2,000	2,000
	779	Equipment - R&M Supplies	6,740.76	4,000	8,500	5,000
	791	Dues & Subscriptions	254.00	500	500	500
	808	Medical Services	130.00	1,500	1,500	1,500
	850	Communications	1,755.02	2,000	2,000	2,000
	861	Meals and Mileage Reimb	452.94	1,000	1,000	1,000
	862	Repair Parts	12,905.38	18,000	15,000	15,000
	863	Vehicle Contracted Maintenance	11,475.09	12,000	12,000	12,000

_	Account Number	Account Description	2019 Actual Amount 2020	Amended Budget	2020 Estimated Amount	2021 Budget
	874	Retiree Health & Life	148,808.88	150,500	150,500	154,000
	874.02	Retiree Health & Life HRA Transfers (retiree)	13,288.00	14,500	13,200	13,200
	911	Training and Conferences	2,883.20	2,500	2,500	2,500
	937	Property & Liability Insurance	12,723.65	20,000	13,000	13,000
	948	Computer Services	3,354.31	3,500	7,500	3,500
	956	Miscellaneous Expense	4,213.12	6,000	8,000	6,000
	995.07	Transfers Out Pension Obligation Bond Debt - R	158,548.47	158,332	138,759	133,409
	995.08	Transfers Out Pension Obligation Bond Debt - A	9,326.38	9,314	11,759	12,234
		Activity Total: 275 - Motor Pool	1,276,754.73	1,428,815	1,188,434	1,396,339
	Activity: 277 - Central	Supplies				
	752	Office Supplies	9,988.41	15,000	12,000	12,000
	851	Postage	58,470.11	65,000	60,000	60,000
		Activity Total: 277 - Central Supplies	68,458.52	80,000	72,000	72,000
	Activity: 278 - Unalloca	nted				
	702	Salaries & Wages	-	-	-	36,520
	709	Social Security & Medicare Taxes (FICA)	-	-	-	2,790
	716	Retirement Plans DC	-	-	-	3,650
	717	Retirement Plans DB	753.75	750	-	-
	718	Life & Health Insurance	12,540.13	-	6,000	12,450
	724	Other Fringe Benefits	1,363.62	2,500	1,000	1,000
	725	Workers Compensation	-	-	-	200
	727	Retiree Health Savings	-	-	-	1,250
	779	Equipment - R&M Supplies	1,143.60	1,000	1,000	1,000
	791	Dues & Subscriptions	16,723.36	13,000	13,000	13,000
	812	Contracted Services	-	44,500	41,000	23,000
	830	Bank and Advisor Fees	12,313.66	15,000	15,000	15,000
	842	Unemployment Insurance	585.00	2,500	2,500	2,500
	863	Vehicle Contracted Maintenance	11,431.54	25,000	15,000	15,000
	887	Dream Cruise	175.00	10,000	15,500	15,500

			2020 Esti			nated	
	Account Number	Account Description	2019 Actual Amount	2020 Amended Budget	Amount	2021 Budget	
	933	Office Equipment - Contracted R&M	11,477.18	12,000	12,000	12,000	
	938	Mosquito Control	352.64	500	500	500	
	939	Gypsy Moth Control	176,357.00	177,000	178,000	178,000	
	940	Rent and Leases	325.00	1,200	1,000	1,000	
	946	Engineering	5,178.65	112,000	20,000	30,000	
	947	Consultant Services	-	-	37,000	13,000	
	956	Miscellaneous Expense	20,642.28	25,000	30,000	30,000	
	957	Prior Years' Tax Refunds/Write-offs	4,915.52	12,000	6,000	6,000	
	959	Recording Fees	660.00	750	750	750	
		Activity Total: 278 - Unallocated	276,937.93	454,700	395,250	414,110	
Activity	: 286 - District C	ourt					
	804	Legal Fees	168,658.00	170,000	170,000	170,000	
	820	District Court Operation	1,506,164.66	1,550,000	1,600,000	1,600,000	
	940	Rent and Leases	235,418.48	240,000	240,000	240,000	
		Activity Total: 286 - District Court	1,910,241.14	1,960,000	2,010,000	2,010,000	
Activity	: 305 - Ordinanc	е					
	702	Salaries & Wages	165,388.54	182,490	178,000	143,750	
	709	Social Security & Medicare Taxes (FICA)	12,980.76	13,960	13,500	11,000	
	716	Retirement Plans DC	7,006.04	8,150	8,150	9,100	
	717	Retirement Plans DB	24,172.49	24,172	22,091	25,960	
	718	Life & Health Insurance	45,404.69	47,510	45,000	43,580	
	718.01	Life & Health Insurance HRA Transfers (A)	5,912.00	6,500	5,900	3,000	
	718.02	Life & Health Insurance Refund	(9,783.58)	-	(12,000)	-	
	724	Other Fringe Benefits	2,386.23	500	250	250	
	725	Workers Compensation	802.86	940	800	650	
	726	Sick Pay Accrual	859.13	2,000	1,500	1,500	
	727	Retiree Health Savings	2,500.00	2,500	2,500	2,500	
	751	Misc. Operating Supplies	461.00	500	500	500	
	752	Office Supplies	456.18	1,000	1,000	1,000	
		• •		•	*	•	

					2020 Estimated	
	Account Number	Account Description	2019 Actual Amount 2020	Amended Budget	Amount	2021 Budget
	791	Dues & Subscriptions	180.00	500	500	500
	850	Communications	2,844.12	3,000	3,000	3,000
	861		2,044.12 86.22	500	500	500
	874	Meals and Mileage Reimb				
		Retiree Health & Life	15,971.19	15,500	5,500	6,500
	874.02	Retiree Health & Life HRA Transfers (retiree)	1,440.00	1,600	1,500	1,500
	911	Training and Conferences	1,449.75	2,500	1,500	1,500
	937	Property & Liability Insurance	5,804.54	12,000	6,000	6,000
	956	Miscellaneous Expense	75.00	500	500	500
	995.07	Transfers Out Pension Obligation Bond Debt - R	27,357.38	27,320	25,282	23,885
	995.08	Transfers Out Pension Obligation Bond Debt - A	13,056.93	13,039	11,759	12,817
		Activity Total: 305 - Ordinance	326,811.47	366,681	323,232	299,492
Activity:	_					
	702	Salaries & Wages	194,902.04	189,380	189,380	194,180
	709	Social Security & Medicare Taxes (FICA)	14,583.42	14,490	14,490	14,840
	716	Retirement Plans DC	13,045.41	12,350	12,250	12,600
	717	Retirement Plans DB	17,478.57	17,478	15,779	18,955
	718	Life & Health Insurance	65,535.85	64,880	64,000	65,740
	718.01	Life & Health Insurance HRA Transfers (A)	8,864.00	9,700	9,000	9,000
	718.02	Life & Health Insurance Refund	(13,839.06)	-	(20,000)	-
	724	Other Fringe Benefits	506.25	250	250	250
	725	Workers Compensation	153.35	200	150	90
	726	Sick Pay Accrual	1,230.96	2,500	1,500	1,500
	727	Retiree Health Savings	4,230.80	3,750	3,750	3,750
	751	Misc. Operating Supplies	613.20	500	500	500
	752	Office Supplies	1,495.15	1,500	1,500	1,500
	791	Dues & Subscriptions	1,456.00	1,500	1,500	1,500
	809	Fees for Service	6,050.00	7,500	6,000	6,000
	850	Communications	619.89	1,000	750	750
	861	Meals and Mileage Reimb	358.00	500	500	500
		<u> </u>				

Account Number Account Description 874 Retiree Health & Life 874.02 Retiree Health & Life HRA Transfers (retiree) 900 Printing & Publishing 911 Training and Conferences 937 Property & Liability Insurance	23,621.76 2,976.00 1,624.93 1,684.47 4,432.58 96,817.22	24,000 3,200 1,500 2,500 12,000	24,000 3,000 1,500 1,500	2021 Budge 25,000 3,000 1,500
874.02 Retiree Health & Life HRA Transfers (retiree) 900 Printing & Publishing 911 Training and Conferences	2,976.00 1,624.93 1,684.47 4,432.58	3,200 1,500 2,500 12,000	3,000 1,500 1,500	3,000
874.02 Retiree Health & Life HRA Transfers (retiree) 900 Printing & Publishing 911 Training and Conferences	2,976.00 1,624.93 1,684.47 4,432.58	3,200 1,500 2,500 12,000	3,000 1,500 1,500	3,000
900 Printing & Publishing 911 Training and Conferences	1,624.93 1,684.47 4,432.58	1,500 2,500 12,000	1,500 1,500	
911 Training and Conferences	1,684.47 4,432.58	2,500 12,000	1,500	1,000
Ç	4,432.58	12,000	•	1,500
	•	•	5,000	5,000
947 Consultant Services	,	100,000	10,000	50,000
956 Miscellaneous Expense	337.28	500	500	500
995.07 Transfers Out Pension Obligation Bond Debt - R	20,518.04	20,490	18,227	18,060
995.08 Transfers Out Pension Obligation Bond Debt - A	8,704.63	8,693	8,231	8,739
Activity Total: 701 - Planning	478,000.74	500,361	373,257	444,954
Activity: 702 - Zoning Board of Appeals				
809 Fees for Service	9,500.00	10,000	10,000	10,000
900 Printing & Publishing	2,595.54	2,500	2,500	2,500
956 Miscellaneous Expense	8,244.69	6,000	6,000	6,000
Activity Total: 702 - Zoning Board of Appeals	20,340.23	18,500	18,500	18,500
Activity: 901 - Capital Outlay				
976.00 Building Improvements Capitalize	455,613.00	-	47,000	-
977.00 Equipment Capitalize	9,044.62	557,000	675,000	30,000
977.01 Equipment Non - Capitalize	37,231.65	35,000	50,000	40,000
978 Vehicle Purchases	63,537.00	179,000	115,000	-
Activity Total: 901 - Capital Outlay	565,426.27	771,000	887,000	70,000
Activity: 966 - Transfers Out				
995.01 Transfers Out Road Fund	1,150,000.00	1,938,945	1,150,000	1,150,000
995.02 Transfers Out Public Safety Fund	5,300,000.00	7,668,689	8,900,000	10,600,000
995.06 Transfers Out Retiree Health Care Fund	500,000.00	-	500,000	500,000
Activity Total: 966 - Transfers Out	6,950,000.00	9,607,634	10,550,000	12,250,000
EXPENSES Total	17,814,089.87	21,761,107	21,704,926	23,223,205
Fund REVENUE Total: 101 - General Fund	18,019,527.00	21,352,468	21,852,693	23,390,064

	Account Number	Account Description	2019 Actual Amount	2020 Amended Budget	2020 Estimated Amount	2021 Budget
		Fund EXPENSE Total: 101 - General Fund	17,814,089.87	21,761,107	21,704,926	23,223,205
		Fund Total: 101 - General Fund	205,437.13	(408,639)	147,767	166,859
Fund: 20	4 - Road Fund			, ,		
REVENUES						
Activity:	: 000 - Revenues					
	403	Current Property Taxes	2,579,464.44	2,674,000	2,685,000	2,778,000
	573	Local Community Stabilization Share Tax	4,903.80	5,000	5,000	5,000
	626.02	Charges for Services Labor Repayments	122.76	-	3,000	-
	635	Street Lighting	41,951.80	45,000	42,000	42,000
	671	Other Revenue	1,527.90	1,000	3,500	3,000
	676.00	Reimbursements General	49,533.60	40,000	45,000	45,000
	677	Road Comm Repayment	698,653.69	712,627	712,627	726,879
	678	MDOT Reimbursements	71,088.68	65,000	68,000	70,000
	687	Rebates	-	-	-	25,000
	693	Sale of Assets	5,593.94	3,000	3,000	3,000
	699.03	Transfers In General Fund	1,150,000.00	1,938,945	1,150,000	1,150,000
		Activity Total: 000 - Revenues	4,602,840.61	5,484,572	4,717,127	4,847,879
		REVENUES Total	4,602,840.61	5,484,572	4,717,127	4,847,879
EXPENSES						
Activity	: 446 - Road					
	702	Salaries & Wages	1,073,687.26	1,151,380	1,000,000	1,076,600
	709	Social Security & Medicare Taxes (FICA)	81,874.60	88,070	77,000	82,370
	716	Retirement Plans DC	30,072.08	44,190	35,500	45,330
	717	Retirement Plans DB	183,710.95	183,711	178,129	210,152
	718	Life & Health Insurance	306,988.32	344,410	286,000	301,840
	718.01	Life & Health Insurance HRA Transfers (A)	40,360.00	46,000	36,000	39,000
	718.02	Life & Health Insurance Refund	(90,796.98)	(9,000)	(126,000)	-
	724	Other Fringe Benefits	2,437.58	3,000	1,500	1,500
	725	Workers Compensation	22,734.09	24,530	20,000	18,570

Acc	count Number	Account Description	2019 Actual Amount	2020 Amended Budget	2020 Estimated Amount	2021 Budget
726	5	Sick Pay Accrual	6,604.53	12,000	6,000	6,000
727	7	Retiree Health Savings	8,290.24	13,130	9,500	10,000
741	l	Uniforms	5,547.44	7,000	7,000	7,000
751	1	Misc. Operating Supplies	11,531.39	11,000	13,000	11,000
752	2	Office Supplies	1,536.80	2,000	2,000	2,000
759)	Fuel	58,195.49	70,000	65,000	65,000
763	3	Tools	477.10	2,000	2,000	2,000
767	7	Laundry	2,740.03	2,500	2,500	2,500
779)	Equipment - R&M Supplies	63,129.65	40,000	55,000	55,000
781	1	Top Soil & Sod	980.34	1,000	1,000	1,000
782	2	Gravel & Slag	56,696.05	45,000	45,000	45,000
783	3	Road Chloride	31,429.66	35,000	35,000	35,000
784	1	Salt	218,036.18	200,000	200,000	225,000
785	5	General Maint. Supplies	11,074.96	15,000	15,000	15,000
786	5	Asphalt Patch Materials	157,417.37	160,000	160,000	200,000
791	I	Dues & Subscriptions	890.50	1,500	1,500	1,500
804	1	Legal Fees	951.38	4,000	4,000	4,000
808	3	Medical Services	1,705.00	1,500	1,500	1,500
850)	Communications	9,488.42	8,500	8,500	8,500
861	I	Meals and Mileage Reimb	1,393.63	4,000	3,000	3,000
862	2	Repair Parts	71,630.71	90,000	75,000	75,000
863	3	Vehicle Contracted Maintenance	158,799.87	160,000	160,000	160,000
874	1	Retiree Health & Life	228,158.60	249,500	250,000	266,000
874	1.02	Retiree Health & Life HRA Transfers (retiree)	14,144.00	14,500	16,000	16,000
883	3	Paving Contractors	743,589.62	750,000	500,000	100,000
884	1	State Highway Landscape Maintenance	163,567.47	200,000	156,000	125,000
911	I	Training and Conferences	12,598.93	6,000	6,000	6,000
919)	HHW Events / Disposal Costs	-	20,000	20,000	20,000
924	1	Utilities	140,386.84	160,000	150,000	150,000

			2020 Estimated			
	Account Number	Account Description	2019 Actual Amount 202	20 Amended Budget	Amount	2021 Budget
	929	Matching Funds (Tri-Party)	156,158.56	160,000	90,000	160,000
	930	Contracted Repairs	92,324.64	25,000	5,000	35,000
	931	Equipment - Contracted R&M	39,209.25	60,000	60,000	60,000
	933	Office Equipment - Contracted R&M	2,449.31	2,000	2,000	2,000
	934	Building & Grounds - Contracted R&M	65,604.06	86,000	75,000	45,000
	937	Property & Liability Insurance	43,886.83	45,000	50,000	50,000
	946	Engineering	23,690.40	65,000	50,000	20,000
	947	Consultant Services	-	-	9,000	3,000
	948	Computer Services	8,107.70	8,000	12,000	8,000
	956	Miscellaneous Expense	3,645.00	3,000	1,000	3,000
	957	Prior Years' Tax Refunds/Write-offs	1,159.71	4,000	2,500	2,500
	977.00	Equipment Capitalize	941.84	3,000	3,000	103,000
	977.01	Equipment Non - Capitalize	9,051.17	10,000	10,000	10,000
	978	Vehicle Purchases	-	46,000	42,500	-
	995.07	Transfers Out Pension Obligation Bond Debt - R	201,449.82	201,174	181,092	171,858
	995.08	Transfers Out Pension Obligation Bond Debt - A	105,698.99	105,554	117,592	125,253
	995.31	Transfers Out Central Services	-	488,945	488,945	630,000
		Activity Total: 446 - Road	4,585,437.38	5,474,094	4,677,258	4,821,973
		EXPENSES Total	4,585,437.38	5,474,094	4,677,258	4,821,973
		5 105V5NU5 - 7 1 1 004 - D 1 5 1		- 101		
		Fund REVENUE Total: 204 - Road Fund	4,602,840.61	5,484,572	4,717,127	4,847,879
		Fund EXPENSE Total: 204 - Road Fund	4,585,437.38	5,474,094	4,677,258	4,821,973
		Fund Total: 204 - Road Fund	17,403.23	10,478	39,869	25,906
	05 - Public Safety					
REVENUE						
Activity						
	403	Current Property Taxes	22,420,564.23	23,275,000	23,350,000	24,165,000
	480	Liquor License Rebates	18,586.15	17,000	19,000	18,000
	501.01	Federal Grants Police	25,930.69	25,000	5,000	-

	Account Number	Account Description	2019 Actual Amount 2020	Amended Budget	2020 Estimated Amount	2021 Budget
	501.02	Federal Grants Fire	2,250.00	50,000	321,000	
	573		42,620.07	40,000	,	40,000
	577	Local Community Stabilization Share Tax			40,000	
		911 Funds	12,644.00	14,000	14,000	14,000
	578	Act 302 Funds	11,806.07	12,000	12,000	12,000
	626.00	Charges for Services Charges for Services	268,286.55	240,000	250,000	290,000
	626.02	Charges for Services Labor Repayments	93,724.08	50,000	50,000	50,000
	626.06	Charges for Services PBT Revenue	15,350.00	18,000	8,000	8,000
	638	EMS Transport Fees	1,005,149.54	1,000,000	1,050,000	1,000,000
	655	Forfeitures	688.36	-	-	-
	671	Other Revenue	20,183.82	10,000	30,000	10,000
	674.01	Donations/Fundraising Animal Welfare	280.00	-	1,000	-
	676.02	Reimbursements O.W.I.	48,844.53	40,000	47,000	40,000
	687	Rebates	-	-	-	230,000
	692	Other Financing Source	-	-	322,452	-
	693	Sale of Assets	45,168.20	25,000	33,000	25,000
	699.03	Transfers In General Fund	5,300,000.00	6,668,689	8,900,000	10,600,000
		Activity Total: 000 - Revenues	29,332,076.29	31,484,689	34,452,452	36,502,000
		REVENUES Total	29,332,076.29	31,484,689	34,452,452	36,502,000
EXPENSES						
Activity	: 301 - Police					
	702	Salaries & Wages	6,348,764.09	6,727,830	6,425,000	6,373,380
	709	Social Security & Medicare Taxes (FICA)	484,127.15	514,150	491,500	487,230
	716	Retirement Plans DC	170,366.99	212,220	200,000	209,540
	717	Retirement Plans DB	1,332,462.16	1,332,462	1,273,203	1,504,857
	718	Life & Health Insurance	1,550,383.50	1,688,030	1,567,000	1,569,320
	718.01	Life & Health Insurance HRA Transfers (A)	186,680.00	203,000	182,000	177,000
	718.02	Life & Health Insurance Refund	(460,995.86)	(40,000)	(675,000)	-
	724	Other Fringe Benefits	6,915.80	8,000	3,000	3,000
	725	Workers Compensation	123,018.72	141,760	120,000	122,020
		•				

 Account Number	Account Description	2019 Actual Amount	2020 Amended Budget	2020 Estimated Amount	2021 Budget
					_
726	Sick Pay Accrual	106,064.42	110,000	110,000	110,000
727	Retiree Health Savings	36,065.83	42,500	39,000	40,000
741	Uniforms	84,230.77	80,000	85,000	85,000
751	Misc. Operating Supplies	12,361.31	12,000	12,000	12,000
752	Office Supplies	6,919.66	7,500	7,500	7,500
759	Fuel	101,583.06	110,000	100,000	110,000
764	Range Supplies	4,022.08	6,000	6,000	6,000
765	Dog Food & Supplies	3,286.40	4,000	4,000	-
779	Equipment - R&M Supplies	6,413.90	6,000	6,000	6,000
791	Dues & Subscriptions	15,153.06	11,000	15,000	15,000
804	Legal Fees	26,590.30	50,000	25,000	50,000
806	Veterinarian Fees	355.07	1,500	1,500	1,500
807	Employment Consultation	15,567.98	5,000	7,000	5,000
808	Medical Services	2,011.00	1,000	1,000	1,000
810	Prisoner Care	915.99	1,000	1,000	1,000
850	Communications	30,002.24	30,000	30,000	30,000
861	Meals and Mileage Reimb	2,504.84	10,000	10,000	10,000
862	Repair Parts	57,109.40	70,000	65,000	65,000
863	Vehicle Contracted Maintenance	178,457.17	145,000	175,000	175,000
874	Retiree Health & Life	1,255,635.13	1,252,000	1,265,000	1,265,000
874.02	Retiree Health & Life HRA Transfers (retiree)	71,744.00	75,000	81,000	79,000
900	Printing & Publishing	877.00	3,000	3,000	3,000
911	Training and Conferences	45,322.80	40,000	40,000	40,000
911.02	Training and Conferences Act 302 Funds	12,310.10	15,000	15,000	15,000
931	Equipment - Contracted R&M	21,035.30	12,000	12,000	12,000
933	Office Equipment - Contracted R&M	3,458.69	3,000	3,000	3,000
937	Property & Liability Insurance	296,620.45	315,000	300,000	300,000
947	Consultant Services	-	-	33,500	4,000
948	Computer Services	120,181.82	90,000	120,000	100,000

	Account Number	Account Description	2010 Actual Amount	2020 Amended Budget	2020 Estimated Amount	2021 Budget
	Account Number	Account Description	2017 Actual Amount	2020 Ameriaea Baaget	Amount	2021 Budget
	956	Miscellaneous Expense	33,419.58	7,000	15,000	15,000
	977.00	Equipment Capitalize	9,854.92	10,000	15,000	31,000
	977.01	Equipment Non - Capitalize	18,905.25	23,000	50,000	20,000
	978	Vehicle Purchases	132,130.10	204,000	173,000	130,000
	995.06	Transfers Out Retiree Health Care Fund	-	-	810,682	810,682
	995.07	Transfers Out Pension Obligation Bond Debt - R	1,434,397.36	1,432,435	1,297,040	1,238,546
	995.08	Transfers Out Pension Obligation Bond Debt - A	793,364.14	792,279	837,843	889,003
	995.31	Transfers Out Central Services	-	1,025,681	1,025,681	1,595,000
		Activity Total: 301 - Police	14,680,593.67	16,789,347	16,383,449	17,726,578
Activity:	325 - Dispatch					
	702	Salaries & Wages	772,983.67	815,820	745,000	809,310
	709	Social Security & Medicare Taxes (FICA)	58,869.21	62,440	57,000	61,940
	716	Retirement Plans DC	43,006.11	46,000	44,000	49,870
	717	Retirement Plans DB	92,599.24	92,600	88,363	103,428
	718	Life & Health Insurance	268,026.14	282,380	284,000	278,120
	718.01	Life & Health Insurance HRA Transfers (A)	33,952.00	37,000	35,000	35,000
	718.02	Life & Health Insurance Refund	(55,258.12)	-	(88,500)	-
	724	Other Fringe Benefits	1,231.25	1,000	500	500
	725	Workers Compensation	385.83	600	600	410
	726	Sick Pay Accrual	4,523.52	6,000	6,000	6,000
	727	Retiree Health Savings	12,500.00	12,500	11,500	15,000
	741	Uniforms	7,959.00	8,000	10,000	10,000
	751	Misc. Operating Supplies	338.51	500	500	500
	850	Communications	839.68	3,500	3,500	3,500
	874	Retiree Health & Life	72,468.24	74,000	75,000	77,000
	874.02	Retiree Health & Life HRA Transfers (retiree)	8,864.00	9,700	11,000	10,300
	911.01	Training and Conferences 911 Funds	11,310.32	15,000	15,000	15,000
	947	Consultant Services	-	-	3,500	750
	948	Computer Services	11,095.38	10,000	52,000	15,000

	Account Number	Account Description	2019 Actual Amount 2020) Amended Budget	2020 Estimated Amount	2021 Budget
	956	Miscellaneous Expense	3,248.26	1,000	3,000	3,000
	977.00	Equipment Capitalize	1,456.80	1,000	1,000	5,000
	977.01	Equipment Non - Capitalize	6,541.42	2,500	2,500	5,000
	995.06	Transfers Out Retiree Health Care Fund	-	-	47,250	47,250
	995.07	Transfers Out Pension Obligation Bond Debt - R	115,025.36	114,868	104,069	99,620
	995.08	Transfers Out Pension Obligation Bond Debt - A	39,792.55	39,738	44,097	46,606
	995.31	Transfers Out Central Services		90,441	90,441	205,000
		Activity Total: 325 - Dispatch	1,511,758.37	1,726,587	1,646,320	1,903,104
Activity:	336 - Fire					
	702	Salaries & Wages	5,827,096.84	6,225,770	5,925,000	5,968,200
	709	Social Security & Medicare Taxes (FICA)	445,762.75	475,850	453,000	455,920
	716	Retirement Plans DC	299,205.83	346,120	330,000	364,320
	717	Retirement Plans DB	1,117,141.04	1,117,141	1,041,074	1,218,884
	718	Life & Health Insurance	1,358,855.48	1,465,160	1,380,000	1,428,970
	718.01	Life & Health Insurance HRA Transfers (A)	169,840.00	180,000	163,000	161,200
	718.02	Life & Health Insurance Refund	(413,621.84)	(40,000)	(618,000)	-
	724	Other Fringe Benefits	4,416.57	6,000	2,500	2,500
	725	Workers Compensation	165,102.42	182,250	162,000	157,860
	726	Sick Pay Accrual	82,316.52	105,000	90,000	90,000
	727	Retiree Health Savings	58,077.44	62,500	62,500	65,000
	741	Uniforms	38,204.85	40,000	40,000	40,000
	751	Misc. Operating Supplies	17,016.05	12,000	18,000	18,000
	752	Office Supplies	3,915.71	5,000	5,000	5,000
	754	Extinguisher Maintenance	4,516.88	4,500	4,500	4,500
	759	Fuel	51,542.01	55,000	55,000	55,000
	760	Medical Supplies	35,496.79	36,000	36,000	36,000
	763	Tools	526.68	1,500	1,500	1,500
	776	Grounds - R&M Supplies	726.30	1,500	1,500	1,500
	777	Buildings - R&M Supplies	9,880.70	15,000	15,000	15,000

 Account Number	Account Description	2019 Actual Amount 2	2020 Amended Budget	2020 Estimated Amount	2021 Budget
779	Equipment - R&M Supplies	16,916.05	7,000	12,000	32,000
791	Dues & Subscriptions	14,655.97	12,000	12,000	12,000
804	Legal Fees	51,940.23	100,000	20,000	80,000
807	Employment Consultation	10,060.16	25,000	10,000	25,000
808	Medical Services	10,501.30	15,000	15,000	15,000
824	Medical Billing Service	46,470.74	40,000	50,000	3,000
850	Communications	29,712.49	60,000	60,000	60,000
861	Meals and Mileage Reimb	3,272.13	7,000	7,000	7,000
862	Repair Parts	112,328.81	80,000	100,000	100,000
863	Vehicle Contracted Maintenance	169,948.04	120,000	120,000	120,000
874	Retiree Health & Life	1,170,521.23	1,165,000	1,223,000	1,265,000
874.02	Retiree Health & Life HRA Transfers (retiree)	78,160.00	85,000	91,000	89,500
911	Training and Conferences	32,609.57	35,000	30,000	30,000
919	HHW Events / Disposal Costs	-	500	500	500
924	Utilities	75,780.44	87,000	115,000	115,000
931	Equipment - Contracted R&M	28,631.45	30,000	30,000	30,000
933	Office Equipment - Contracted R&M	1,177.14	1,000	1,000	1,000
934	Building & Grounds - Contracted R&M	69,340.11	187,500	230,000	74,500
937	Property & Liability Insurance	108,579.33	115,000	111,000	111,000
947	Consultant Services	-	-	29,500	3,500
948	Computer Services	36,126.34	30,000	50,000	30,000
956	Miscellaneous Expense	29,481.33	7,500	7,500	25,000
977.00	Equipment Capitalize	52,846.32	10,000	440,000	70,500
977.01	Equipment Non - Capitalize	75,444.85	100,000	75,000	44,500
978	Vehicle Purchases	88,692.00	250,000	748,000	525,000
991	Principal Payments	115,891.21	277,074	277,074	286,244
992	Interest	9,241.90	18,655	18,655	9,485
995.06	Transfers Out Retiree Health Care Fund	-	-	642,068	642,068
995.07	Transfers Out Pension Obligation Bond Debt - R	1,346,729.40	1,344,887	1,221,193	1,166,307

						2020 Estimated	
	Account Number	Account Description		2019 Actual Amount 202	0 Amended Budget	Amount	2021 Budget
	995.08	Transfers Out Pension	Obligation Bond Debt - A	521,033.81	520,321	524,460	556,938
	995.31	Transfers Out Central S	=	-	702,567	702,567	1,110,000
			Activity Total: 336 - Fire	13,582,111.37	15,729,295	16,141,091	16,729,396
Activity:	345 - Unalloca	ted Public Safety	,	-,,	-, ,	., . ,	., .,
,	957	Prior Years' Tax Refund	ds/Write-offs	10,088.63	35,000	15,000	15,000
		Activity Total: 345 - U	nallocated Public Safety	10,088.63	35,000	15,000	15,000
		-	EXPENSES Total	29,784,552.04	34,280,229	34,185,860	36,374,078
		Fund REVENUE	Total: 205 - Public Safety	29,332,076.29	31,484,689	34,452,452	36,502,000
		Fund EXPENSE	Total: 205 - Public Safety	29,784,552.04	34,280,229	34,185,860	36,374,078
		Fund T	otal: 205 - Public Safety	(452,475.75)	(2,795,540)	266,592	127,922
und: 20 REVENUES	8 - Senior Services						
Activity:	000 - Revenue	es					
	403	Current Property Taxes	3	877,974.93	910,000	915,000	945,000
	501.03	Federal Grants Other		39,977.21	55,000	30,000	30,000
	501.04	Federal Grants Meals		32,292.55	25,000	25,000	25,000
	573	Local Community Stabi	lization Share Tax	1,669.11	1,500	1,500	1,500
	602	Program Fees		361,212.77	330,000	360,000	360,000
	603	Travel Fees		40,797.00	50,000	30,000	30,000
	604	Meals on Wheels Fees		19,848.00	32,000	18,000	18,000
	605	Adult Day Services		118,786.00	125,000	135,000	135,000
	631	SMART Revenue		135,736.50	190,000	100,000	100,000
	632	SMART Transport Fees		10,816.20	18,000	10,000	10,000
	671	Other Revenue		2,713.80	3,000	5,000	3,000
	674	Donations/Fundraising		22,595.00	20,000	25,000	20,000
	687	Rebates		<u> </u>		-	7,500
		Activi	ty Total: 000 - Revenues	1,664,419.07	1,759,500	1,654,500	1,685,000
			REVENUES Total	1,664,419.07	1,759,500	1,654,500	1,685,000

					2020 Estimated		
	Account Number	Account Description	2019 Actual Amount 2020 A	mended Budget	Amount	2021 Budget	
EXPENSES							
Activity	: 752 - Senior Se	rvices					
	702	Salaries & Wages	718,584.75	744,710	725,000	747,130	
	709	Social Security & Medicare Taxes (FICA)	54,275.85	56,950	55,500	57,160	
	716	Retirement Plans DC	32,623.82	33,970	33,300	34,260	
	717	Retirement Plans DB	12,272.18	12,272	11,571	13,598	
	718	Life & Health Insurance	174,801.60	179,970	202,000	211,430	
	718.01	Life & Health Insurance HRA Transfers (A)	21,888.00	22,500	23,500	23,500	
	718.02	Life & Health Insurance Refund	(27,618.54)	-	(48,000)	-	
	724	Other Fringe Benefits	900.00	1,000	250	250	
	725	Workers Compensation	6,616.77	7,000	6,000	5,050	
	726	Sick Pay Accrual	2,813.48	4,000	3,500	3,500	
	727	Retiree Health Savings	12,500.00	12,500	12,500	12,500	
	751	Misc. Operating Supplies	16,433.52	16,000	16,000	16,000	
	752	Office Supplies	2,683.28	4,000	3,000	3,000	
	759	Fuel	6,833.74	8,000	7,000	7,000	
	776	Grounds - R&M Supplies	2,113.62	2,000	2,000	2,000	
	777	Buildings - R&M Supplies	738.83	1,000	1,000	1,000	
	779	Equipment - R&M Supplies	3,620.49	2,500	2,500	2,500	
	791	Dues & Subscriptions	2,631.19	2,500	2,500	2,500	
	804	Legal Fees	1,101.93	1,500	1,500	1,500	
	808	Medical Services	275.00	1,000	1,000	1,000	
	812	Contracted Services	100,377.88	100,000	100,000	100,000	
	830	Bank and Advisor Fees	23,046.97	22,000	24,000	25,000	
	834	Minor Home Repair Program	34,304.00	50,000	25,000	25,000	
	835	Nutrition Program	22,345.84	24,000	24,000	24,000	
	845.02	Adult Day Services Supplies	1,485.48	2,500	2,000	2,000	
	845.03	Adult Day Services Nutrition	7,076.33	8,000	7,000	7,000	
	845.04	Adult Day Services Contracted Services	14,484.00	16,000	15,000	15,000	

				2020 Estimated	
Account Number	Account Description	2019 Actual Amount 2020) Amended Budget	Amount	2021 Budget
850	Communications	4,978.65	5,000	5,000	5,000
851	Postage	15,876.41	20,000	12,000	12,000
860	Transportation	50,568.47	55,000	35,000	50,000
861	Meals and Mileage Reimb	1,181.36	1,000	1,000	1,000
866	Day Trips Extended Travel	17,787.32	22,000	22,000	22,000
874	Retiree Health & Life	158.40	175	175	175
880	Community Promotion	2,050.50	1,500	2,500	1,500
900	Printing & Publishing	15,421.22	4,000	4,000	4,000
911	Training and Conferences	200.00	1,000	1,000	1,000
924	Utilities	65,044.34	86,000	75,000	75,000
931	Equipment - Contracted R&M	3,984.75	6,000	5,000	5,000
933	Office Equipment - Contracted R&M	2,115.55	2,000	2,000	2,000
934	Building & Grounds - Contracted R&M	168,927.23	148,000	148,000	160,000
937	Property & Liability Insurance	18,921.12	20,000	20,000	20,000
947	Consultant Services	-	-	11,000	5,500
948	Computer Services	23,528.16	20,000	30,000	20,000
956	Miscellaneous Expense	2,058.50	2,500	2,500	2,500
957	Prior Years' Tax Refunds/Write-offs	394.57	1,500	1,000	1,000
977.00	Equipment Capitalize	5,523.36	20,000	5,000	10,000
977.01	Equipment Non - Capitalize	7,707.27	5,000	5,000	15,000
978	Vehicle Purchases	-	-	-	35,000
995.07	Transfers Out Pension Obligation Bond Debt - R	7,461.10	7,451	7,056	6,408
995.08	Transfers Out Pension Obligation Bond Debt - A	13,056.93	13,039	12,347	12,817
995.31	Transfers Out Central Services	-	221,972	221,972	375,000
	Activity Total: 752 - Senior Services	1,676,155.22	1,999,009	1,887,171	2,184,778
	EXPENSES Total	1,676,155.22	1,999,009	1,887,171	2,184,778
	Fund REVENUE Total: 208 - Senior Services	1,664,419.07	1,759,500	1,654,500	1,685,000
	Fund EXPENSE Total: 208 - Senior Services	1,676,155.22	1,999,009	1,887,171	2,184,778

Account Number		Account Description	2019 Actual Amount 2020	Amended Budget	2020 Estimated Amount	2021 Budget
		and the second party	2017 Actual Amount 2020 Amounted Budget			
		Fund Total: 208 - Senior Services	(11,736.15)	(239,509)	(232,671)	(499,778)
Fund: 21	7 - Village Police		, ,	, ,	, ,	,
REVENUES						
Activity:	000 - Revenues					
	403	Current Property Taxes	429,651.15	475,000	475,000	495,000
		Activity Total: 000 - Revenues	429,651.15	475,000	475,000	495,000
		REVENUES Total	429,651.15	475,000	475,000	495,000
EXPENSES						
Activity:	301 - Police					
	702	Salaries & Wages	328,457.04	340,000	342,000	347,000
	709	Social Security & Medicare Taxes (FICA)	25,126.96	26,010	26,150	26,540
	717	Retirement Plans DB	4,462.61	4,463	4,208	4,533
	718	Life & Health Insurance	3,474.42	3,600	3,600	300
	724	Other Fringe Benefits	281.25	300	-	-
	725	Workers Compensation	6,785.63	7,510	7,510	6,940
	726	Sick Pay Accrual	5,672.48	4,000	4,000	4,000
	741	Uniforms	5,006.90	4,000	5,000	5,000
	751	Misc. Operating Supplies	2,659.64	1,500	2,000	2,000
	850	Communications	1,909.78	5,000	5,000	5,000
	860	Transportation	14,930.38	15,000	15,000	15,000
	874	Retiree Health & Life	356.40	400	400	400
	924	Utilities	2,698.73	4,000	4,000	4,000
	930	Contracted Repairs	4,520.37	1,000	1,000	7,500
	937	Property & Liability Insurance	2,769.00	3,500	3,500	3,500
	948	Computer Services	-	-	1,500	1,500
	956	Miscellaneous Expense	947.03	100	1,000	1,000
	977.01	Equipment Non - Capitalize	6,022.53	2,500	5,000	5,000
	978	Vehicle Purchases	27,719.00	9,000	30,000	9,000
	995.07	Transfers Out Pension Obligation Bond Debt - R	7,461.10	7,451	7,056	6,408

	Account Number	Account Description		2019 Actual Amount 2020	Amondod Pudgot	2020 Estimated Amount	2021 Budget
	Account Number	Account Description		2019 Actual Amount 2020	Amended budget	Amount	2021 Budget
	995.31	Transfers Out Central	Services	-	35,380	35,380	40,000
		Ac	tivity Total: 301 - Police	451,261.25	474,714	503,304	494,621
			EXPENSES Total	451,261.25	474,714	503,304	494,621
		Fund REVENUE	Total: 217 - Village Police	429,651.15	475,000	475,000	495,000
		Fund EXPENSE	Total: 217 - Village Police	451,261.25	474,714	503,304	494,621
		Fund T	otal: 217 - Village Police	(21,610.10)	286	(28,304)	379
Fund: 218	3 - Village Fire						
REVENUES							
Activity:	000 - Revenues						
	403	Current Property Taxes	S	122,068.87	146,000	146,000	150,000
		Activi	ty Total: 000 - Revenues	122,068.87	146,000	146,000	150,000
			REVENUES Total	122,068.87	146,000	146,000	150,000
EXPENSES							
Activity:	336 - Fire						
	702	Salaries & Wages		64,989.15	63,470	63,470	64,740
	709	Social Security & Medic	care Taxes (FICA)	4,971.66	4,860	4,860	4,950
	718	Life & Health Insuranc	e	342.54	720	-	-
	724	Other Fringe Benefits		56.25	60	-	-
	725	Workers Compensation	1	1,915.00	1,880	1,880	1,740
	726	Sick Pay Accrual		(27.10)	500	500	500
	741	Uniforms		1,436.08	750	875	750
	751	Misc. Operating Suppli	es	2,231.70	2,000	2,000	2,000
	777	Buildings - R&M Suppli	es	72.10	500	500	500
	791	Dues & Subscriptions		-	100	-	-
	850	Communications		2,775.68	6,000	6,000	6,000
	860	Transportation		3,503.35	3,000	3,000	3,000
	924	Utilities		2,698.86	4,500	4,500	4,500
	930	Contracted Repairs		5,206.43	1,500	1,500	8,000

Account Number Account Description 2019 Actual Amount 2020 Amended Budget Amount 937 Property & Liability Insurance 7,630.00 14,000 22,000 956 Miscellaneous Expense 1,293.03 2,000 1,500	2021 Budget 10,000 1,500 5,000 20,000
956 Miscellaneous Expense 1,293.03 2,000 1,500	1,500 5,000
•	5,000
977.01 Equipment Non - Capitalize 4,710.05 2,500 2,500	20,000
978 Vehicle Purchases - 20,000 -	
995.31 Transfers Out Central Services - 16,957 16,957	15,000
Activity Total: 336 - Fire 103,804.78 145,297 132,042	148,180
EXPENSES Total 103,804.78 145,297 132,042	148,180
Fund REVENUE Total: 218 - Village Fire 122,068.87 146,000 146,000	150,000
Fund EXPENSE Total: 218 - Village Fire 103,804.78 145,297 132,042	148,180
Fund Total: 218 - Village Fire 18,264.09 703 13,958	1,820
Fund: 220 - Lake Improvement	
REVENUES	
Activity: 000 - Revenues	
445.01 Penalty/Interest on Taxes Island Lk 155.99 - 150	-
445.02 Penalty/Interest on Taxes Upper Long Lk 131.99 - 100	-
Penalty/Interest on Taxes Lower Long Lk 226.52 - 150	-
445.04 Penalty/Interest on Taxes Forest Lk 61.14 - 50	-
445.05 Penalty/Interest on Taxes Meadow Lk 17.05 - 25	-
445.06 Penalty/Interest on Taxes Wabeek Lk 9.51 - 25	-
445.07 Penalty/Interest on Taxes Orange Lk 21.10 - 25	-
445.08 Penalty/Interest on Taxes Gilbert Lake 17.90 - 25	-
450.01 Assessments Island Lk 63,367.31 63,367 63,367	63,367
450.02 Assessments Upper Long Lk 81,088.53 81,089 72,269	72,269
450.03 Assessments Lower Long Lk 103,223.19 103,223 103,223	103,223
450.04 Assessments Forest Lk 35,009.56 35,010 35,010	35,010
450.05 Assessments Meadow Lk 15,240.02 15,240 15,240	15,240
450.06 Assessments Wabeek Lk 11,000.27 13,737 13,500	13,500
450.07 Assessments Orange Lk 18,499.84 18,500 18,500	18,500

Activity: 0403 - Gilbert Lake

	Account Number	Account Description	2019 Actual Amount 2020	Amended Rudget	2020 Estimated Amount	2021 Budget
	Account Number	Account Description	2017 Notadi Amount 2020	Amended Budget	Amount	2021 Badget
	450.08	Assessments Gilbert Lk	12,400.00	12,400	12,400	16,350
	671.04	Other Revenue Marine Patrol	299.00	1,500	3,000	3,000
	676.03	Reimbursements W Blmfld Reimb Up Long Lk	39,625.16	40,000	40,000	40,000
		Activity Total: 000 - Revenues	380,394.08	384,066	377,059	380,459
		REVENUES Total	380,394.08	384,066	377,059	380,459
EXPENSES						
Activity:	0285 - Island L	Lake				
	831	Contracted Services-Lakes	72,989.94	75,489	75,489	77,136
		Activity Total: 0285 - Island Lake	72,989.94	75,489	75,489	77,136
Activity:	0288 - Upper L	ong Lake				
	831	Contracted Services-Lakes	101,946.02	120,330	120,330	108,726
	838	Marine Patrol	-	1,500	1,500	1,500
		Activity Total: 0288 - Upper Long Lake	101,946.02	121,830	121,830	110,226
Activity:	0301 - Lower L	ong Lake				
	831	Contracted Services-Lakes	96,249.16	102,239	102,239	98,855
		Activity Total: 0301 - Lower Long Lake	96,249.16	102,239	102,239	98,855
Activity:	0302 - Forest L	Lake				
	831	Contracted Services-Lakes	43,108.84	38,700	38,700	39,300
		Activity Total: 0302 - Forest Lake	43,108.84	38,700	38,700	39,300
Activity:	0309 - Meadov	v Lake				
	831	Contracted Services-Lakes	18,815.82	19,400	19,400	19,400
		Activity Total: 0309 - Meadow Lake	18,815.82	19,400	19,400	19,400
Activity:	0332 - Wabeek	c Lake				
	831	Contracted Services-Lakes	17,271.45	10,370	10,370	25,620
		Activity Total: 0332 - Wabeek Lake	17,271.45	10,370	10,370	25,620
Activity:	0395 - Orange	Lake				
	831	Contracted Services-Lakes	24,562.49	19,304	19,304	19,304
		Activity Total: 0395 - Orange Lake	24,562.49	19,304	19,304	19,304

	Account Number	Account Description	2019 Actual Amount	2020 Amended Budget	2020 Estimated Amount	2021 Budget
	831	Contracted Services-Lakes	16,232.49	16,470	17,750	17,750
		Activity Total: 0403 - Gilbert Lake	16,232.49	16,470	17,750	17,750
		EXPENSES Total	391,176.21	403,802	405,082	407,591
		Fund REVENUE Total: 220 - Lake Improvement	380,394.08	384,066	377,059	380,459
		Fund EXPENSE Total: 220 - Lake Improvement	391,176.21	403,802	405,082	407,591
		Fund Total: 220 - Lake Improvement	(10,782.13)	(19,736)	(28,023)	(27,132)
Fund: 249 REVENUES Activity:	9 - Building Inspect 000 - Revenues					
	627.00	Bldg Dept Fees Permits	1,465,402.05	1,425,000	1,400,000	1,400,000
	627.05	Bldg Dept Fees Plan Review	210,977.40	250,000	210,000	210,000
	627.06	Bldg Dept Fees Reg/Admin	24,840.00	25,000	25,000	25,000
	627.09	Bldg Dept Fees Sylvan Lake Permits	39,238.67	40,000	40,000	40,000
	627.10	Bldg Dept Fees Sylvan Lake Plan Review	6,705.00	6,000	10,000	6,000
	627.11	Bldg Dept Fees Sylvan Lake Reg/Admin	1,875.00	1,500	2,000	1,500
	687	Rebates	-	-	-	10,000
		Activity Total: 000 - Revenues	1,749,038.12	1,747,500	1,687,000	1,692,500
		REVENUES Total	1,749,038.12	1,747,500	1,687,000	1,692,500
EXPENSES Activity:	371 - Building I	nspection				
	702	Salaries & Wages	740,234.63	776,420	750,000	804,430
	709	Social Security & Medicare Taxes (FICA)	55,319.18	59,350	57,400	61,530
	716	Retirement Plans DC	48,618.84	51,550	50,000	59,640
	717	Retirement Plans DB	76,980.09	76,980	71,883	83,649
	718	Life & Health Insurance	233,804.90	250,300	237,000	257,720
	718.01	Life & Health Insurance HRA Transfers (A)	28,064.00	30,500	25,000	25,000
	718.02	Life & Health Insurance Refund	(47,864.70)	-	(72,000)	-
	724	Other Fringe Benefits	562.50	1,000	250	250

Account Number	Account Description	2019 Actual Amount 20	020 Amended Budget	2020 Estimated Amount	2021 Budget
725	Workers Compensation	3,050.72	3,230	3,000	3,060
726	Sick Pay Accrual	13,472.97	10,000	10,000	10,000
727	Retiree Health Savings	13,269.20	13,750	14,500	16,250
751	Misc. Operating Supplies	2,858.90	2,500	2,500	2,500
752	Office Supplies	3,639.27	3,500	3,500	3,500
759	Fuel	10,697.86	12,000	12,000	12,000
791	Dues & Subscriptions	3,460.00	2,500	2,500	2,500
804	Legal Fees	-	5,000	3,000	3,000
809	Fees for Service	-	1,000	-	-
812	Contracted Services	14,743.75	20,000	20,000	-
850	Communications	4,006.49	3,500	3,500	3,500
861	Meals and Mileage Reimb	378.78	3,000	1,000	1,000
862	Repair Parts	5,006.53	4,000	4,000	4,000
863	Vehicle Contracted Maintenance	14,448.36	15,000	15,000	15,000
874	Retiree Health & Life	61,179.04	58,000	72,000	82,000
874.02	Retiree Health & Life HRA Transfers (retiree)	-	-	1,750	3,000
900	Printing & Publishing	-	-	2,000	2,000
911	Training and Conferences	4,655.93	2,000	2,000	2,000
933	Office Equipment - Contracted R&M	4,575.67	4,000	4,000	4,000
934	Building & Grounds - Contracted R&M	-	3,000	3,000	3,000
937	Property & Liability Insurance	15,841.09	15,000	18,000	18,000
940	Rent and Leases	75,000.00	75,000	75,000	75,000
947	Consultant Services	19,699.91	35,000	10,000	7,000
948	Computer Services	87,739.75	25,000	30,000	25,000
956	Miscellaneous Expense	5,877.28	1,000	1,000	1,000
977.00	Equipment Capitalize	2,398.63	4,000	4,000	4,000
977.01	Equipment Non - Capitalize	6,463.53	7,500	7,500	7,500
978	Vehicle Purchases	-	-	-	35,000
995.07	Transfers Out Pension Obligation Bond Debt - R	82,072.15	81,960	73,495	69,326

Appendix - Line Item Budget

	Account Number	Account Description	2019 Actual Amount 2020) Amended Budget	2020 Estimated Amount	2021 Budget
	995.08	Transfers Out Pension Obligation Bond Debt - A	46,631.91	46,568	47,037	48,936
	995.31	Transfers Out Central Services		190,710	190,710	250,000
	773.31	Activity Total: 371 - Building Inspection	1,636,887.16	1,893,818	1,755,525	2,005,291
		EXPENSES Total	1,636,887.16	1,893,818	1,755,525	2,005,291
		EM ENGLO TOTAL	1,030,007.10	1,073,010	1,700,020	2,003,271
		Fund REVENUE Total: 249 - Building Inspection	1,749,038.12	1,747,500	1,687,000	1,692,500
		Fund EXPENSE Total: 249 - Building Inspection	1,636,887.16	1,893,818	1,755,525	2,005,291
		Fund Total: 249 - Building Inspection	112,150.96	(146,318)	(68,525)	(312,791)
Fund: 262	2 - Federal Forfeiture		,	(,,	(***,*****,	(, ,
REVENUES						
Activity:	000 - Revenues					
	501.01	Federal Grants Police	155,282.23	30,000	-	-
		Activity Total: 000 - Revenues	155,282.23	30,000	-	-
		REVENUES Total	155,282.23	30,000	-	-
EXPENSES						
Activity:	301 - Police					
	911	Training and Conferences	6,000.00	11,000	-	10,000
	948	Computer Services	-	5,000	-	-
	977.00	Equipment Capitalize	-	40,000	1,000	-
	977.01	Equipment Non - Capitalize	-	20,000	10,000	10,000
	978	Vehicle Purchases	-	-	43,000	-
		Activity Total: 301 - Police	6,000.00	76,000	54,000	20,000
		EXPENSES Total	6,000.00	76,000	54,000	20,000
		Fund REVENUE Total: 262 - Federal Forfeitures	155,282.23	30,000	-	-
		Fund EXPENSE Total: 262 - Federal Forfeitures	6,000.00	76,000	54,000	20,000
		Fund Total: 262 - Federal Forfeitures	149,282.23	(46,000)	(54,000)	(20,000)

Fund: 265 - Drug Law Enforcement

REVENUES

	Account Number	Account Description	2010 Actual Amount	2020 Amended Budget	2020 Estimated Amount	2021 Budget
	Account Number	Account Description	2017 Actual Amount	2020 Amended budget	Amount	2021 Budget
Activity:	000 - Revenu	es				
	655	Forfeitures	54,420.20	30,000	30,000	30,000
		Activity Total: 000 - Revenue	ues 54,420.20	30,000	30,000	30,000
		REVENUES T	otal 54,420.20	30,000	30,000	30,000
EXPENSES						
Activity:	346 - Drug Er	nforcement				
	765	Dog Food & Supplies	-	-	10,000	5,000
	911	Training and Conferences	-	10,000	5,000	5,000
	956	Miscellaneous Expense	12,279.41	15,000	15,000	5,000
	977.00	Equipment Capitalize	9,186.98	10,000	10,000	10,000
	977.01	Equipment Non - Capitalize	4,790.98	60,000	42,000	75,000
	978	Vehicle Purchases	23,340.00	-	-	-
		Activity Total: 346 - Drug Enforcement	ent 49,597.37	95,000	82,000	100,000
		EXPENSES T	otal 49,597.37	95,000	82,000	100,000
		Fund REVENUE Total: 265 - Drug Law Enforcem	sent 54,420.20	30,000	30,000	30,000
		Fund EXPENSE Total: 265 - Drug Law Enforcem	ent 49,597.37	95,000	82,000	100,000
		Fund Total: 265 - Drug Law Enforcement	ent 4,822.83	(65,000)	(52,000)	(70,000)
Fund: 296	6 - Safety Path					
REVENUES						
Activity:	000 - Revenu	es				
	403	Current Property Taxes	1,742,194.19	1,820,000	1,815,000	1,875,000
	573	Local Community Stabilization Share Tax	3,312.16	3,000	3,000	3,000
		Activity Total: 000 - Reven	ues 1,745,506.35	1,823,000	1,818,000	1,878,000
		REVENUES T	otal 1,745,506.35	1,823,000	1,818,000	1,878,000
EXPENSES						
Activity:	444 - Safety F	Paths				
	702	Salaries & Wages	36,653.66	35,800	35,800	36,520
	709	Social Security & Medicare Taxes (FICA)	2,789.65	2,740	2,740	2,790

						2020 Estimated	
	Account Number	Account Description		2019 Actual Amount 2020	Amended Budget	Amount	2021 Budget
	716	Retirement Plans DC		3,476.20	3,580	3,580	3,650
	717	Retirement Plans DB		4,834.50	4,835	4,909	6,593
	718	Life & Health Insurance		10,372.78	12,890	9,500	12,450
	718.01	Life & Health Insurance	HRA Transfers (A)	1,440.00	1,500	1,500	1,500
	725	Workers Compensation		-	840	840	200
	726	Sick Pay Accrual		800.49	500	1,000	1,000
	727	Retiree Health Savings		1,250.00	1,250	1,250	1,250
	775	Repair & Maintenance S	Supplies	1,614.51	3,500	2,500	2,500
	930	Contracted Repairs		841,516.03	1,320,000	100,000	2,500,000
	932	System - Contracted R&	kΜ	68,074.17	350,000	100,000	233,000
	946	Engineering		211,240.48	250,000	300,000	600,000
	956	Miscellaneous Expense		1,358.57	1,500	2,000	1,500
	957	Prior Years' Tax Refund	s/Write-offs	784.36	2,000	1,500	1,500
	978	Vehicle Purchases		40,095.00	-	-	-
	995.08	Transfers Out Pension (Obligation Bond Debt - A	8,082.86	8,072	8,231	9,321
	995.31	Transfers Out Central S	ervices	-	44,499	44,499	45,000
		Activity T	otal: 444 - Safety Paths	1,234,383.26	2,043,506	619,849	3,458,774
			EXPENSES Total	1,234,383.26	2,043,506	619,849	3,458,774
		E L DEVENUE	T. I. 007 . 0.5 I. D. II.				1.070.000
		Fund REVENUE	Total: 296 - Safety Path	1,745,506.35	1,823,000	1,818,000	1,878,000
		Fund EXPENSE	Total: 296 - Safety Path	1,234,383.26	2,043,506	619,849	3,458,774
		Fund	Total: 296 - Safety Path	511,123.09	(220,506)	1,198,151	(1,580,774)
	198 - Cable Studio						
REVENUE							
Activity	y: 000 - Revenues						
	477	Franchise Fees		104,735.00	100,000	100,000	100,000
	484.01	Cable Fees PEG		418,954.33	400,000	400,000	400,000
	484.02	Cable Fees PEG Blmfld	Hills	53,823.90	52,000	52,000	52,000
	485	BACB		212,800.00	213,000	219,000	216,400

					2020 Estimated	
	Account Number	Account Description	2019 Actual Amount 2020	Amended Budget	Amount	2021 Budget
	626.07	Charges for Services Cable	49,280.00	50,000	50,000	50,000
	671	Other Revenue	821.04	1,200	1,000	1,000
	687	Rebates	-	- -	-	5,000
	693	Sale of Assets	1,527.50	-	3,000	· -
		Activity Total: 000 - Revenues	841,941.77	816,200	825,000	824,400
		REVENUES Total	841,941.77	816,200	825,000	824,400
EXPENSES						
Activity:	849 - Cable					
	702	Salaries & Wages	407,301.73	436,550	425,000	430,460
	709	Social Security & Medicare Taxes (FICA)	30,784.08	33,400	32,500	32,930
	716	Retirement Plans DC	14,764.88	15,210	15,000	15,510
	717	Retirement Plans DB	37,560.33	37,561	36,117	43,679
	718	Life & Health Insurance	109,565.62	115,180	114,000	116,770
	718.01	Life & Health Insurance HRA Transfers (A)	13,288.00	14,500	13,200	13,200
	718.02	Life & Health Insurance Refund	(18,756.38)	-	(28,000)	-
	724	Other Fringe Benefits	763.89	1,200	400	250
	725	Workers Compensation	5,888.36	5,310	5,800	4,680
	726	Sick Pay Accrual	1,881.62	3,000	3,000	3,000
	727	Retiree Health Savings	5,000.00	5,000	5,000	5,000
	751	Misc. Operating Supplies	1,128.64	1,500	1,500	1,500
	752	Office Supplies	980.67	1,500	1,500	1,500
	759	Fuel	424.23	500	500	500
	777	Buildings - R&M Supplies	109.45	-	-	-
	779	Equipment - R&M Supplies	-	500	-	-
	791	Dues & Subscriptions	4,271.80	4,500	6,500	4,500
	802	Audit/Accounting Fees	6,000.00	6,000	6,000	6,000
	804	Legal Fees	967.96	2,500	20,000	50,000
	812	Contracted Services	500.00	1,000	1,000	1,000
	850	Communications	1,460.16	2,000	2,000	2,000

Appendix - Line Item Budget

				2020 Estimated	
Account Number	er Account Description	2019 Actual Amount 2020) Amended Budget	Amount	2021 Budget
861	Meals and Mileage Reimb	2,172.99	2,500	2,500	2,500
862	Repair Parts	505.09	1,000	1,000	1,000
863	Vehicle Contracted Maintenance	2,525.75	2,000	2,000	2,000
874	Retiree Health & Life	10,011.24	10,000	10,000	10,000
880					
882	Community Promotion Open House	52,742.06 17,568.79	45,000 20,000	45,000	75,000
	•		•	- 12 222	12 222
886	Cable Misc	13,333.33	13,500	13,333	13,333
919	HHW Events / Disposal Costs	126,948.03	130,000	86,000	130,000
924	Utilities	15,937.23	19,000	17,000	17,000
931	Equipment - Contracted R&M	128.00	500	-	-
933	Office Equipment - Contracted R&M	278.05	500	500	500
934	Building & Grounds - Contracted R&M	36,767.51	70,000	45,000	35,000
937	Property & Liability Insurance	6,030.95	6,000	6,500	6,500
940	Rent and Leases	115,000.00	115,000	115,000	115,000
947	Consultant Services	-	-	10,500	14,000
948	Computer Services	19,751.00	18,000	18,000	18,000
956	Miscellaneous Expense	6,012.93	2,000	1,000	1,000
977.00	Equipment Capitalize	26,693.79	18,000	18,000	27,000
977.01	Equipment Non - Capitalize	5,904.46	12,000	12,000	5,000
995.07	Transfers Out Pension Obligation Bond Debt - R	29,222.66	29,183	25,870	25,633
995.08	Transfers Out Pension Obligation Bond Debt - A	33,574.97	33,529	34,690	36,119
995.31	Transfers Out Central Services	-	-	-	110,000
	Activity Total: 849 - Cable	1,144,993.87	1,234,623	1,124,910	1,377,064
	EXPENSES Total	1,144,993.87	1,234,623	1,124,910	1,377,064
	Fund REVENUE Total: 298 - Cable Studio	841,941.77	816,200	825,000	824,400
	Fund EXPENSE Total: 298 - Cable Studio	1,144,993.87	1,234,623	1,124,910	1,377,064
	Fund Total: 298 - Cable Studio	(303,052.10)	(418,423)	(299,910)	(552,664)

Fund: 301 - Campus Construction Debt

	Account Number	Account Description	2019 Actual Amount	2020 Amended Budget	2020 Estimated Amount	2021 Budget
REVENUES						
Activity:	000 - Revenues					
	403	Current Property Taxes	2,021,036.03	2,052,000	2,083,000	2,016,000
	573	Local Community Stabilization Share Tax	4,014.32	3,000	3,000	3,000
		Activity Total: 000 - Revenues	2,025,050.35	2,055,000	2,086,000	2,019,000
		REVENUES Total	2,025,050.35	2,055,000	2,086,000	2,019,000
EXPENSES						
Activity:	906 - Debt Service	ce				
	957	Prior Years' Tax Refunds/Write-offs	903.88	2,500	1,000	1,000
	991	Principal Payments	1,065,000.00	1,180,000	1,180,000	1,205,000
	992	Interest	923,550.00	869,250	869,250	809,625
	993	Paying Agent Fees	500.00	500	500	500
		Activity Total: 906 - Debt Service	1,989,953.88	2,052,250	2,050,750	2,016,125
		EXPENSES Total	1,989,953.88	2,052,250	2,050,750	2,016,125
	Fund F	REVENUE Total: 301 - Campus Construction Debt	2,025,050.35	2,055,000	2,086,000	2,019,000
	Fund I	EXPENSE Total: 301 - Campus Construction Debt	1,989,953.88	2,052,250	2,050,750	2,016,125
		Fund Total: 301 - Campus Construction Debt	35,096.47	2,750	35,250	2,875
Fund: 35	1 - Pension Obligation	n Bond Debt				
REVENUES						
Activity:	000 - Revenues					
	671	Other Revenue	225,698.46	225,390	213,429	215,551
	692.01	Other Financing Source Debt	-	-	49,995,000	-
	692.03	Other Financing Source Interest		-	3,277,527	-
	699.02	Transfers In Cable		62,709	60,560	61,753
	699.03	7.03 Transfers In General Fund		855,863	789,630	775,984
	699.04	Transfers In Road Fund	307,148.81	306,728	298,684	297,111
	699.05	Transfers In Public Safety Fund	4,250,342.62	4,244,528	4,028,702	3,997,019
	699.06	Transfers In Senior Services Fund	20,518.03	20,490	19,403	19,225

	Account Number	Account Description	2019 Actual Amount	2020 Amended Budget	2020 Estimated Amount	2021 Budget
	699.07	Transfers In Village Police	7,461.10	7.451	7.056	4 400
		Transfers In Village Police	,	,	,	6,408
	699.08	Transfers In Building Inspection Fund	128,704.06	128,528	120,532	118,262
	699.09	Transfers In Safety Path Fund	8,082.86	8,072	8,231	9,321
	699.11	Transfers In Water & Sewer Fund	350,050.16	349,571	333,373	325,075
		Activity Total: 000 - Revenues	6,217,837.24	6,209,330	59,152,127	5,825,709
		REVENUES Total	6,217,837.24	6,209,330	59,152,127	5,825,709
EXPENSES						
Activity:	906 - Debt Serv	vice				
	991	Principal Payments	3,395,000.00	3,470,000	3,470,000	4,130,000
	992	Interest	2,822,587.25	2,739,080	2,409,600	1,695,709
	993	Paying Agent Fees	250.00	250	250	250
	997.01	Other Financing Use Refunding	-	-	52,937,594	-
	997.02	Other Financing Use Interest/Issuance costs	-	-	334,933	-
		Activity Total: 906 - Debt Service	6,217,837.25	6,209,330	59,152,377	5,825,959
		EXPENSES Total	6,217,837.25	6,209,330	59,152,377	5,825,959
	Fund RI	EVENUE Total: 351 - Pension Obligation Bond Debt	6,217,837.24	6,209,330	59,152,127	5,825,709
	Fund E	XPENSE Total: 351 - Pension Obligation Bond Debt	6,217,837.25	6,209,330	59,152,377	5,825,959
		Fund Total: 351 - Pension Obligation Bond Debt	(0.01)	-	(250)	(250)
Fund: 371	1 - Library Debt		, ,		, ,	, ,
Activity:	000 - Revenues	S				
	403	Current Property Taxes	1,721,700.36	1,696,000	1,729,000	1,710,000
	573	Local Community Stabilization Share Tax	3,310.05	3,000	3,000	3,000
		Activity Total: 000 - Revenues	1,725,010.41	1,699,000	1,732,000	1,713,000
		REVENUES Total	1,725,010.41	1,699,000	1,732,000	1,713,000
EXPENSES						
Activity:	906 - Debt Serv	vice				
	957	Prior Years' Tax Refunds/Write-offs	786.93	2,500	1,000	1,000

Appendix - Line Item Budget

	A All l	Assessment Description	Account Description 2019 Actual Amount 2020 Amended Budget			2020 Estimated		
	Account Number	Account Description	on	2019 Actual Amount 202	U Amended Budget	Amount	2021 Budget	
	991	Principal Payments	S	1,450,000.00	1,485,000	1,485,000	1,530,000	
	992	Interest		235,687.50	208,150	208,150	178,000	
	993	Paying Agent Fees	;	300.00	100	300	300	
	Activity Total: 906 - Debt Service		1,686,774.43	1,695,750	1,694,450	1,709,300		
			EXPENSES Total	1,686,774.43	1,695,750	1,694,450	1,709,300	
		Fund REVEN	IUE Total: 371 - Library Debt	1,725,010.41	1,699,000	1,732,000	1,713,000	
		Fund EXPEN	ISE Total: 371 - Library Debt	1,686,774.43	1,695,750	1,694,450	1,709,300	
		Fu	ınd Total: 371 - Library Debt	38,235.98	3,250	37,550	3,700	
Fund: 8	52 - Special Asses	ssment Debt						
REVENUES	S							
Activity	y: 000 - Reven	ues						
	450	Assessments		673,479.36	600,000	600,000	700,000	
	665	Interest Earnings		181,020.07	200,000	200,000	200,000	
		Ac	ctivity Total: 000 - Revenues	854,499.43	800,000	800,000	900,000	
			REVENUES Total	854,499.43	800,000	800,000	900,000	
EXPENSES	5							
Activity	y: 906 - Debt \$	Service						
	991	Principal Payments	6	525,000.00	600,000	625,000	685,000	
	992	Interest		158,050.08	195,299	195,299	196,674	
	993	Paying Agent Fees	;	2,250.00	1,750	2,500	3,500	
		Activ	ity Total: 906 - Debt Service	685,300.08	797,049	822,799	885,174	
			EXPENSES Total	685,300.08	797,049	822,799	885,174	
		Fund REVENUE Total	: 852 - Special Assessment Debt	854,499.43	800,000	800,000	900,000	
			: 852 - Special Assessment Debt	685,300.08	797.049	822,799	885,174	
			2 - Special Assessment Debt	169,199.35	2,951	•	14,826	
		Fullu Total: 65	z - Special Assessifient Debt	109,179.35	2,901	(22,799)	14,820	

Fund: 870 - Drain-At-Large

REVENUES

	Account Number Account Description		2019 Actual Amount	2020 Amended Budget	2020 Estimated Amount	2021 Budget	
Activity:	000 - Revenues						
	403	Current Property Tax	es	411,620.16	390,000	393,000	395,000
	573	Local Community Stabilization Share Tax		845.12	1,000	1,000	1,000
	671	Other Revenue		-	-	1,887	-
		Activ	vity Total: 000 - Revenues	412,465.28	391,000	395,887	396,000
			REVENUES Total	412,465.28	391,000	395,887	396,000
EXPENSES							
Activity:	906 - Debt Service	e					
	957 Prior Years' Tax Refunds/Write-offs991 Principal Payments		nds/Write-offs	287.94	2,000	1,000	1,000
			292,259.67	299,173	299,173	309,921	
	992 Interest		82,981.42	88,019	88,019	81,496	
	993 Paying Agent Fees		590.11	750	750	750	
	Activity Total: 906 - Debt Service		376,119.14	389,942	388,942	393,167	
			EXPENSES Total	376,119.14	389,942	388,942	393,167
		Fund REVENUE	Total: 870 - Drain-At-Large	412,465.28	391,000	395,887	396,000
		Fund EXPENSE	Total: 870 - Drain-At-Large	376,119.14	389,942	388,942	393,167
Fund Total: 870 - Drain-At-Large			36,346.14	1,058	6,945	2,833	